





■ LCD TV / Displays ■ LCD-equipped Portable Devices





ROHM ambient light sensor (ALS) ICs are designed to control the brightness of LED-backlighted LCD displays based on ambient light availability and brightness for optimum display visibility and energy efficiency.

The compact ROHM ALS ICs are the ideal choice for LCD-equipped portable devices as well as LCD monitors and high-definition (HDTV) backlighting control.

- Mobile Phones
- Digital Cameras
- Video Players
- PDAs
- Notebook PCs
- Car Navigation systems
- LCD TVs
- LCD Monitors /Displays



ROHM's advanced ambient light sensor ICs are offered in ultra-small WSOF5 and WSOF6 packages

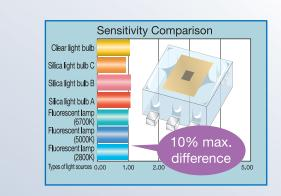
Improved Visibility with Lower Power Consumption

Adjusting the backlight intensity to compensate for variations in ambient light level can save 50% or more of the total power required to operate some portable electronic devices. This translates into dramatic improvement in operating time

between charges ("talk time") and/or the ability to extend the device's feature set.

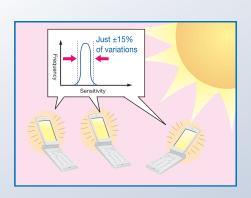
To provide superior performance, backlight brightness control must be done in a uniform way over a wide range of ambient light conditions and light sources. ROHM ALS ICs feature industry-leading performance that combines stable operation regardless of the light source (from incandescent to sunlight) with superior light sensing accuracy.

Stable operation regardless of light source



ROHM ambient light sensor ICs deliver stable output under a variety of light sources (e.g. incandescent, fluorescent, sunlight).

Superior light sensing accuracy



Unique laser trimming technology ensures high sensitivity accuracy — ±15% — more than twice as precise as conventional ICs, which can range from ±30% to ±55%.



ROHM ambient light sensor ICs are available in both analog and digital configurations. The key features of each type are highlighted in the next two pages of this selection guide.

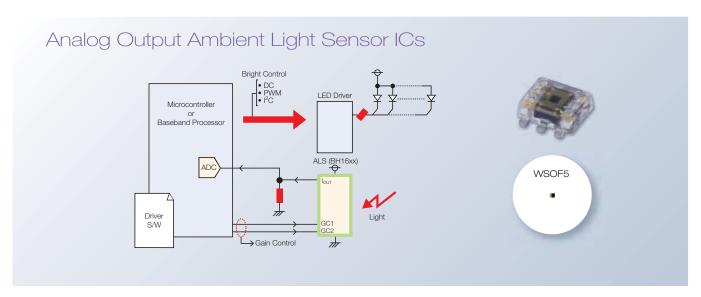
ROHM analog ALS ICs have an output current proportional to light (current sourcing) with a measurement range of 0 to 100,000+ lux. As shown below,

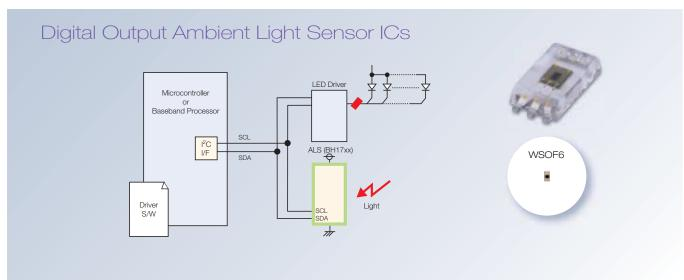
in a typical application, an external resistor converts the output current to a voltage for input to an MCU which in turn controls the LED driver. Direct connection to an LED driver is also possible (see page 6 for details).

ROHM Digital ALS ICs output a 16-bit (0 to ~65,535 lx) digital signal over a direct I²C bus interface to the MCU.

ROHM Semiconductor ambient light sensors all operate over a temperature range of -40 to 85°C to ensure stable operation under extreme conditions.

Analog and digital ALS ICs are each offered in compact, surface-mount packages. Package choices include the utra-small WSOF5 (1.6x1.6x0.55 mm) or WSOF6 (3.0x1.6x0.7 mm).



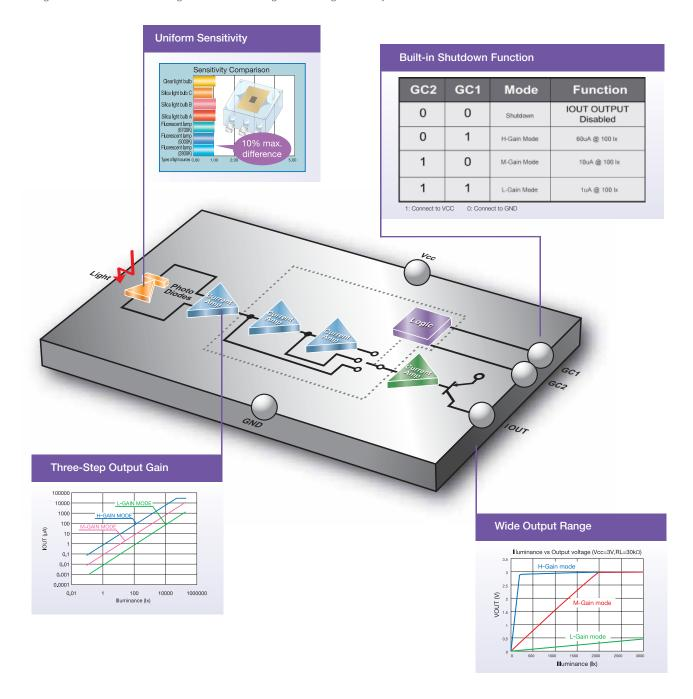




Analog Output Type

The BH16xx Series of analog ambient light sensors combine a number of innovations to provide exceptional performance over a wide range of applications. ROHM's proprietary trimming process and use of multiple photodiodes with different junction depths provides a stable output with little variation between various light sources. Three levels of gain enable the designer

to make the appropriate trade-off between backlight intensity and power consumption. A logic-enabled shutdown function is also provided to further enhance power efficiency. In addition, the current souce output supports full rail-to-rail voltage operation, further improving control sensitivity to variations in light intensity.

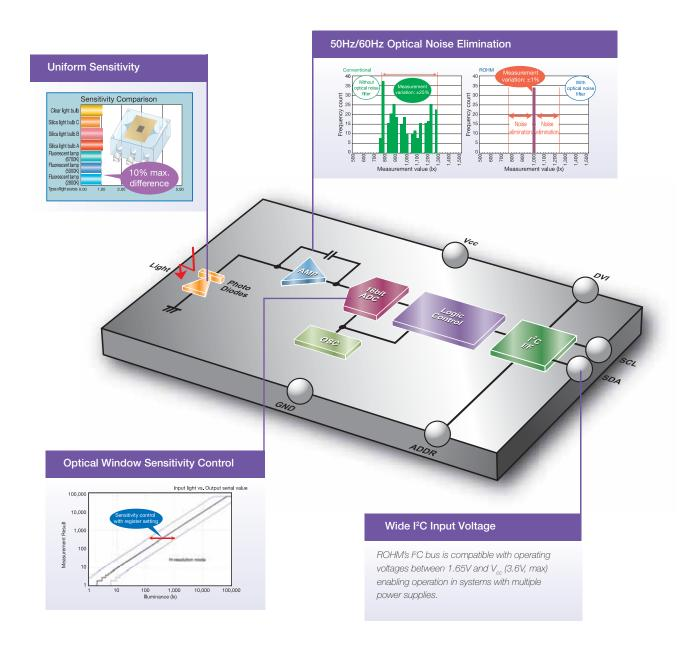




Digital (16-bit Serial) Output Type

The BH17xx series of digital ambient light sensors ICs employ the same proprietary trimming and multiple photodiodes to assure uniform light sensitivity. The device's 16-bit analog-to-digital converter produces 1 lux resolution over a range of 0 to 65,000 lx. The I²C output is designed for direct connection to the system's microcontroller or baseband processor.

Two measurement resolution levels are provided, allowing design trade-offs between sampling time and performance. For example, with high-resolution sampling, optical noise like fluorescent lamp flicker can be filtered. Low resolution reduces the sampling time for applications like GPS systems where the light level changes are dynamic.



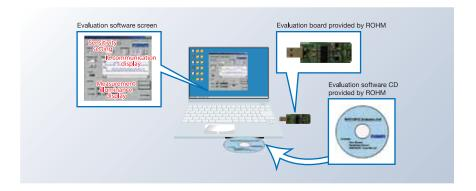
Ambient Light Sensor ICs Design Tools



Ambient Light Sensor Evaluation Kits

Evaluation kits for ROHM analog and digital ALS ICs are coming soon. Each kit consists of a USB-connected PC board and a CD-ROM with software provided to simulate and measure ambient light response.

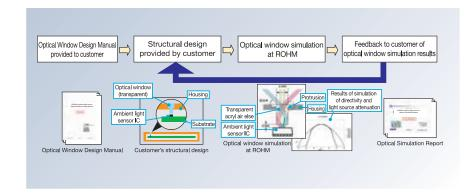
For more information, go to: www.rohmsemiconductor.com/als.html



Optical Window Design Support

Applying an ALS requires both optical and semiconductor expertise to assure mounting of the IC with a suitable optical window for light reception. ROHM's "Optical Window Design Manual" provides design guidance to facilitate the design process.

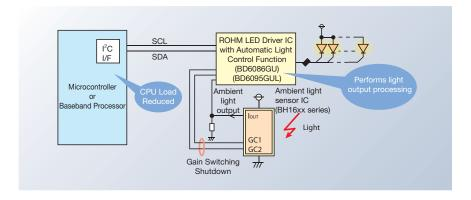
For more information, go to: www.rohmsemiconductor.com/als.html



Simplified Ambient light Control

The ROHM BD16xx Series ALS ICs are designed to interface directly to ROHM LED drivers (BD60xxGU) to automatically control white LED backlights in portable devices without any requirement for light control software. An MCU is not necessary but may still be used to provide control input to the ALS gain and shutdown functions, as shown.

For more information, go to: www.rohmsemiconductor.com/als.html



Ambient Light Sensor ICs Part Selection Guide



Analog C	Current Ou	tput 7	уре А	mbient	Light	Senso	or ICs				
Part Number	Output Type	Power Supply Voltage (V)		Sensitivity Variation (%)	Number of Output Sensitivity Switching Levels		Illuminance Measurement Rang (lx)	Operating e Temperature Rang (°C)	e Packag	Package	
BH1603FVC	Current (Source)	2.4 to 5.5		±15	3 steps		0 to 100,000	-40 to +85	WSOF6	WS0F6	
BH1620FVC	Current (Source)	2.4 to 5.5		±15	3 steps		0 to 100,000	-40 to +85	WS0F5	WS0F5	
BH1603FVC	ANALOG	CURRENT	\nearrow_3	CLEAR SURFACE		HIGH Precision	2.AV~ 5.5V	STANDBY OLD STANDBY	8	1.8V I/F	
BH1620FVC	ANALOG	CURRENT SOURCE	\nearrow_3	CLEAR SURFACE	Small PKG	HIGH Precision	2.4V~ 5.5V	STANDBY DAA	&	1.8V I/F	

Digital 16	-bit Serial	Outpu ⁻	t Type	e Ambi	ent Lig	ght Se	ensor ICs			
Part Number	Output Type	Power Supply Voltage (V)		Sensitivity Variation (%)	Variation I/O Voltage		Illuminance Measurement Range (lx)	Operating Temperature Range (°C)	Package	
BH1715FVC	I ² C I/F	2.6 to 3.6		±15	1.65 to Vcc		0 to 65,000	-40 to +85	WS0F6	
BH1721FVC	I ² C I/F	2.4 to 3.6		±15	1.65 to Vcc		0 to 65,000	-40 to +85 WS0F5		
BH1750FVI	I ² C I/F	2.4 to 3.6		±20	1.65 to Vcc		0 to 65,000	-40 to +85	WS0F6I	
BH1715FVC	DIGITAL -OUT	CLEAR	HIGH Precision	2.4V~ 3.6V	STANDBY DµA	X	&	1.8V // F	ADC 16bit	
BH1721FVC	DIGITAL -OUT	CLEAR SURFACE	HIGH Precision	2.4V~ 3.6V	STANDBY DµA	×	&	1.8V 1/F	ADC 16bit	Small PKG
BH1750FVI	DIGITAL	CLEAR SURFACE	HIGH Precision	24V~ 3.6V	STANDBY DµA	×	&	1.8V 1/F	ADC 16bit	





Analog output



Serial output



Output current source type



Transparent package type



Compact surface-mount package



Gain switching



High-accuracy detection





Supply voltage 2.4V~3.6V/5.5V







OμA standby current



Supports I²C bus I/F



Wide dynamic range



Built-in 16-bit AD converter



Spectral sensitivity close to the human eye



Wide operating temperature range: -40C to +85C



ROHM SEMICONDUCTOR

10145 Pacific Heights Blvd., Suite 1000 San Diego, CA 92121





www.rohmsemiconductor.com | 1.888.775.ROHM

NOTE: For the most current product information, contact a ROHM sales representative in your area.

ROHM assumes no responsibility for the use of any circuits described herein, conveys no license under any patent or other right, and makes no representations that the circuits are free from patent infringement. Specifications subject to change without notice for the purpose of improvement.

The products listed in this catalog are designed to be used with ordinary electronic equipment or devices (such as audio visual equipment, office-automation equipment, communications devices, electrical appliances and electronic toys). Should you intend to use these products with equipment or devices which require an extremely high level of reliability and the malfunction of which would directly endanger human life (such as medical instruments, transportation equipment, aerospace machinery, nuclear-reactor controllers, fuel controllers and other safety devices), please be sure to consult with our sales representative in advance.

© 2009 ROHM Semiconductor USA, LLC. Although every effort has been made to ensure accuracy, ROHM accepts no responsibility for errors or omissions. Specifications and product availability may be revised without notice. No part of this document represents an offer or contract. Industry part numbers, where specified, are given as an approximate comparative guide to circuit function only. Consult ROHM prior to use of components in safety, health or life-critical systems. All trademarks acknowledged.