
BMP3xy Shuttle board

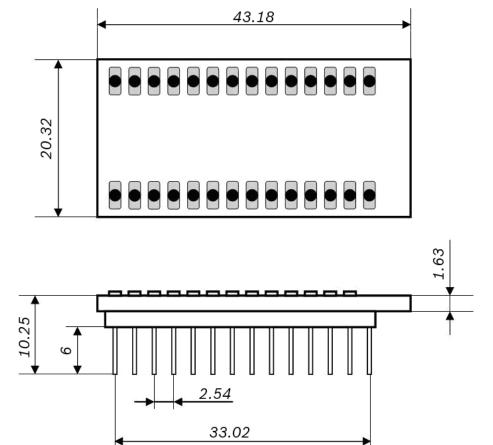
GENERAL DESCRIPTION

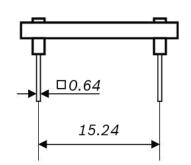
The Bosch Sensortec BMP3xy shuttle board is a PCB with a BMP3xy pressure and temperature sensor mounted on it. It allows easy access to the sensor's pins via a simple socket. As all Bosch Sensortec shuttle boards have identical footprint, they can be plugged into Bosch Sensortec's advanced development tools (e.g. Development Board). Of course, the BMP3xy shuttle board can also be used for customers' own implementation.



BOSCH

Note: Product photo may differ from real product's appearance.





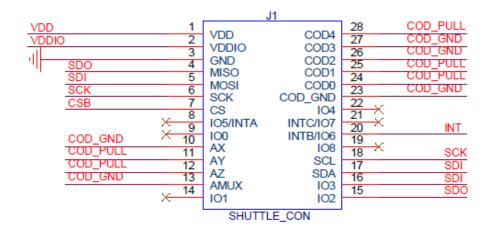
Shuttle board outline dimensions (all dimensions in mm)

U1 VDDIO VDD 10 VDD0 VDDA 2 9 8 SCK VSS3 ĮĮ. чI VSS1 VSS2 INT CSB 4 SDI INT C12 2 0.1uF 5 6 SDO CSB C11 0.1uF BMP3xy

BMP3xy Shuttle

Unless mentioned in value, all resistor and capacitor could use 0603

SID COD8 -> COD0 011010011



BMP3xy shuttle board electrical layout

DELIVERABLES

- BMP380 shuttle board
- BMP388 shuttle board
- ► BMP390 shuttle board

Headquarters Bosch Sensortec GmbH

Gerhard-Kindler-Strasse 9

72770 Reutlingen · Germany Telephone +49 7121 3535 900 Fax +49 7121 3535 909

www.bosch-sensortec.com

Data & Specification are preliminary and subject to change without notice || Bosch Sensortec GmbH reserves all rights in the event of industrial property rights. We reserve all rights of disposal such as copying and passing on to third parties. BOSCH and the symbols are registered trademarks of Robert Bosch GmbH, Germany.