

MERUS™ class D audio solutions

Cooler, smaller and lighter amplifiers for great sounding audio products



MERUS™ class D audio amplifier solutions

Infineon enables customers to create better sounding products, for the benefit of all who love audio.

MERUS™

Contents

MERUS™ audio solutions	4
MERUS™ applications and use cases	5
Low power (<40 V)	
MERUS™ integrated multilevel audio amplifier ICs	10
High power (100–600 V)	
MERUS™ integrated audio amplifier	
multi-chip modules (MCMs)	12
MERUS™ audio amplifier driver ICs with	
Power MOSFETs	15
• CoolGaN™ 400 V e-mode HEMT	16
MERUS™ evaluation environment	18
Integrated multilevel audio amplifier IC	
evaluation boards	18
Integrated audio amplifier multi-chip	
module (MCM) evaluation boards	19
Discrete audio amplifier driver IC	
and MOSFET evaluation boards	20
Discrete audio amplifier driver IC and	
CoolGaN™ 400 V evaluation board	2
Power supply for audio evaluation boards	2

Infineon's solutions for audio applications

No compromise on quality – products for exceptional audio performance

Hear it, feel it, experience it - it's all about clear sound. MERUS™ products are developed to enable exactly that, relying on a set of three basic principles that audio components:

- > must produce sound in the speakers, not heat to its surroundings
- > must be heard, not seen; smaller and lighter is better while bulky and heavy is history
- > must be robust and flexible, not delicate and demanding

By combining our core principles, competencies, and leadership in groundbreaking power semiconductors with revolutionary audio technologies, such as MERUS™ multilevel class D audio amplifier ICs, we provide solutions that are smaller, lighter, more robust and flexible, running with less heat dissipation.

With patented architectures, proprietary algorithms, advanced manufacturing technologies, as well as elaborate verification and testing, we offer our expertize and partnership to manufacturers aiming to deliver progressive audio products for an unprecedented sound experience.

Design with Infineon's solutions to benefit from:



Exceptional audio performance



Maximized power efficiency



Maximized output power



Desig freedo



Fast time to market

MERUS™ portfolio of advanced audio amplifier solutions ensures outstanding performance, maximum flexibility, and highest reliability.

Performance

Infineon's MERUS[™] amplifier solutions are designed to maximize power efficiency and dynamic range while providing best-in-class audio performance in product form factors that make them an optimal fit for any audio application, in both low (< 40 V) and high voltage (100-600 V) ranges. Having this at hand, our customers are enabled to manufacture heatsink-free and filterless high performance audio products with fewer components, lower total system costs, and longer battery playback time. By utilizing patented IC architectures, proprietary algorithms and sophisticated manufacturing processes, our MERUS[™] amplifier ICs provide unsurpassed peak-to-idle-power ratios, best-in-class audio performance and size-optimized solutions.

Flexibility

MERUS™ portfolio addresses a broad range of premium class D audio applications. It includes fully integrated monolithic audio amplifier ICs, multi-chip audio amplifier modules (MCMs) as well as discrete audio amplifier driver IC and power MOSFET solutions, scalable in the output power range from 20 watts to several kilowatts to meet the most stringent and demanding application needs.

Reliability

Thanks to enhanced design and production standards, customers can rely on the robustness of Infineon's MERUS™ amplifiers for complete system stability and reliability over their entire product lifetime. Standardized design processes used by our world-class high-voltage/mixed-signal IC design and verification teams along with extremely high manufacturing and product testing standards result in exceptional product durability and benchmark quality.*

^{*}The MERUS™ MA12070 4-26 V ultraefficient audio amplifier was the first amplifier to receive the "WiSA endorsed" certification in the market (December, 2018)



Audio applications and use cases

Audio amplifier solutions for advanced audio products

MERUS™ audio amplifiers address a wide range of applications in the field of portable/battery powered, home and professional audio applications.

Application overview

Portable/battery powered audio applications

- > Battery powered speakers
- On-the-go Bluetooth speakers
- > Docking speakers
- > Boom boxes
- > Wearable speakers

Home audio applications

- > Multiroom systems
- > Home hubs
- > TVs
- > Sound bars
- > Home theater systems
- > Smart speakers

Professional audio applications

- > Power-over-ethernet (PoE) audio systems
- > Touring amplifiers
- > Active speakers
- > Public announcement 70-100 V systems
- > Music instrument amplifiers

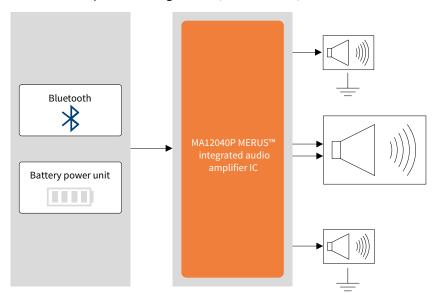
Let's innovate! Unleash your creativity and together we can work on your customized design. Visit www.infineon.com/merus for more product-related information or www.infineon.com/audio for application-specific details and get in touch!

www.infineon.com/merus www.infineon.com/audio

MERUS™ audio amplifiers in portable/battery powered audio

When designing portable/battery powered audio devices, it is essential to maximize battery playback time, and at the same time, maintain an excellent audio performance. Infineon's MERUS™ audio amplifier ICs provide up to twice as long battery playback time in combination with the best-in-class audio performance and unsurpassed sound quality.

Solution example: 2.1 configuration (2xSE + 1xBTL)



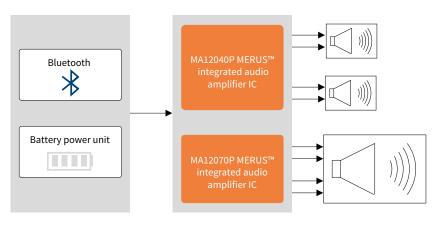
Solution specification

Number of audio channels: 2 single-endedd (SE) and 1 bridge-tied load (BTL) channels

Peak power output: 2x10 W and 40 W @ 4 Ω , 10% THD

Featured audio IC: MA12040P including volume control and limiter

Solution example: 2.1 configuration (2xBTL + 1xPBTL)



Solution specification

Number of audio channels: 2 bridge-tied load (BTL) and 1 parallel BTL channels

Peak power output: 2x40 W @ 4 Ω , 10% THD and 160 W @ 2 Ω , 10% THD

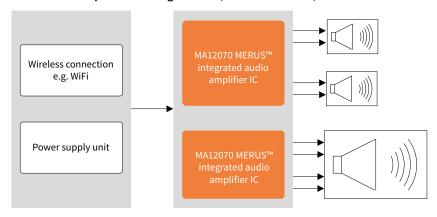
Featured audio ICs: MA12040P and MA12070P including volume control and limiter

www.infineon.com/merus www.infineon.com/audio

MERUS™ audio amplifiers in home audio

Modern home audio products come in many shapes, sizes and configurations but one thing they all have in common is the requirement for remarkable sound paired with outstanding industrial and acoustic design. In addition to producing exceptional sound quality, MERUS™ amplifiers eliminate the need for bulky and expensive LC output filters and heatsinks. As such, they pave the way for innovative and unforgettably sounding home audio products in form factors and shapes that were previously unthinkable.

Solution example: 2.1 configuration (2xBTL + 1xPBTL)



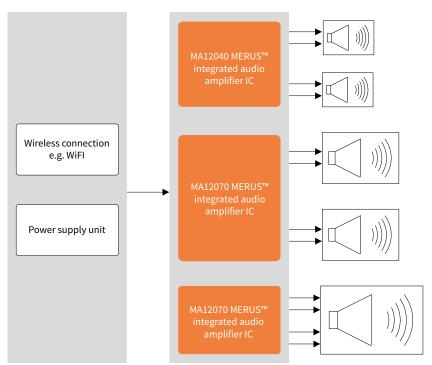
Solution specification

Number of audio channels: 2 bridge-tied load (BTL) and 1 parallel BTL channels

Peak power output: 2x80 W @ 4 Ω , 10% THD and 160 W @ 2 Ω , 10% THD

Featured audio ICs: 2x MA12070

Solution example: 4.1 configuration (4xBTL + 1xPBTL)



Solution specification

Number of audio channels: 4 bridge-tied load (BTL) and 1 parallel BTL channels

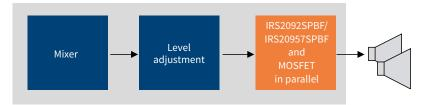
Peak power output: 2x80 W @ 4 Ω , 10% THD and 160 W @ 2 Ω , 10% THD

Featured audio ICs: MA12040 and 2x MA12070

MERUS™ audio amplifiers in professional audio

Professional audio equipment is all about maximizing output power and power density. Big, heavy, and not very much energy-efficient professional audio electronics is now history. Infineon's MERUS™ discrete audio amplifier ICs combined with a set of power MOSFETs and GaN HEMTs make it possible to develop both amplifiers and power supply units with great audio performance and high efficiency in a very compact space with smaller parts and reduced BOM count. With these combinations, Infineon is offering to its customers advantageous scalability of output power levels to achieve the sound quality of professional standard - relentlessly perfect.

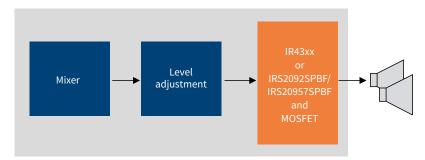
Solution example: touring amplifiers (one channel)



Solution specification

Number of audio channels: 2 half-bridge channels Peak power output: 3000 W @ 4 Ω , 1% THD Featured audio ICs: IRS2092SPBF, IRS20957SPBF

Solution example: active speakers



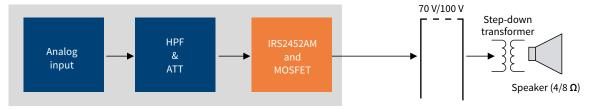
Solution specification

Number of audio channels: 2 half-bridge channels

Peak power output: $500 \text{ W} @ 4 \Omega$, 1% THD

Featured audio ICs: IRS2092SPBF, IRS20957SPBF

Solution example: public announcement 70-100 V system



Solution specification

Number of channels: 2 half bridge channels

Peak power output: 500 W, 70 $V_{rms}/100 V_{rms}$, 1% THD

Featured audio ICs: IRS2452AM

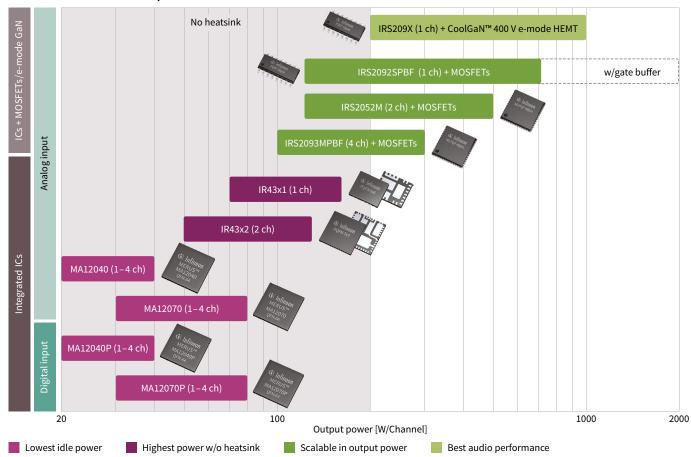
www.infineon.com/merus www.infineon.com/audio

Audio amplifier solutions

Unsurpassed power efficiency and flexibility

Class D audio amplifiers have practically eliminated class A and class B amplifiers for their substantially improved energy efficiency and small form factors, even for high power amplification. In addition, since class D audio amplifiers can reach 0 percent distortion and 100 percent energy efficiency (i.e. an ideal power switch), the class D stage is ideal for providing excellent sound quality with practically negligible thermal design limitations.

MERUS™ class D audio amplifier solutions



Competitive advantage

Infineon's portfolio stretches from fully integrated single-chip audio solutions to discrete audio solutions with highly scalable audio amplifier driver IC and power MOSFET combinations. With MERUS™ as one brand for all class D audio applications, we offer compelling class D audio solutions that are ideally suited for a broad range of class D audio applications with output power levels ranging from 20 W up to over 2000 W per channel. Choose from:

Integrated audio solutions

- › MERUS™ integrated multilevel audio amplifier ICs
- > MERUS™ integrated audio amplifier multi-chip modules (MCMs)

Discrete audio solutions

MERUS™ discrete audio amplifier driver ICs with

- > Power MOSFETs
- > CoolGaN[™] 400 V e-mode HEMT

We help you reduce complexity. The scalability in output power level of MERUS™ products, amongst other features, helps you meet the most stringent and demanding application needs.

MERUS™ evaluation environment

- Integrated multilevel audio amplifier
 IC evaluation boards
- Integrated audio amplifier multi-chip module (MCM) evaluation boards
- Discrete audio amplifier driver IC and MOSFET evaluation boards
- › Discrete audio amplifier driver IC and CoolGaN™ 400 V evaluation board
- > Power supply for audio evaluation boards

Low power audio solutions (<40 V)

Multilevel switching for ultrahigh power efficiency and filterless amplification

MERUS™ low power class D amplifier solutions are tailored for audio applications with voltage classes below 40 V. These monolithic ICs enable optimization of audio systems.

MERUS™ integrated multilevel audio amplifier ICs

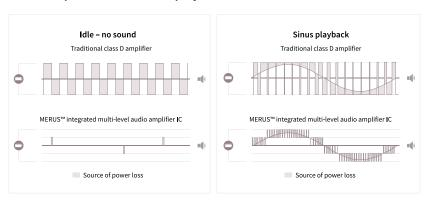
With its revolutionary MERUS™ integrated multilevel class D audio amplifier ICs, Infineon is leading in efficiency and power density. Compared to traditional class D amplifier ICs, which produce only two voltage output levels, multilevel amplifier ICs use additional on-chip MOSFETs and capacitors to produce outputs with a higher signal granularity i.e. higher switching frequencies and/or multiple output signal levels - typically up to five voltage levels.

Multilevel switching - technology breakthrough with MERUS™ integrated multilevel audio amplifier ICs Infineon is the first company to apply the multilevel switching technology to class D audio amplifier products, what positively affects the most important amplifier evaluation parameters: power consumption, solution size, audio performance, electromagnetic interference, and BOM cost. In addition to these, MERUS™ integrated multilevel audio amplifier ICs bring other advantages - such as potential LC filter removal, low THD+N, and cooler operation.

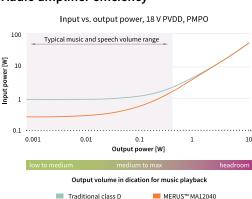
Power consumption advantage

Even in idle and near-idle mode, traditional class D amplifiers continue to have a lot of internal switching activity, which increases power consumption. MERUS™ integrated multilevel audio amplifier ICs use scalable signal "granularity" to keep the power loss extremely low. Due to the proprietary circuits architecture, there is virtually no switching loss measurable in idle mode - one of the parameters where MERUS™ integrated multilevel audio amplifier ICs excel.

Source of power loss: idle vs. playback mode



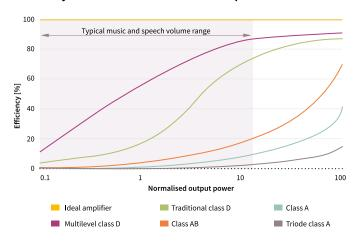
Audio amplifier efficiency



Traditional class D amplifiers are only efficient at highest music volume levels, with high THD, which renders this quality less useful in practice. In realistic audio playback situations, they consume significantly more input power (~1 W on average) than the first generation of MERUS™ integrated multilevel audio amplifier ICs (~0.25 W).

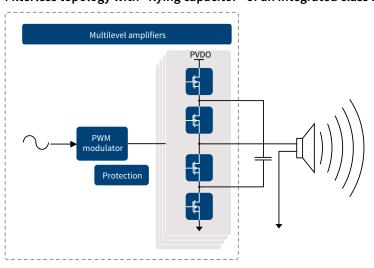
www.infineon.com/merus www.infineon.com/audio

Efficiency where it matters for audio reproduction



For MERUS™ integrated multilevel audio amplifier ICs, amplifier efficiency at average output power is key. As the graph on the left shows, MERUS™ multilevel amplifier is much more effective than the traditional class D amplifier, which translates into less power consumption in AC input and in battery powered audio applications.

Filterless topology with "flying capacitor" of an integrated class D IC



MERUS™ integrated multilevel audio amplifier IC product portfolio

		MA12040	MA12040P	MA12070	MA12070P
	Number of audio channels	2xBTL	2xBTL	2xBTL	2xBTL
	Max. peak power @ 4 ohm 10% THD	2x40 W	2x40 W	2x80 W	2x80 W
	Supply voltage	4-18 V	4-18 V	4-26 V	4-26 V
	3-level and 5-level modulation	✓	✓	✓	✓
	Max. PWM frequency				726 kHz
	Audio input	Analog	Digital	Analog	Digital
Specifications	HiRes audio compliant		✓		✓
	Volume and dynamic range control		✓		✓
	Idle power dissipation Max. output and all channels switching	<100 mW	<110 mW	<160 mW	<160 mW
	Audio performance (PMP2)	>107dB DNR 55 µV output noise 0.003% THD+N	>98dB DNR 135 µV output noise 0.006% THD+N	>110dB SNR 45 µV output integrated 0.004% THD+N	101dB SNR 140 µV output noise 0.007% THD+N
	Comprehensive protection scheme*	✓	✓	✓	✓
	Configurable for SE or PBTL operation	✓	✓	✓	✓
Features	I2C communication	✓	✓	✓	✓
	Filterless implementation	✓	✓	✓	✓
	Package type	64-pin QFN package with exposed thermal pad	64-pin QFN package with exposed thermal pad	64-pin QFN package with exposed thermal pad	64-pin QFN package with exposed thermal pad
	Evaluation boards	EVAL_AUDIO_MA12040	EVAL_AUDIO_MA12040P	EVAL_AUDIO_MA12070	EVAL_AUDIO_MA12070P

^{*}All ICs carry a full protection scheme comprising undervoltage lockout, overtemperature warning/error, short circuit/overload protection, power stage pin-to-pin short circuit, error reporting through serial interface (I2C), and DC protection

High power audio solutions (100-600 V)

Integrated and discrete components for scalable output power and superb audio performance

MERUS™ high power solutions address audio applications in the voltage range from 100 V to 600 V. The offering covers both integrated audio solutions, with MERUS™ integrated multi-chip modules (MCMs), and discrete solutions, with discrete audio amplifier driver ICs, power MOSFETs and e-mode HEMTs.

MERUS™ integrated audio amplifier multi-chip modules (MCMs)

Multi-chip modules integrate PWM controller and power MOSFETs in a single package to offer a highly efficient, compact solution that reduces component count, shrinks PCB size up to 70 percent, and simplifies class D amplifier design.

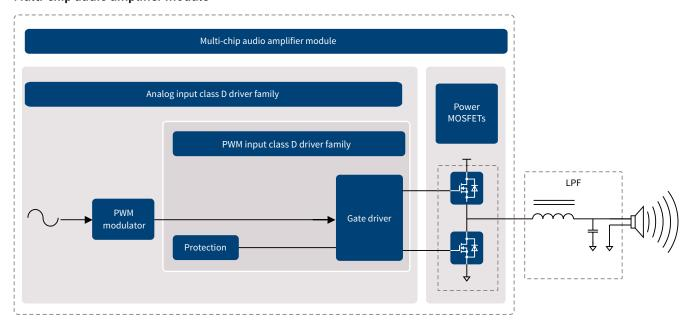
Key advantages

- Single package with integrated PWM controller and audio-performance-optimized power MOSFET
- Overcurrent protection
- > Thermal shutdown
- > Floating differential input
- Clip detection
- > Best-in-class power efficiency and audio performance
- > Lower component count, leading to design simplification
- > Compatible with single supply or split rail configuration
- > Click noise reduction

Key benefits

- > Extended battery playback time
- Unrivalled audio performance
- Smaller solution size (BOM reduction, system level cost savings)
- > Eliminated need for heatsink
- > High noise immunity
- > Reliable operation
- > Thermal efficiency

Multi-chip audio amplifier module



www.infineon.com/merus



MERUS™ integrated audio amplifier multi-chip modules (MCMs)

		IR4301M	IR4321M	IR4311M	IR4302M	IR4322M	IR4312M
	Number of audio channels	1	1	1	2	2	2
	Max. power per channel	160 W	90 W	45 W	130 W	100 W	40 W
Specifications	Supply voltage	~ ± 31 V or 62 V	~ ± 25 V or 50 V	~ ± 15 V or 30 V	~ ± 31 V or 62 V	~ ± 25 V or 50 V	~ ± 16 V or 32 V
	Max. PWM frequency	500 kHz	500 kHz	500 kHz	500 kHz	500 kHz	500 kHz
	Differential audio input	✓	✓	✓	✓	✓	✓
	Over-current protection	✓	✓	✓	✓	✓	✓
	Integrated power MOSFET	✓	✓	✓	✓	✓	✓
	Voltage	80 V	60 V	40 V	80 V	60 V	40 V
	PWM controller	✓	✓	✓	✓	✓	✓
Features	Thermal shutdown	✓	✓	✓	✓	✓	✓
	Click noise reduction	✓	✓	✓	✓	✓	✓
	Clip detection				✓	✓	✓
	Package type	5 x 6 mm QFN	5 x 6 mm QFN	5 x 6 mm QFN	7 x 7 mm QFN	7 x 7 mm QFN	7 x 7 mm QFN
	Evaluation boards	IRAUDAMP12 IRAUDAMP19	IRAUDAMP21	IRAUDAMP15	IRAUDAMP16 IRAUDAMP17	IRAUDAMP22	IRAUDAMP18

MERUS™ discrete audio amplifier driver ICs

Infineon's MERUS™ discrete audio amplifier driver IC portfolio and accompanying assortment of power MOSFETs and GaN HEMTs, optimized for class D audio applications, enable audio system manufacturers to more efficiently design products with superior audio performance and higher reliability in smaller footprint.

Benefits

- > Unified design platform
- > Scalable output power up to over 2 kW per channel
- Simple yet effective exchange of external MOSFET triggers alteration in output power level
- > Best-in-class power efficiency

Key values

- > Superior audio performance
- Increased reliability
- > Unique audio experience

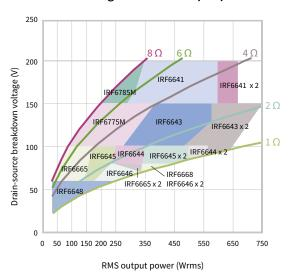
MERUS™ discrete audio amplifier driver IC product portfolio

		IRS20965S	IRS20957SPBF	IRS2092SPBF	IRS2052M	IRS2093MPBF	IRS2452AM
	Number of audio channels	1	1	1	2	4	2
	Max power per channel	500 W	500 W	500 W	300 W	300 W	500 W
Specifications	Supply voltage	± 100 V	± 100 V	± 100 V	± 100 V	± 100 V	± 200 V
	Gate sink/source current	2.0/2.0 A	1.2/1.0 A	1.2/1.0 A	0.6/0.5 A	0.6/0.5 A	0.6/0.5 A
	Overcurrent protection	✓	✓	✓	✓	✓	✓
	Overcurrent flag	✓					
	PWM input	✓	✓				
	Floating input	✓	✓	✓	✓	✓	✓
	Deadtime		✓	✓	✓	✓	✓
	Protection control logic	✓	✓	✓	✓	✓	✓
Features	PWM controller			✓	✓	✓	✓
	Clip detection				✓		
	Click noise reduction			√	✓	✓	✓
	Temperature sensor input				✓		✓
	Thermal shutdown				✓		
	Clock input				✓		✓
	Package type	16-pin SOIC narrow	16-pin SOIC narrow	16-pin SOIC narrow	MLPQ48	MLPQ48	MLPQ32
	Evaluation boards		IRAUDAMP4A IRAUDAMP6	IRAUDAMP5 IRAUDAMP7S IRAUDAMP7D IRAUDAMP9	IRAUDAMP10	IRAUDAMP8	EVAL_ IRAUDAMP23

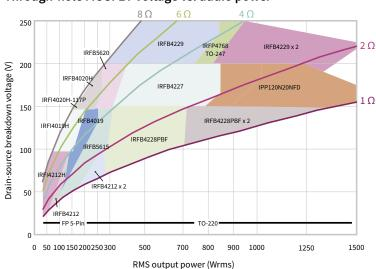
Recommended power MOSFETs

For class D audio amplifier applications, Infineon is offering power MOSFETs optimized to contribute to high efficiency and improved audio performance. The same audio amplifier driver IC can be used with a variety of MOSFETs making it scalable to various output power levels. Replacing the external MOSFET with a matching one is enough to trigger an alteration in the chipset output power level. The extensive range of MOSFETs (Through-hole, DirectFETTM) addresses key parameters, such as on-state resistance ($R_{DS(on)}$), gate charge (QG), and reverse recovery charge (Q_{rr}), with the purpose of maximizing efficiency, THD, and EMI.

DirectFET™ voltage vs. audio output power



Through-hole MOSFET voltage vs. audio power



Recommended MOSFET (through-hole) product portfolio

Output power	Recommended driver IC	Speaker resistance				
		2 Ω	4 Ω	8 Ω		
150 W	IRS2093MPBF	IRFB4019	IRFB4019	IRFI4020H-117P		
200 W	IRS2052M	IRFB5615	IRFB4019	IRFI4020H-117P		
300 W	IRS2092SPBF	IRFB4228PBF	IRFB4227	IRFB4229		
500 W	IRS20957SPBF	IRFB4228PBF	IRFB4227	IRFB4229		
750 W		IRFB4227	IRFB4229			
1000 W		IRFP4668	IRFB4229 x 2			

IRS2093MPBF works up to 150 W and IRS2052M works up to 300 W. IRS2092SPBF and IRS20957SPBF work with all power levels listed above.

Recommended MOSFET (DirectFET™) product portfolio

Output power	Recommended driver IC	Speaker resistance			
		2 Ω	4 Ω	8 Ω	
150 W	IRS2093MPBF	IRF6645	IRF6665	IRF6775M	
200 W	IRS2052M	IRF6646	IRF6775M	IRF6775	
300 W	IRS2092SPBF	IRF6644	IRF6775M	IRF6785	
500 W	IRS20957SPBF	IRF6643	IRF6641		

IRS2093MPBF works up to 150 W and IRS2052M works up to 300 W. IRS2092SPBF and IRS20957SPBF work with all power levels listed above.

www.infineon.com/merus

CoolGaN[™] 400 V e-mode HEMT for audio solutions

Gallium nitride (GaN) is a material driving the next generation of power semiconductor products such as high electron mobility transistors (HEMTs). GaN has a much higher critical electrical field density allowing very low on-resistance. Very high electron mobility enables small die size, therefore, small input and output capacitances in the device, which makes GaN HEMTs great for high speed switching.

The CoolGaN[™] 400 V enhancement-mode (e-mode) HEMT offering is built around class D audio requirements in a high performing SMD package to fully exploit the benefits of GaN. Class D audio amplifiers offer 0 percent distortion and 100 percent efficiency. The decrease of the actual number depends on how close the PWM is to an ideal waveform shape and how great power loss is in the device. The zero reverse recovery charge in the body diode and very small linear input and output capacitances from Infineon's CoolGaN[™] technology allow switching waveforms to be close to an ideal switch device.

CoolGaN™ 400 V e-mode HEMT benefits in class D amplifiers

- > Efficient best FOM of 400 V power devices
- > Very low noise zero reverse recovery charge enables quiet hard switching
- > Small and linear C_{oss} narrows deadtime window for better THD
- > Easy-to-use compatible with class D audio control ICs

Recommended CoolGaN™ 400 V e-mode HEMT product offering

	CoolGaN™ 400 V e-mode HEMT	Recommended discrete audio amplifier driver IC
Package	HSOF-8-3 (TO-leadless)	
P _{max.}	Up to 200 W	IRS20957SPBF
R _{DS(on) max} .	70 mΩ	IK3209373FDF
OPN	IGT40R070D1 E8220	



Recommended audio evaluation boards

Enabling fast time to market and device performance evaluation

MERUS™ portfolio of advanced class D audio amplifiers is accompanied with a variety of evaluation boards, for both integrated and discrete solutions, at both low and high power levels. These boards allow designers to evaluate the performance of the amplifier ICs within their system. Via our evaluation environment, products are developed faster, resulting in shorter time to market.

MERUS™ integrated multilevel audio amplifier IC evaluation boards



EVAL_AUDIO_MA12040 Number of audio channels:

2 channels BTL or 1 channel PBTL or 2 channels SE + 1 BTL or 4 channels SE

Output power per channel (2xBTL, Peak, 10% THD, 4 Ω): 2x 40 W

Featured module IC: MA12040

Input: Analog
OPN:

EVAL_AUDIO_MA12040



EVAL_AUDIO_MA12040P Number of audio channels:

2 channels BTL or 1 channel PBTL or 2 channels SE + 1 BTL or 4 channels SE

Output power per channel (2xBTL, Peak, 10% THD,

4 Ω): 2x 40 W

Featured module IC:

MA12040P Input: Digital OPN:

EVAL_AUDIO_MA12040P



EVAL_AUDIO_MA12070 Number of audio channels:

2 channels BTL or 1 channel PBTL or 2 channels SE + 1 BTL or 4 channels SE

Output power per channel (2xBTL, Peak, 10% THD, 4 Ω): 2x 80 W
Featured module IC:

MA12070
Input: Analog
OPN:

EVAL_AUDIO_MA12070



EVAL_AUDIO_MA12070P Number of audio channels:

2 channels BTL or 1 channel PBTL or 2 channels SE + 1 BTL or

4 channels SE

Output power per channel (2xBTL, Peak, 10% THD,

4 Ω): 2x 80 W Featured module IC:

MA12070P Input: Digital

OPN:

EVAL_AUDIO_MA12070P

MERUS™ integrated audio amplifier multi-chip module (MCM) evaluation boards



IRAUDAMP12 Number of audio channels: 2 Output power per channel [RMS]: 130 W Featured class D IC: IR4301M Input: Analog

OPN: IRAUDAMP12



IRAUDAMP15
Number of audio
channels: 2
Output power per
channel [RMS]: 35 W
Featured class D IC:
IR4311M
Input: Analog
OPN: IRAUDAMP15



IRAUDAMP16 Number of audio channels: 2 Output power per channel [RMS]: 70 W Featured class D IC: IR4302M Input: Analog OPN: IRAUDAMP16



Number of audio channels: 2 Output power per channel [RMS]: 100 W Featured class D IC: IR4302M Input: Analog

OPN: IRAUDAMP17

IRAUDAMP17



IRAUDAMP18 Number of audio channels: 2 Output power per channel [RMS]: 35 W Featured class D IC: IR4312M Input: Analog

OPN: IRAUDAMP18



IRAUDAMP19
Number of audio
channels: 2
Output power per
channel [RMS]: 100 W
Featured class D IC:
IR4301M
Input: Analog
OPN: IRAUDAMP19



IRAUDAMP21
Number of audio
channels: 2
Output power per
channel [RMS]: 135 W
Featured class D IC:
IR4321M
Input: Analog
OPN: IRAUDAMP21



Number of audio channels: 2 Output power per channel [RMS]: 100 W Featured class D IC: IR4322M Input: Analog OPN: IRAUDAMP22

IRAUDAMP22

Discrete MERUS™ audio amplifier driver IC and MOSFET evaluation boards



IRAUDAMP4A
Number of audio
channels: 2
Output power per
channel [RMS]: 120 W
Featured driver IC:
IRS20957SPBF
Featured MOSFET:
IRF6645TRPbF
OPN: IRAUDAMP4A



IRAUDAMP5
Number of audio
channels: 2
Output power per
channel [RMS]: 120 W
Featured driver IC:
IRS2092SPBF
Featured MOSFET:
IRF6645TRPbF
OPN: IRAUDAMP5



IRAUDAMP6
Number of audio
channels: 2
Output power per
channel [RMS]: 250 W
Featured driver IC:
IRS20957SPBF
Featured MOSFET:
IRF6785MTRPbF
OPN: IRAUDAMP6



IRAUDAMP7S
Number of audio
channels: 2
Output power per
channel [RMS]: 500 W
Featured driver IC:
IRS2452AM
Featured MOSFET:
IRFI4019H-117P
OPN: IRAUDAMP7S



IRAUDAMP8
Number of audio
channels: 4
Output power per
channel [RMS]: 120 W
Featured driver IC:
IRS2093MPBF
Featured MOSFET:
IRF6665TRPbF
OPN: IRAUDAMP8



IRAUDAMP9
Number of audio
channels: 1
Output power per
channel [RMS]: 1700 W
Featured driver IC:
IRS2092SPBF
Featured MOSFET:
IRFB4227PbF
OPN: IRAUDAMP9



IRAUDAMP10
Number of audio
channels: 2
Output power per
channel [RMS]: 370 W
Featured driver IC:
IRS2052MTRPBF
Featured MOSFET:
IRF6775MTRPbF
OPN: IRAUDAMP10



IRAUDAMP23 Number of audio channels: 2 Output power per channel [RMS]: 500 W Featured driver IC: IRS2452AM Featured MOSFET: IPP60R180C7 OPN: IRAUDAMP23

Discrete audio amplifier driver IC and CoolGaN™ 400 V evaluation board



EVAL_AUDAMP24 Number of audio

channels: 2

Output power per channel [RMS]: 200 W Featured driver IC: IRS20957SPBF Featured HEMT: IGT40R070D1 E8220

OPN: EVAL_AUDAMP24

Power supply units for audio evaluation boards



IRAUDPS1

Input voltage: 12 V_{DC}
Output voltage: ± 35 V
Output power per channel

[RMS]: 100 W Featured driver IC:

IR2085S **Description:**

250-1000 W scalable

audio power supply **OPN:** IRAUDPS1



IRAUDPS3

Input voltage: 110/220 V_{AC} Output voltage: ± 30 V Output power per channel

[RMS]: 200 W Featured driver IC:

IRS27952 **Description:**

Power supply for class D

audio amplifier **OPN:** IRAUDPS3

www.infineon.com/merus www.infineon.com/gan

Notes		

A world leader in semiconductor solutions





Part of your life. Part of tomorrow.

Where to buy

Infineon distribution partners and sales offices: www.infineon.com/WhereToBuy

Service hotline

Infineon offers its toll-free 0800/4001 service hotline as one central number, available 24/7 in English, Mandarin and German.

- > Germany 0800 951 951 951 (German/English)
- > China, mainland 4001 200 951 (Mandarin/English)
- > India 000 800 4402 951 (English)
- > USA 1-866 951 9519 (English/German)
- > Other countries 00* 800 951 951 951 (English/German)
- > Direct access+49 89 234-0 (interconnection fee, German/English)

^{*} Please note: Some countries may require you to dial a code other than "00" to access this international number. Please visit www.infineon.com/service for your country!



Mobile product catalog

Mobile app for iOS and Android.

www.infineon.com

Published by Infineon Technologies Austria AG 9500 Villach, Austria

© 2019 Infineon Technologies AG. All rights reserved.

Please note

THIS DOCUMENT IS FOR INFORMATION PURPOSES ONLY AND ANY INFORMATION GIVEN HEREIN SHALL IN NO EVENT BE REGARDED AS A WARRANTY, GUARANTEE OR DESCRIPTION OF ANY FUNCTIONALITY, CONDITIONS AND/OR QUALITY OF OUR PRODUCTS OR ANY SUITABILITY FOR A PARTICULAR PURPOSE. WITH REGARD TO THE TECHNICAL SPECIFICATIONS OF OUR PRODUCTS, WE KINDLY ASK YOU TO REFER TO THE RELEVANT PRODUCT DATA SHEETS PROVIDED BY US. OUR CUSTOMERS AND THEIR TECHNICAL DEPARTMENTS ARE REQUIRED TO EVALUATE THE SUITABILITY OF OUR PRODUCTS FOR THE INTENDED APPLICATION.

WE RESERVE THE RIGHT TO CHANGE THIS DOCUMENT AND/OR THE INFORMATION GIVEN HEREIN AT ANY TIME.

Additional information

For further information on technologies, our products, the application of our products, delivery terms and conditions and/or prices, please contact your nearest Infineon Technologies office (www.infineon.com).

Warnings

Due to technical requirements, our products may contain dangerous substances. For information on the types in question, please contact your nearest Infineon Technologies office.

Except as otherwise explicitly approved by us in a written document signed by authorized representatives of Infineon Technologies, our products may not be used in any life-endangering applications, including but not limited to medical, nuclear, military, life-critical or any other applications where a failure of the product or any consequences of the use thereof can result in personal injury.

Order number: B116-I0755-V2-7600-EU-EC-P