

## **Nextreme™ Performance Chiller NRC1200-A1-10-ST1** MFG Part Number: 385910-015

#### **Nextreme™ Performance Chiller**

The Nextreme NRC1200 Recirculating Chiller features premium components and environmentally friendly refrigerants in a user-friendly design. It is designed to cool well below ambient and dissipate heat away from thermally sensitive equipment. Featuring variable speed motors for the compressor and condensing fan, the Nextreme NRC1200 offers a high coefficient of performance and low-noise operation. The Nextreme NRC1200 comes with several standard features and additional options allow for application-specific configurations. Power cord is **not** supplied with the unit and  $\boldsymbol{must}$  be ordered separately.

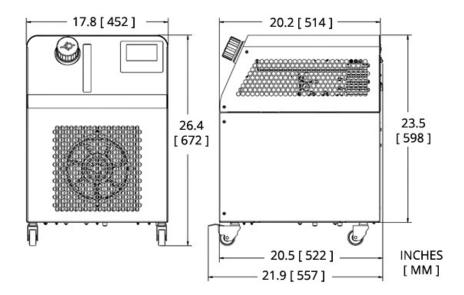


#### **Features**

- Reliable Performance
- Environmentally Friendly
- User-Friendly
- Application Specific Configurations

#### **Applications**

- Industrial Lasers
- Additive Manufacturing
- **Electron Microscopes**
- Semiconductor Fabrication
- Laboratory Testing



### **Cooling Power Operating Points**

100% Water (20°C Ambient Air) Cooling Power (Qc) = 1,400 Watts Fluid Setpoint = 20 °C Fluid  $\Delta T$  @ 15.0 L/min = 1.4 °C

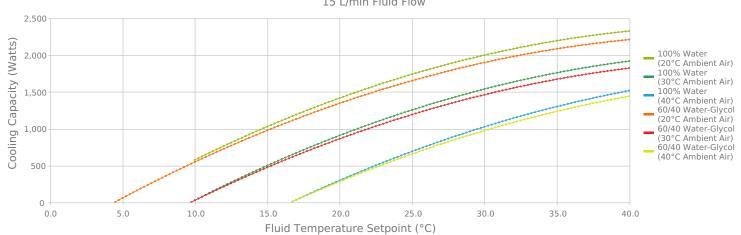
**60/40 Water-Glycol (20°C Ambient Air)**Cooling Power (Qc) = 1,350 Watts
Fluid Setpoint = 20 °C Fluid  $\Delta T$  @ 15.0 L/min = 1.4 °C

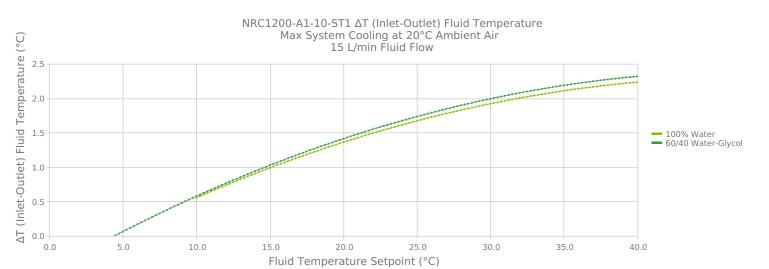
100% Water (30°C Ambient Air) Cooling Power (Qc) = 900 Watts Fluid Setpoint = 20 °C Fluid  $\Delta T$  @ 15.0 L/min = 0.9 °C

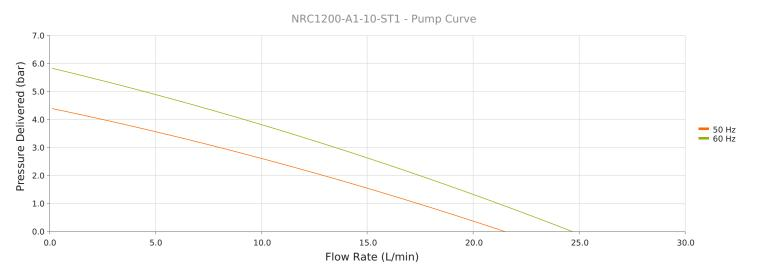
**60/40 Water-Glycol (30°C Ambient Air)**Cooling Power (Qc) = 850 Watts
Fluid Setpoint = 20 °C Fluid  $\Delta T$  @ 15.0 L/min = 0.9 °C













## **Technical Specifications**

## **Performance**

Nominal Cooling Capacity <sup>1</sup>	1,400 W		
Setpoint Range	-10°C to 40°C		
Temperature Stability <sup>3</sup>	±0.10°C		
Nominal Operating Flowrate (60 Hz) <sup>1</sup>	15.0 L/min @ 2.6 Bar		
Nominal Operating Flowrate (50 Hz) <sup>1</sup>	15.0 L/min @ 1.5 Bar		
Refrigerant	R 513A		
Sound Pressure Level at Nominal Cooling Capacity (50 Hz) <sup>1</sup>	61 dBA		
Sound Pressure Level at Nominal Cooling Capacity (60 Hz) <sup>1</sup>	65 dBA		

## **Operation**

Coolant	Water or Water/Glycol			
Operating Temperature <sup>2</sup>	15°C to 40°C			
Storage temperature range (w/o coolant)	-25°C to 70°C			
Humidity range 30% to 80%				
Storage Humidity range	ity range 5% to 95%, non-condensing			
Altitude	< 2,000 meters			
Input Voltage	100 VAC / 100 - 120 VAC			
Frequency	50 / 60 Hz			
Current	7.8A / 8.1A			
Maximum Forward Pressure	4.1 Bar			
Compliance	ANSI / UL / CSA / IEC EN 61010-1 Edition 3			

# **Physical**

Height	670 mm
Length	520 mm
Width	450 mm
Weight	48 kg
Coolant Capacity	5 Liters
Couplings	1/2 in NPT



## Standard Features

Variable Speed Motors	Variable speed compressor and condensing fans for quiet operation and improved energy efficiency.		
Semi-Closed Fluid System	Sealed fluid system with breathable reservoir cap (similar to an automobile). This prevents evaporative loses, introduction of bacteria, and the need for components to prevent fluid from draining back into the system when installed below the application.		
Optical Fluid Level Switch	Fluid level sensing with no moving parts.		
RS-232 Communications	Complete control integration of chiller into higher level assembly control system.		
Supply Pressure Sensing	Pressure sensing for applications sensitive to high operating conditions.		

## **Accessory Kits**

Feature	Kit Part Number	ber Description		
Flow Control Valve and Flow Sensing Kit	387004277	Externally installed valve for reducing the overall flow to the application. Full flow continues through the chiller to maintain high heat transfer rates and temperature stability. Flow meter for measuring coolant flow rate. Installed external to the chiller with both a local display and connectivity to chiller LCD display.		
Water Filter Kit	387004279	Hot swappable, 5-micron water filter for filtering particulates from the coolant circuit.		



## **Cord Options**

These power cords have been tested and validated on Nextreme devices.

Power cord is not supplied with the unit and must be ordered separately.

MFG Part Number	Plug Type	Standard	Style	Cable Length	Rating	Color	Connector
387005324	Universal	None	Flying Leads	2.0 m	250VAC, 16A* / 20A**	Black	C19
387005325	United States	NEMA 5-20P	straight	3.0 m	125V, 20A	Black	C19

\* IFC \*\* UI



#### **Notes**

Nominal capacity rating is given at a 20°C (68°F) setpoint, 20°C (68°F) ambient temperature, sea level. For ambient conditions outside this range, please contact Laird Thermal Systems. Typical for nominal capacity rating. Contact LTS applications engineering for application specific performance.

Any information furnished by Tark Thermal Solutions and its agents, whether in specifications, data sheets, product catalogues or otherwise, is believed to be (but is not warranted as being) accurate and reliable, is provided for information only and does not form part of any contract with Tark Thermal Solutions. All specifications are subject to change without notice. Tark Thermal Solutions assumes no responsibility and disclaims all liability for losses or damages resulting from use of or reliance on this information. All Tark products are sold subject to the Tark Thermal Solutions Terms and Conditions of sale (including Tark's limited warranty) in effect from time to time, a copy of which will be furnished upon request.

© Copyright 2025 Tark Thermal Solutions, Inc. All rights reserved.

Nextreme™ is a trademark of Tark Thermal Solutions, Inc. All other marks are owned by their respective owners.

Revision: 04 Date: 11-24-2024

Print Date: 05-12-2025

# **Mouser Electronics**

**Authorized Distributor** 

Click to View Pricing, Inventory, Delivery & Lifecycle Information:

**Laird Thermal Systems:** 

385910-015