# C519

## 5 mm x 15 mm Time-delay glass tube fuses



#### **Product features**

- Time-delay
- 5 x 15mm physical size
- Nickel-plated brass endcap construction
- UL Listed product meets standard UL 248-14

#### **Agency information**

- UL Listed Card: C519 125mA-250mA and 375mA-3A (Guide JDYX, File E19180)
- UL Recognized Card: C519 350mA, and 3.5A-7A (Guide JDYX2, File E19180)
- CSA Certification Card: C519 125mA-250mA and 375mA-3A (Class 1422-01, File 53787)

#### Ordering

- · Specify product code
- · Insert packaging code prefix before part number. E.g. BK(BK1)/C519-2-R

Electrical Characteristics						
Rated Current	Amp Rating Opening Time					
	135%	60 minutes max.				
125mA - 250mA	200%	3 seconds min.				
	200%	120 seconds max.				
350mA	100%	4 hours min.				
	470mA	30 minutes max.				
	600mA	90 seconds max.				
	2A	2 seconds max.				
	6A	500 milliseconds max.				
375mA - 5A	135%	60 minutes max.				
	200%	3 seconds min.				
	200%	120 seconds max.				

				i£+i	•		
	Voltage	Int	اد errupting Rat	pecificatio	Typical DC Cold	Typical	Max.
Part Number	Rating	at Rat	ed Voltage (a	imps)	Resistance*	Melting I 2t**	Voltage
	Vac	600Vac	250Vac	125Vac	(Ω)	DC	Drop (mV)***
C519-125-R	250	-	35	10,000	4.72	0.101	770
C519-250-R	250	-	35	10,000	1.32	0.467	430
C519-350-R	250	25	35	10,000	1.04	1.169	530
C519-375-R	250	-	35	10,000	0.81	1.531	470
C519-500-R	250	-	35	10,000	0.54	2.280	440
C519-600-R	250	-	35	10,000	0.38	6.982	350
C519-750-R	250	-	35	10,000	0.26	9.162	310
C519-1-R	250	-	35	10,000	0.14	14.289	230
C519-1.25-R	250	-	100	10,000	0.13	22.961	220
C519-1.5-R	250	-	100	10,000	0.10	31.989	240
C519-1.6-R	250	-	100	10,000	0.09	31.156	200
C519-2-R	250	-	100	10,000	0.059	60.256	170
C519-2.25-R	250	-	100	10,000	0.057	97.724	180
C519-2.5-R	250	-	100	10,000	0.046	78.163	190
C519-3-R	250	-	100	10,000	0.035	80.426	150
C519-3.5-R	125	-	-	400	0.028	149.279	130
C519-4-R	125	-	-	400	0.023	233.346	130
C519-5-R	125	-	-	400	0.019	354.813	150

<sup>\*</sup> DC Cold Resistance (Measured at <10% of rated current)

<sup>\*\*</sup> Typical Welting 1: (A-Sec) (Typical I 't at 10 times rated current)

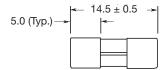
\*\*\* Typical Welting 1: (A-Sec) (Typical I 't at 10 times rated current)

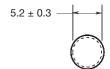
\*\*\* Typical Voltage Drop (Voltage drop was measured at 25°C±3°C ambient temperature at rated current)

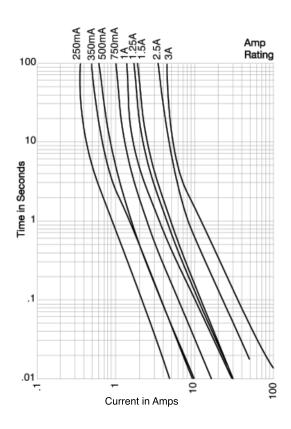


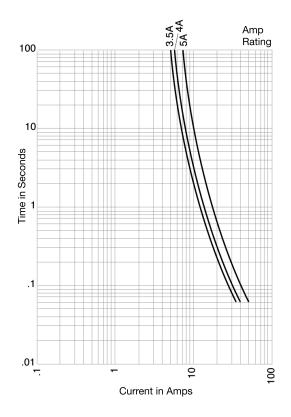
#### **Dimensions - mm**

Drawing Not to Scale









Packaging Code				
Packaging Code Prefix Description				
BK	100 fuses packed into a cardboard carton			
BK1	1,000 fuses packed into a cardboard carton			

Life Support Policy: Eaton does not authorize the use of any of its products for use in life support devices or systems without the express written approval of an officer of the Company. Life support systems are devices which support or sustain life, and whose failure to perform, when properly used in accordance with instructions for use provided in the labeling, can be reasonably expected to result in significant injury to the user.

Eaton reserves the right, without notice, to change design or construction of any products and to discontinue or limit distribution of any products. Eaton also reserves the right to change or update, without notice, any technical information contained in this bulletin.

**Eaton Electronics Division**1000 Eaton Boulevard
Cleveland, OH 44122 United States www.eaton.com/electronics

© 2017 Eaton All Rights Reserved Printed in USA Publication No. 2007 BU-SB09719 May 2017



### **Mouser Electronics**

**Authorized Distributor** 

Click to View Pricing, Inventory, Delivery & Lifecycle Information:

### Eaton:

BK/C519-1A BK/C519-7A BK/C519-500MA BK/C519-600MA BK/C519-3A BK/C519-3.5A BK/C519-5A BK/C519-250MA BK/C519-375MA BK/C519-500-R BK/C519-600-R BK/C519-7-R BK/C519-750-R BK/C519-4-R BK/C519-375-R BK/C519-2-R BK/C519-1-R BK/C519-1.25-R BK/C519-1.5-R BK/C519-125-R BK/C519-2.25-R BK/C519-3-R BK/C519-3.5-R BK/C519-350-R BK/C519-1.6-R BK/C519-1.25A BK/C519-2.5A BK/C519-2-5-R BK/C519-3-R BK/C519-