**RoHS** 

# NDN63 and NDN111 high SCCR feed through blocks



# **Catalog numbers:**

- NDN63-WH (white)
- NDN111-WH (white)
- NDN-111-BK (black)

# **Description:**

Eaton's Bussmann series NDN63 and NDN111 are high-density, snap-on DIN-Rail mount threepole terminal blocks featuring a high Short-Circuit Current Rating (SCCR) when protected by specific, tested upstream overcurrent protective devices (see SCCR data table for details).

# **Specifications:**

#### Ratings

- Volts: 600 Vac/dc
- Amps:
  - 65 A (NDN63)
  - 90 A (NDN111)
- SCCR:
  - 10 kA default
  - Up to 100 kA (see SCCR data on page 2)



#### Agency information

• UL 1059 Recognized, Guide XCFR2, File E62622

BUSSMANN

- General Industry Class per UL 1059, usage Category C
- RoHS compliant

#### Mechanical

- 3-pole configuration
- · 35 mm DIN-Rail and C-rail mount
- Panel mount (NDN111)
- 0.375" (9.52 mm) pole-to-pole spacing (NDN63)
- 0.635" (16.13 mm) pole to pole spacing (NDN111)
- Flammability: UL 94 V2

#### Conductors

Catalog no.	Wire size Cu (AWG)	Torque (lb-in)
	6-18 Sol/Str	
NDN63-WH	(2) 10 Sol/Str	35
	(2) 14 Sol/Str	-
NDN111-WH	2-14 Str	- 32
NDN111-BK	14 Sol	32

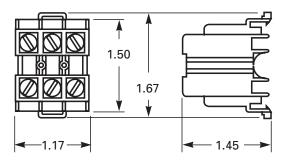
#### Accessories

• Marking tape MT12-1/2

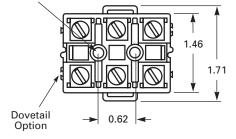
NDN111-WH NDN111-BK

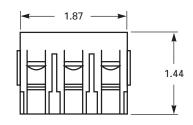
# **Dimensions - in:**

### NDN63-WH



Mtg. holes 0.18 Ø, 0.28 c'bores





# **Short-Circuit Current Rating data**

The high SCCR of these blocks relies upon the tested, upstream overcurrent protective devices listed in this table

					Max. Fuse Class and Amp*					
Catalog no.	Amps	Cu wire range line and load (AWG)	Torque lb-in (max)	(1) Cu wire range (AWG)	LPJ	JJN, JJS		FRN-R, FRS-R	SCCR (kA)	Min. enclosure size (in)
NDN63-WH	65	6 to 18 Str 14 to 18 Sol	35	6 to 18 Str 14 to 18 Sol	100	100	30	30	100	8 x 8 x 4
NDN111-WH NDN111-BK	90	2 to 14 Str 14 Sol	32	2 to 14 Str 14 Sol	200	200	30	60	100	8 x 8 x 4

\* Class G 60A (SC-60) or less or Class CC 30A (LP-CC-30, FNQ-R-30, KTK-R-30) or less are suitable for all SCCRs in this table.

The only controlled copy of this data sheet is the electronic read-only version located on the Eaton network drive. All other copies of this document are by definition uncontrolled. This bulletin is intended to clearly present comprehensive product data and provide technical information that will help the end user with design applications. Eaton reserves the right, without notice, to change design or construction of any products and to discontinue or limit distribution of any products. Eaton also reserves the right to change or update, without notice, any technical information contained in this bulletin. Once a product has been selected, it should be tested by the user in all possible applications.

Eaton 1000 Eaton Boulevard Cleveland, OH 44122 Eaton.com

Bussmann Division 114 Old State Road Ellisville, MO 63021 United States Eaton.com/bussmannseries

© 2016 Eaton All Rights Reserved Printed in USA Publication No. 10615 — BU-MC16125 October 2016

Eaton and Bussmann are valuable trademarks of Eaton in the U.S. and other countries. You are not permitted to use the Eaton trademarks without prior written consent of Eaton. For Eaton's Bussmann series product information, call **1-855-287-7626** or visit: **Eaton.com/bussmannseries** 

Follow us on social media to get the latest product and support information.





# **Mouser Electronics**

Authorized Distributor

Click to View Pricing, Inventory, Delivery & Lifecycle Information:

Eaton:

NDN111-BK NDN111-WH MT12-1/2 NDN111A-WH NDN111-BL NDN111-YE NDN111A-WH-P NDN63-YE NDN63-WH NDN63-WH NDN63-WH-UL NDN111-RE NDN63-BK NDN111-PD-BK