Effective March 2019 Supersedes January 2019

BUSSMANN SERIES

UL Class CF branch circuit time-delay CUBEFuse





Catalog symbols

- TCF_ (indicating fuse, 6-400 A)
- TCF_RN (non-indicating fuse, 1-400 A)

Description

The Bussman[™] series Low-Peak[™] CUBEFuse[™] is a UL[®] Class CF current-limiting, dual-element, time-delay branch circuit fuse with Class J electrical performance. Available in indicating and non-indicating versions, this finger-safe fuse has a very compact, space-saving size and is easily applied using the CUBEFuse holder (TCFH_N), UL 98 Compact Circuit Protector switch (CCP2-_CF) or Compact Circuit Protector Base (CCP2B up to 100 A) used in the Quik-Spec[™] Coordination Panelboard).

Ratings

- Volts
 - 600 Vac
 - 300 Vdc
- Amps
 - 6-400 A (indicating)
 - 1-400 A (non-indicating)
- Interrupting rating
 - 300 kA RMS Sym. (Up to 100 A UL)
 - 200 kA RMS Sym. (110 to 400 A UL)
 - 200 kA RMS Sym. (Up to 100 A CSA)
 - 100 kA DC (Up to 400 A UL and up to 100 A CSA)

Electrical characteristics

10 seconds minimum operating time at 500% rated current

Agency information

- UL Listed Class CF fuse: Guide JDDZ, File E4273 (up to 400 A)
- CSA[®] Certified fuse: Class 1422-02, File 053787_C_000 (up to 100 A)
- CE (100 A and below)
- RoHS compliant

Watts loss at rated current

Fuse amps	Watts
30	3.99
60	6.23
100	9.51
200	18.6
225	17.6
400	35.2

Operating and storage temperature range

-40 to 80°C (-40°F to 176°F)

Catalog numbers (amps)							
Indicating CUBEFuse							
TCF6	TCF35	TCF90	TCF225				
TCF10	TCF40	TCF100	TCF250				
TCF15	TCF45	TCF110	TCF300				
TCF17-1/2	TCF50	TCF125	TCF350				
TCF20	TCF60	TCF150	TCF400				
TCF25	TCF70	TCF175					
TCF30	TCF80	TCF200					
Non-Indicating CUBEFuse							

TCF1RN	TCF25RN	TCF70RN	TCF175RN
TCF3RN	TCF30RN	TCF80RN	TCF200RN
TCF6RN	TCF35RN	TCF90RN	TCF225RN
TCF10RN	TCF40RN	TCF100RN	TCF250RN
TCF15RN	TCF45RN	TCF110RN	TCF300RN
TCF17-1/2RN	TCF50RN	TCF125RN	TCF350RN
TCF20RN	TCF60RN	TCF150RN	TCF400RN



Technical Data 9000

Effective March 2019

Features

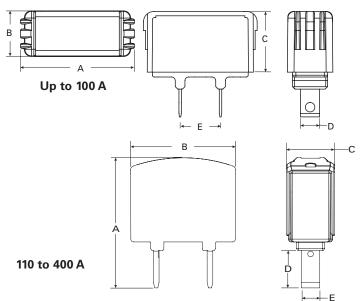
- Smallest installed footprint of any UL Class CC, J, or R fuse solution
- Easy application using CUBEFuse holders (TCFH_N), UL 98 Compact Circuit Protector (CCP2) switches and Compact Circuit Protector Base (CCP2B up to 100 A). See data sheet 9007 for details on the CUBEFuse holder, 10801 for details on the CCP2-____ CF switch and 1161 for the CCP2B.
- Holders and switches have an amp rating rejection feature to help prevent overfusing; 30, 60 and 100 A switches and holders will hold any CUBEFuse up to its rating, 200 and 400 A switches and 200, 225 and 400 A holders will hold any CUBEFuse 110 A and above up to its rating
- UL Class CF with Class J time-delay electrical performance
- · Available in indicating and non-indicating versions
- The indicating version features local *easy*ID[™] open fuse technology for faster troubleshooting and reduced downtime
- Faster response to damaging faults helps reduce destructive thermal and magnetic forces
- True dual-element fuse construction with a minimum 10 seconds time-delay at 500% of rating
- Long time-delay minimizes nuisance openings caused by temporary overloads and transient surges
- Up to 300 kA interrupting rating safely interrupts virtually any fault
- · Robust cycling and inrush current withstand
- · Low let-through currents under fault conditions
- Provides Type 2 "No Damage" protection for IEC motor starters when properly sized
- Easy selective coordination with any other Bussmann series Low-Peak Class CC, J, L or RK1 fuse with simple 2:1 amp ratio between upstream and downstream fuses
- * Finger-safe status depends on final, installed application, and will require using accessory shrouds for 110 to 400 A ratings.



Carton quantity and weight

Amp range	Carton qty.	Weight per carton lb (kg)
Up to 30	12	1.39 (0.63)
35-60	12	1.42 (0.64)
70-100	6	1.74 (0.79)
110 to 225	1	0.71 (0.32)
250 to 400	1	1.23 (0.56)

Dimensions – in (mm)

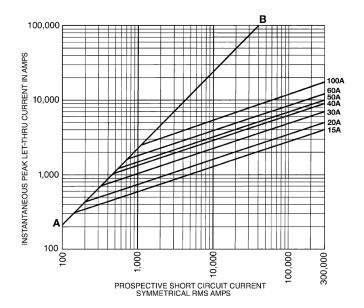


Fuse amps	А	в	С	D	Е	
1-15				0.23 (6)		
17-1/2	- 1.88 (48)	0.75 (19)	1.0 (25)	0.27 (7)	_	
20	1.00 (40)	0.75 (19)	1.0 (23)	0.27 (7)		
25-30				0.31 (8)	0.67 (17)	
35-40				0.36 (9)		
45-50	2.13 (54)		1.13 (29)	0 4 4 (14)	•	
60		1.0 (25)		0.44 (11)		
70		1.0 (25)		0.49 (12)		
80-90	3.01 (76)		1.26 (32)		0.64 (16)	
100	-			0.57 (14)		
110	_				0.51 (13)	
125		2.9 (74)	1.34 (34)	1.02 (26)	0.51 (13)	
150	3.62 (92)				0.51 (13)	
175	3.02 (92)				0.57 (14.5)	
200	-				0.57 (14.5)	
225					0.63 (16)	
250		3.46 (88)		1.47 (36)	0.73 (18.5)	
300	· 4.25 (108)		1.69 (43)		0.79 (20)	
350	4.20 (100)				0.86 (21.5)	
400	-				0.86 (21.5)	

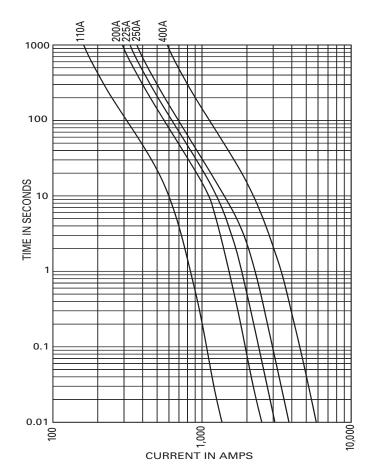
Up to 100 A time-current characteristics – average melt

154 204 504 504 1004 IOA ЗA 6A ₹ 1000 100 TIME IN SECONDS 1 .1 .01 1000 10,000 9 100 CURRENT IN AMPS

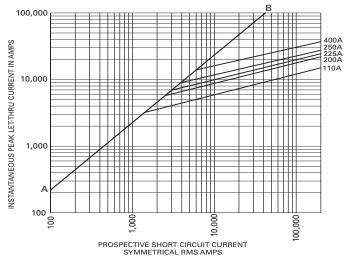
Up to 100 A current let-through curves



110 to 400 A time-current characteristics - average melt



110 to 400 A current let-through curves



Motor sizing table (from NEC Tables 430.248 and 430.250)

Bussmann series TCF Low-Peak time-delay Class CF fuses

Voltage	Motor size (Hp)	Motor FLA (amps)	Min (amps)	NEC code max (amps)	Heavy start* (amps)	Voltage	Motor size (Hp)	Motor FLA (amps)	Min (amps)	NEC code max (amps)	Heav start ^a (amps
Voltage	0.167	4.4	(anips) 10	10	(amps) 10	voitage	0.5	2.4	(anips) 6	6	(antps 6
	0.107	5.8	10	15	10		0.75	3.5	6	10	10
	0.23	7.2	15	15	15		1	4.6	10	10	10
	0.5	9.8	15	20	20		1.5	6.6	10	10	10
	0.75	13.8	25	20	30		2	7.5	10	15	15
115 Vac, 1-phase	1	16	25	30	35		3	10.6	17.5	20	20
i piluse	1.5	20	30 40	35	45 50	208 Vac, 3-phase	5 7.5		25 40	30	35
	2			45		5-phase		24.2		45	50
	<u> </u>	34	50	60	70		20**	59.4	90	110	125
		56	90	100	125		25	74.8	125	150	150
	7.5	80	125	150	175		30	88	150	175	175
	10	100	150	175	225		40	114	175	200	250
	0.167	2.2	6	6	6		50	143	225	300	300
	0.25	2.9	6	6	6		60	169	300	300	350
	0.333	3.6	6	10	10		0.5	2.2	6	6	6
	0.5	4.9	10	10	10		0.75	3.2	6	6	6
	0.75	6.9	15	15	15		1	4.2	10	10	10
230 Vac,	1	8	15	15	17.5		1.5	6	10	15	15
1-phase	1.5	10	15	20	20	230 Vac,	2	6.8	15	15	15
	2	12	20	25	25		3	9.6	15	20	20
	3	17	25	30	35		5	15.2	25	30	30
	5	28	45	50	60	3-phase	7.5	22	35	40	45
	7.5	40	60	70	90		20**	54	90	100	110
	10**	50	80	90	110		25	68	110	125	150
	0.5	2.5	6	6	6		30	80	125	150	175
	0.75	3.7	6	10	10		40	104	175	200	225
	1	4.8	10	10	10		50	130	200	250	250
	1.5	6.9	15	15	15		60	154	250	300	300
	2	7.8	15	15	17.5		75	192	300	350	400
	3	11	17.5	20	20		0.5	1.1	3	3	3
200 Vac,	5	17.5	30	35	35		0.75	1.6	3	3	3
3-phase	7.5	25.3	40	45	50		1	2.1	6	6	6
	20**	62.1	100	110	125		1.5	3	6	6	6
	25	78.2	125	150	175		2	3.4	6	6	6
	30	92	150	175	200		3	4.8	10	10	10
	40	120	200	225	250		5	7.6	15	15	15
	50	150	225	300	300		7.5	11	17.5	20	20
	60	177	300	350	350	460 Vac,	10	14	25	25	30
	00										
lote: Use				moderate rev		3-phase	15	21	35	40	45

* Heavy Start permitted only if NEC code max does not allow motor start-up. **If equipment terminations are rated for 60°C conductors only, the 60°C conductor ampacities must be utilized and therefore larger conductor sizes or conduit sizes may be required.

Note: Use NEC code max column for low to moderate reverse/jog/ plug applications.

* Heavy Start permitted only if NEC code max does not allow motor start-up.

50**

**If equipment terminations are rated for 60°C conductors only, the 60°C conductor ampacities must be utilized and therefore larger conductor sizes or conduit sizes may be required.

Motor sizing table (from NEC Tables 430.248 and 430.250) Bussmann series TCF Low-Peak time-delay Class CF fuses

Voltage	Motor size (Hp)	Motor FLA (amps)	Min (amps)	NEC code max (amps)	Heavy start* (amps)
	0.5	0.9	3	3	3
	0.75	1.3	3	3	3
	1	1.7	3	3	3
	1.5	2.4	6	6	6
	2	2.7	6	6	6
	3	3.9	6	10	10
	5	6.1	10	15	15
	7.5	9	15	20	20
575 Vac, 3-phase	10	11	17.5	20	20
	40**	41	70	80	80
	50	52	80	100	110
	60	62	100	110	125
	75	77	125	150	150
	100	99	150	175	200
	125	125	200	225	250
	150	144	225	300	300
	200	192	300	350	400

Note: Use NEC code max column for low to moderate reverse/jog/ plug applications.

* Heavy Start permitted only if NEC code max does not allow motor start-up.
**If equipment terminations are rated for 60°C conductors only, the 60°C conductor ampacities must be utilized and therefore larger conductor sizes or conduit sizes may be required.

Technical Data 9000

Effective March 2019

CUBEFuse (cat. no. TCFH_N) holders

The CUBEFuse is used in holders that can be dovetail together for the smallest footprint possible of any Class J fuse solution (see data sheet no. 9007 for details).





Finger-safe DIN-Rail or panel mount holders up to 100 A.

- 30 A holder accepts any CUBEFuse up to 30 A.
- 60 amp holder accepts any CUBEFuse up to 60 A.
- 100 amp holder accepts any CUBEFuse up to 100 A.

Panel mount holders from 200 to 400 A.

- 200 A holder accepts any CUBEFuse from 110 to 200 A
- 225 A* holder accepts any CUBEFuse from 110 to 225 A
- 400 A holder accepts any CUBEFuse from 110 to 400 A

Finger-safe installation achievable for three ganged holders and lug kits with shroud

⁴ 200 A and 225 A holders share the same overall dimensions, but the 200 A holder will reject a 225 A fuse.

30, 60 and 100 A Compact Circuit Protector (cat. no.CCP2_CF) switches



These DIN-Rail mounted 1-, 2and 3-pole switches are UL 98 horsepower rated disconnects available with front or side rotary operators. Each CCP2 will accept a fuse amp rating equal to or less than its rating (e.g., a 60 A CCP will accept any CUBEFuse up to 60 A). Accessories include multi-wire lug kits with shrouds, auxiliary contacts and PLC fuse monitor (see data sheet no. 10801 for details).

200 and 400 A Compact Circuit Protector (cat. no. CCP2-CF) switches



These panel mounted 1-, 2and 3-pole switches are UL 98 horsepower rated disconnects. Each CCP2 will accept a fuse amp rating equal to or less than its rating (e.g., a 200 A CCP will accept any CUBEFuse from 110 to 200 A). Complete installation requires installing various lugs to meet the application requirement. Accessories include side or front rotary operators and auxiliary contacts (see data sheet no. 10801 for details).

Compact Circuit Protector Base (cat. no. CCP2B)



These 1-, 2- and 3-pole switches are UL 98 horsepower rated branch circuit disconnects. Primarily used in the Quik-Spec Coordination Panelboard, they're available in ratings up to 100 A. The CCP2B has amp rejection breaks that prevent installing any CUBEFuse amp rating greater than that of the switch. These coincide with standard conductor ampacities to help prevent overfusing and are available at 15, 20, 30, 40, 50, 60, 70, 90 and 100 amps for all 1-, 2- and 3-pole switches.

The only controlled copy of this data sheet is the electronic read-only version located on the Eaton network drive. All other copies of this document are by definition uncontrolled. This bulletin is intended to clearly present comprehensive product data and provide technical information that will help the end user with design applications. Eaton reserves the right, without notice, to change design or construction of any products and to discontinue or limit distribution of any products. Eaton also reserves the right to change or update, without notice, any technical information contained in this bulletin. Once a product has been selected, it should be tested by the user in all possible applications.

Eaton

1000 Eaton Boulevard Cleveland, OH 44122 United States Eaton com

Bussmann Division 114 Old State Road Ellisville, MO 63021 United States Eaton.com/bussmannseries



Eaton, Bussmann, CUBEFuse, Low-Peak, easyID and Quik-Spec are valuable trademarks of Eaton in the US and other countries. You are not permitted to use the Eaton trademarks without prior written consent of Eaton.

CSA is a registered trademark of the Canadian Standards Group NEC is a registered trademark of the National Fire Protection Association UL is a registered trademark of the Underwriters Laboratories, Inc. For Eaton's Bussmann series product information, call **1-855-287-7626** or visit: **Eaton.com/bussmannseries**

Follow us on social media to get the latest product and support information.



Mouser Electronics

Authorized Distributor

Click to View Pricing, Inventory, Delivery & Lifecycle Information:

Eaton:

<u>TCF10</u> TCF1 TCF6 TCF45 TCF50 TCF70 TCF80 TCF40 TCF30 TCF1N TCF1RN TCF3RN TCF100RN TCF10RN TCF15RN TCF20RN TCF25RN TCF30RN TCF35RN TCF40RN TCF45RN TCF50RN TCF60RN TCF6RN TCF70RN TCF80RN TCF90RN TCF17-1-2RN TCF20 TCF90 TCF17-1/2 TCF3 TCF60 TCF100 TCF25 TCF15 TCF35 TCF17-1/2RN TCF225 TCF250RN TCF225RN TCF200RN TCF300RN TCF250 TCF350 TCF125RN TCF150RN TCF175 TCF400RN TCF125 TCF175RN TCF200 TCF350RN TCF300 TCF400 TCF150 TCF110RN TCF110