
Tiny Arcade DIY Kit - ASK3001

tinycircuits.com/products/tinyarcade



DESCRIPTION

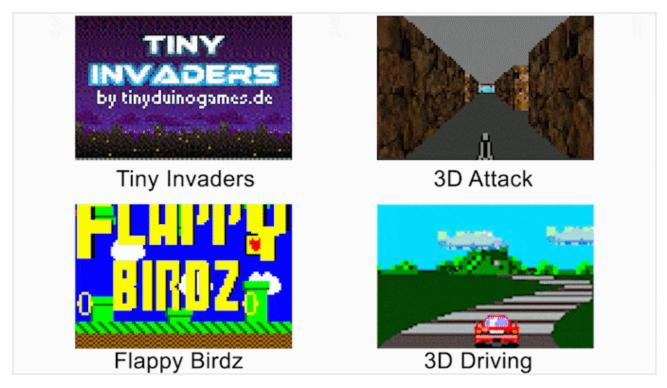
The Tiny Arcade lets you relive the golden age of video games with an arcade cabinet that fits in the palm of your hand. Originally launched on <u>Kickstarter!</u>

- Beautiful, vibrant full color OLED screen
- Games are free and open source play community made games or write your own
- SD card expansion slot download new games and insert card (or get a preloaded microSD card <u>here</u>)
- High quality joystick and two push buttons
- Built-in speaker with volume control knob and rechargeable lithium battery
- USB port for charging and game development
- Clear and Black Acrylic
- Arcade stickers to decorate your cabinet
- Electronics based around the same 32-bit ARM processor as the Arduino Zero

What Is the Tiny Arcade?

We're old school arcade lovers here - there is nothing quite like the experience of playing a game on an arcade cabinet. We've created Tiny Arcade to let you experience that feeling anywhere, by shrinking an arcade cabinet to just a few inches tall.

The Tiny Arcade lets you experience many retro type games which can be downloaded completely **free** from our site or any number of others that create games for the Tiny Arcade. You can also play videos on the Tiny Arcade at 30 FPS with audio.




The Tiny Arcade is based around <u>TinyCircuits</u>, a modular Arduino compatible platform the size of a quarter which stack together like electronic LEGOs. There is an analog joystick and two push buttons for playing the games, a built in speaker for playing audio, a Lithium battery, built in USB for charging (and reprogramming), and a microSD expansion slot.

Even though the Tiny Arcade is built around the Arduino platform - don't worry if you're not a programmer, there is no need to download any special software or do any soldering with the Tiny Arcade, you can use it without any special knowledge.

microSD Game Expansion


The Tiny Arcade can load games on the fly off a microSD card, a menu is provided at power up that shows a preview of all of the games available on the microSD card, choose one and it gets loaded in a second and you're playing away. No need to reprogram the Tiny Arcade over USB.



Video Player

Watch videos and movies on your Tiny Arcade. Convert any MP4 movie using a free utility to the TinyScreen format, put them on a microSD card, plug in and watch your videos (with sound!).

Kit Contents



The Tiny Arcade is simple to put together - there is no soldering needed, or any special tools.

The circuit boards fit together and the acrylic cases assemble like a jigsaw puzzle with no glue needed. It only takes about **10 minutes** to assemble a Tiny Arcade. Check out the assembly instructions **here**.

The Kit Includes:

- OLED screen board
- Tiny Arcade processor board
- Arcade Case Pieces (either Clear or Black Acrylic)
- Lithium-Polymer rechargeable battery
- A Sticker sheet of arcade artwork to add to the outside of the cabinet if you wish

Games

The Tiny Arcade is only as good as the games it supports, and out of the box there are plenty to get you going. Like **Flappy Birds**, **Tiny Invaders** (by Eike Decker), **Asteroids**, **Tiny Outrun** (by Jon Wingrove). And being open source, we look forward to community members developing and releasing their own games as well.

View all the current games here.

Download all the current games in one zip file **here**.

Mouser Electronics

Authorized Distributor

Click to View Pricing, Inventory, Delivery & Lifecycle Information:

TinyCircuits: