

4:1 Unequal Power Divider 5501.31.0004

Tapper

Description

This tapper unevenly splits high power cellular signals in the ratio 4:1 with minimal reflections or loss over the wireless bands in the range 350 - 2700 MHz (no coupling from 960 to 1710 MHz). The innovative asymmetric design ensures an excellent input VSWR and coupling flatness across the band.

The lightweight design allows easy attachment to a wall using the supplied bracket. Designed with only a few solder joints and an air dielectric, loss is minimized and reliability enhanced.

It supports public safety and cellular bands, as well as WiFi 2.4.



Technical Data

Electrical Data

	Band 1	Band 2	Band 3
Frequency (GHz)	0.35 - 0.96	1.71 - 1.8	1.8 - 2.7
Return Loss (dB)	20.8	17.6	20.8
Tapp Loss (dB)	6	6	6
Tapp Loss flatness +/- (dB)			
Insertion Loss (dB)	1	1	1
Max. Composite Power (W)	300	300	300
Peak Envelope Power (W)	2000	2000	2000
Intermodulation distortion (dBc)	-161	-161	-161
@ 2 x Carrier Power (dBm)	43	43	43

	Main Line In	Main Line Out	Tap Port
Port Designation	IN	OUT	6 dB
Connector Type	4.3-10	4.3-10	4.3-10
Gender	jack (female)	jack (female)	jack (female)

Char. impedance 50 Ω

Mechanical Data

Dimensions 32 x 89 x 32 mm (Heigth x Width x Length)

Weight 0.42 kg

Environmental Data

Environmental conditions indoor/outdoor
Operation temperature -40 °C to 75 °C
Storage temperature -40 °C to 75 °C
Transport temperature -40 °C to 75 °C
IP rating IP67
2011/65/EU (RoHS - including compliant

Material Data

Housing Material Aluminium Surface treatment Black paint

Related Documents

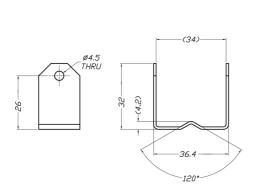
2015/863 and 2017/2102)

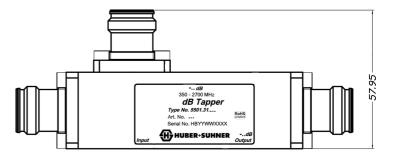
Outline drawing DOU-00374761

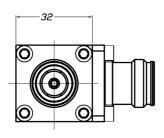
Data Sheet

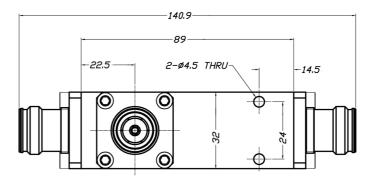


4:1 Unequal Power Divider 5501.31.0004









Mouser Electronics

Authorized Distributor

Click to View Pricing, Inventory, Delivery & Lifecycle Information:

HUBER+SUHNER:

5501.31.0004