



#### LED Module - Luminus SST-20

## Data Sheet

Version 1.0

Power of Luminus in standard and custom LED modules

#### Lean & Fast, Made Smarter.

**Design Faster** – use standard modules to shorten development time

**Superior Performance** – stay current with the top flux bin LEDs

Maximum Flexibility – use off-the-shelf optics and

**Innovation** – work with NewEnergy on your custom solution

Horticulture

#### **Primary Applications**









Canopy Garage Portable High bay



#### **Superior Performance in Standard & Custom Modules**

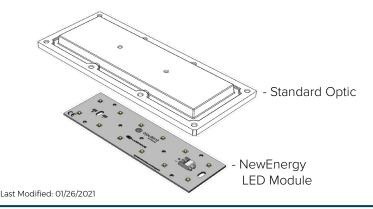
- Up to 180 lumen per watt when driven at 350mA
- 70 and 95 CRI LEDs available
- Metal core PCB for optimal thermal management
- · Configurable with off-the-shelf optics
- Talk to NewEnergy about your custom or private label designs

#### Simplify Your Next Design

The Luminus SST-20 modules are an off-the-shelf platform to rapidly move from prototype to finished LED lighting fixture. These competitively priced modules come in a range of lumen outputs.

#### **Custom Solutions**

NewEnergy operates facilities globally with ISO certifications for the LED lighting, automotive and medical industries. Our North Carolina based office provides quick engineering & sales support with a R&D lab for prototype development and custom solutions. Our in-house global manufacturing capabilities allow for both building in the United States as well as overseas at scale.



#### **About NewEnergy**

NewEnergy accelerates the adoption of LED technology through simple, modular products and custom designs. Through 30 years of experience, state of the art manufacturing, full traceability and advanced quality controls, NewEnergy offers leading solid state lighting components, modules and custom solutions. NewEnergy customers get to market faster, with less resources, at lower costs. Visit New-EnergyLLC.com for more information.





#### **ATTENTION OBSERVE PRECAUTIONS**

FOR HANDLING **ELECTROSTATIC** SENSITIVE DEVICES

# **LED Module Specifications - Luminus SST-20** Product Selection Table<sup>(1,2)</sup>

LED Layout	Part Number	ССТ	CRI	Luminous Flux (lm)		Efficacy	Watts (W)		
				Nominal 700mA	Max 3000mA	Nominal (lm/W)	Nominal	Max	
	LSR3-04G03-2795-00	2700K	95	668	1936	87	7.6	32.8	
Warm	LSR3-04G03-3095-00	3000K	95	720	2080	94	7.6	32.8	
CCT - 2x2 -	LSR3-04G03-3595-00	3500K	95	772	2224	101	7.6	32.8	
	LSR3-04G03-4095-00	4000K	95	820	2372	107	7.6	32.8	
	LSR3-12G03-2795-00	2700K	95	2004	5808	87	22.9	98.3	
Warm CCT —	LSR3-12G03-3095-00	3000K	95	2160	6240	94	22.9	98.3	
2x6	LSR3-12G03-3595-00	3500K	95	2316	6672	101	22.9	98.3	
	LSR3-12G03-4095-00	4000K	95	2460	7116	107	22.9	98.3	
_	LSR3-04G03-5070-00	5000K	70	1208	3612	144	8.4	36.0	
Cool CCT -	LSR3-04G03-5770-00	5700K	70	1208	3612	144	8.4	36.0	
2x2 _	LSR3-04G03-6070-00	6000K	70	1264	3776	150	8.4	36.0	
	LSR3-04G03-6570-00	6500K	70	1264	3776	150	8.4	36.0	
_	LSR3-12G03-5070-00	5000K	70	3624	10836	144	25.2	100/108(3)	
Cool CCT – 2x6 –	LSR3-12G03-5770-00	5700K	70	3624	10836	144	25.2	100/108(3)	
	LSR3-12G03-6070-00	6000K	70	3792	11328	150	25.2	100/108 <sup>(3)</sup>	
	LSR3-12G03-6570-00	6500K	70	3792	11328	150	25.2	100/108(3)	

<sup>&</sup>lt;sup>(1)</sup> Product performance based on the typical luminous flux at Tj = 85°C.



<sup>(2)</sup> NewEnergy may ship modules in flux bins higher than the values specified by the order code without advance notice. Shipments will always adhere to the chromaticity bin restrictions specified by the order code.

<sup>(3)</sup> Input power not to exceed 100W for UL Class 2. Suitability for usage in other than Class 2 circuits shall be determined in the end-product investigation.

## Order Code Formatting

Series	- LED Count	LED Code	-	Color Temperature	Color Rendering Index	-	Internal Code
LSR3 - Standard High Power LED PCB Assembly, Rectangular	04 - 4 LEDs	G03 - Luminus SST-20 LED		27 - 2700K	70 - 70 CRI		XX
	12 - 12 LEDs			30 - 3000K	95 - 95 CRI		
				40 - 4000K			
				50 - 5000K			
				57 - 5700K			

#### **Electrical Characteristics**

Part Number	Forward \	Voltage (v)	Typical Thermal Resistance -	
Fait Number	Nominal	Maximum	Junction to Solder Point (K/W) RTh J-HS	
LSR3-04x (2700K - 4000K)	10.92	12.4	1.8	
LSR3-04x (5000K - 6500K)	12	13.2	1.8	
LSR3-12x (2700K - 4000K)	32.76	37.2	1.8	
LSR3-12x (5000K - 6500K)	36	39.6	1.8	

Intended for connection to a class 2 power source with a maximum operating voltage of 50 Vdc

### Maximum Ratings

Part Number	DC Current (A)	Tsp Temp (°C)	Power (W)
LSR3-04x (2700K - 4000K)	3	105	32.76
LSR3-04x (5000K - 6500K)	3	105	36
LSR3-12x (2700K - 4000K)	3	105	98.3
LSR3-12x (5000K - 6500K)	3	105	100/108 <sup>(1)</sup>

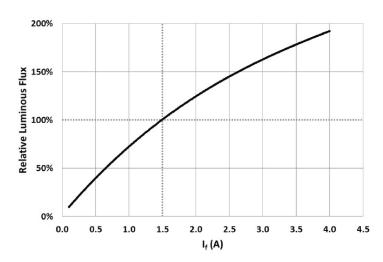
<sup>(1)</sup> Input power not to exceed 100W for UL Class 2. Suitability for usage in other than Class 2 circuits shall be determined in the end-product investigation.

#### **Board Material Properties**

Property	Value	Unit	
Solder Mask Color	White	-	
Thickness	.062	in	
Construction	AL	-	
Temperature	130	°C	
Flame Rating	V-0	-	
Copper Thickness	2	OZ	

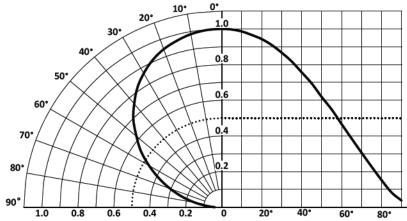


Relative Flux vs. Board Current

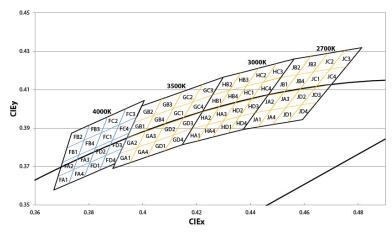


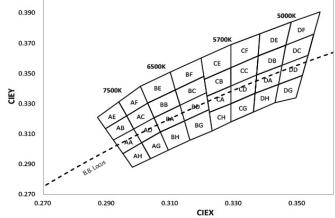
 $\varphi_v/\varphi_v$ (1.5A) Single Pulse 20ms  $T_i = 85$ °C

## Spatial Distribution



## Standard White Chromaticity Regions

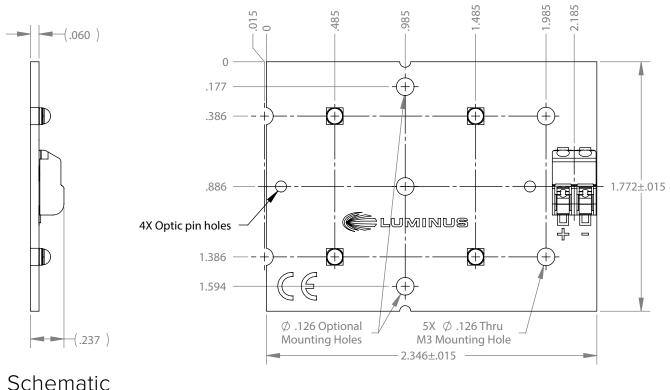


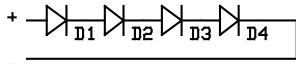


4



## NewEnergy Rectangular 4 LED Module

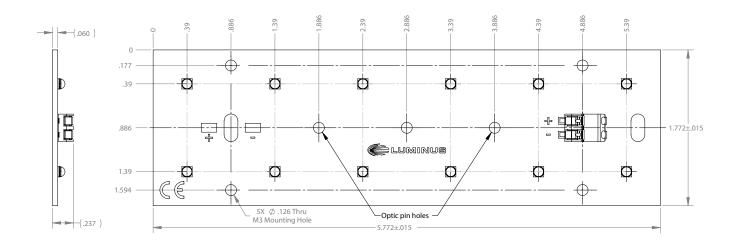




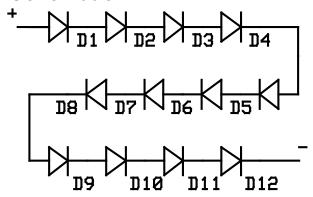
- 1. Dual Poke-In Connectors accept 18-24 AWG solid or stranded wire
- 2. Recommended Mounting Hardware: 5x M3-.5 Socket Head Cap Screws



# NewEnergy Rectangular 12 LED Module



#### Schematic



- 1. Dual Poke-In Connectors accept 18-24 AWG solid or stranded wire
- 2. Recommended Mounting Hardware: 5x M3-.5 Socket Head Cap Screws



## **Mouser Electronics**

**Authorized Distributor** 

Click to View Pricing, Inventory, Delivery & Lifecycle Information:

#### New Energy:

<u>LSR3-12G03-5070-00</u> <u>LSR3-12G03-5770-00</u> <u>LSR3-12G03-3095-00</u> <u>LSR3-12G03-6070-00</u> <u>LSR3-12G03-3595-00</u> LSR3-12G03-2795-00 LSR3-12G03-4095-00 LSR3-12G03-6570-00