

IAP-W420+/W422+

Industrial outdoor IEEE 802.11 b/g/n wireless access point with 2x10/100Base-T(X) PoE P.D., IP-67 grade

Features

- High Speed Air Connectivity: WLAN interface support up to 300Mbps link speed
- Highly Security Capability: WEP/WPA/WPA-PSK(TKIP,AES)/ WPA2/WPA2-PSK(TKIP,AES)/802.1X Authentication supported
- High throughput > 80Mbps
- High power output 800mw Max.
- Far Distance Air Connectivity up to 7 KM (IAP-W420+)
- Support X-Roaming < 100 ms</p>
- Support AP/Bridge/Client/AP-Client Mode
- Wireless connecting status monitoring
- HTTPs protocol supported for secured management
- Event Warning by Syslog, Email, SNMP Trap
- Rigid IP-67 housing design
- Pole-mount enabled



Introduction

IAP-W420+ / W422+ is a reliable IP-67 outdoor IEEE 802.11 b/g/n WLAN Access Point with 1 PoE P.D. Ethernet port. It can be configured to operate in AP/Bridge/AP-Client/Client mode. It is specifically designed for the toughest industrial environments. In combination with its IP-67 design and the superb management functionality, IAP-W420+ / W422+ provides a waterproof, dust-tight connection. In addition, IAP-W420+ provides high power output of 800mw and high throughput up to 80Mbps to satisfy far distance connection. IAP-W422+ provides two N-type connectors, which can install any N-type antennas to extend communication distance. You are able to configure IAP-W420+ / W422+ by WEB interface via LAN port or WLAN interface. In addition, IAP-W420+ / W422+ also provides P.D. feature which is fully compliant with IEEE802.3af PoE P.D. specification to save the layout cost of power line. The IAP-W420+ / W422+ can be easily adopted in almost all kinds of applications and provides the most rugged solutions for managing your network in outdoor. Therefore, IAP-W420+ / W422+ is one of the best outdoor communication solutions for wireless applications

Application

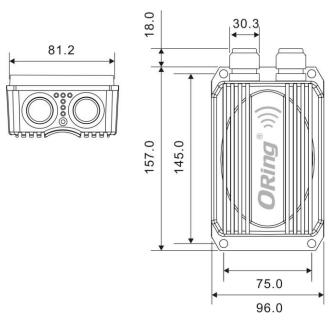
In practical operation of wireless access point, Windows utility (Open-Vision) is supported. This utility is very helpful for you to search and configure IP of access point on the industrial wireless network. In addition, the wireless access point

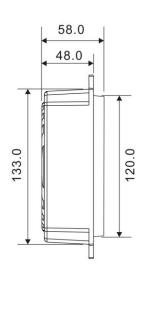
support various kinds of operation modes include AP/ Bridge/AP-Client/Client mode. IAP-W420+ also can connect to each other up to 7,000 meters with built-in panel antenna.

Dimension

IAP-W420+

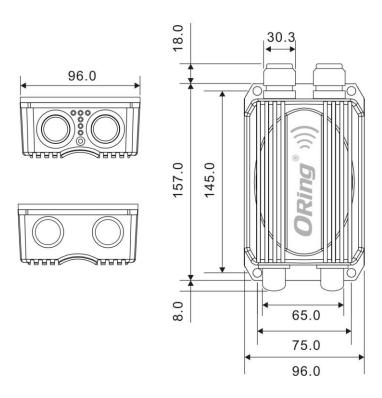
Dimension (Unit =mm)

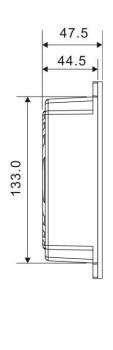




IAP-W422+

Dimension (Unit =mm)





Specifications

ORing WLAN Access Point			
Model	IAP-W420+	IAP-W422+	
Physical Ports			
10/100 Base-T(X) Ports in RJ45			
Auto MDI/MDIX	2(one po	rt with PoE)	
WLAN interface			
Operating Mode	AP/Bridge/AP-Client/Client		
Antenna Connector	Build-in 10dBi panel antenna	2 x External N-type antenna connector	
Radio Frequency Type	OFDM		
Modulation	IEEE802.11b: CCK, DQPSK, DBPSK IEEE802.11g/n: OFDM with BPSK, QPSK, 16QAM, 64QAM		
Frequency Band	America / FCC : 2.412~2.462 GHz (11 channels) Europe CE / ETSI: 2.412~2.472 GHz (13 channels)		
Transmission Rate	IEEE802.11b: 11, 5.5, 2, 1 Mbps; IEEE 802.11g: 54, 48, 36, 24, 18, 12, 9, 6 Mbps IEEE 802.11n: up to 300Mbps		
Transmit Power	800mw Max.		
Receiver Sensitivity	-96dBi ± 2dBi		
Encryption Security	WEP: (64-bit ,128-bit key supported) WPA/WPA2 :802.11i(WEP and AES encryption) WPAPSK (256-bit key pre-shared key supported) 802.1X Authentication supported TKIP encryption		
Wireless Security	SSID broadcast disable		
Protocol Support			
Protocol	ARP,BOOTP, DHCP, DNS, HTTPs, IP, ICMP, SNTP, TO	CP, UDP, RADIUS, SNMP, STP (IEEE 802.1D)	
LED indicators			
Power indicator	1 x LED, Green On: Power(PoE) is on and functioning Normally.		
10/100Base-T(X) RJ45 port indicator	2 x LED, Green On: Port Link / Act, Blinking: data transmission		
WLAN LED	3 x LED, Green for WLAN Strength: 1<30%, 2<60%, 3<90%	b.	
Power			
Input power	48VDC from P.o.E		
Power consumption (Typ.)	9watts	9watts	
Physical Characteristic			
Enclosure	IP-67		
Dimension (W x D x H)	157(W)x 96(D)x 58(H) mm (6.18x 3.77x 2.28 inch.)	157(W)x 96(D)x 47.5(H) mm (6.18x 3.77x 1.87 inch.)	
Weight (g)	720 g	790 g	
Environmental			
Storage Temperature	-30 to 85°C (-22 to 185°F)		
Operating Temperature	-20 to 70°C (-4 to 158°F)		
Operating Humidity	100% Non-condensing		
Regulatory approvals			
EMI	FCC Part 15, CISPR (EN55022) class A		
EMS	EN61000-4-2 (ESD), EN61000-4-3 (RS), EN61000-4-4 (EFT), EN61000-4-5 (Surge), EN61000-4-6 (CS), EN61000-4-8, EN61000-4-11		
Shock	IEC60068-2-27		
Free Fall	IEC60068-2-32		
Vibration	IEC60068-2-6		

Safety	EN60950-1
Warranty	3 years

Ordering Information



Code Definition	Wireless Mode	10/100Base-T(X) Port Number	Antenna Connector Number
Option	-1: 802.11 b/g -2: 802.11 a -3: 802.11 a/b/g -4: 802.11 b/g/n -5: 802.11 a/n -6: 802.11 a/b/g/n	-" 2 ": 2 port	-"2": 2 connectors

	Model Name	Description
	IAP-W420+_US	Industrial outdoor IEEE 802.11 b/g/n wireless access point with 2x10/100Base-T(X), IP-67 grade, US band
Available	IAP-W420+_EU	Industrial outdoor IEEE 802.11 b/g/n wireless access point with 2x10/100Base-T(X), IP-67 grade, EU band
Model	IAP-W422+_US	Industrial outdoor IEEE 802.11 b/g/n wireless access point with 2x10/100Base-T(X), IP-67 grade, N-type antenna connector, US band
	IAP-W422+_EU	Industrial outdoor IEEE 802.11 b/g/n wireless access point with 2x10/100Base-T(X), IP-67 grade, N-type antenna connector, EU band

Packing List

- IAP- W420+ / W422+ x 1
- CD x 1

• Quick Installation Guide x 1

- Pole Mount Kit x 1
- RJ-45 Rubber Seal x 2
- N-type ANT. Rubber Seal x 2
 (IAP-W422+)

Mouser Electronics

Authorized Distributor

Click to View Pricing, Inventory, Delivery & Lifecycle Information:

ORing:

IAP-W420+-US IAP-W420+-EU IAP-W422+-US IAP-W422+-EU IAP-W420+ IAP-W422+