
Product datasheet V1.2.1

TF03-100 is an industrial-grade long-range LiDAR. Its maximum detection range can reach 100m. With integrated compensating algorithm for outdoor glare and other interference, TF03-100 can work under strong light environment and rain, fog and snow conditions¹. Multiple built-in operating modes let customers to change its parameters and configuration to meet different applications.





Main product features

- High frame rate
- IP67 protection
- Small size
- Various interface

SPECIFICATIONS

Main application scenarios

- Vehicle collision avoidance and safety warning
- Traffic flow statistics
- Camera trigger
- UAV assisted takeoff and landing

F	Parameters	Standard version	RS485/RS232 version
		0.1-100m@90% reflectivity	
	Operating range	0.1-40m@10% reflectivity	
		0.1-80m@90% reflectivity&100Klux	
		0.1-30m@10% reflectivity&100Klux	
	Accuracy ² ±10cm (within 10m), 1% (10m and furthe		1% (10m and further)
Product	Distance resolution	1cm	
performance	Frame rate ³ 1Hz~1000Hz adjustable (default 100Hz	able (default 100Hz)	
	Repeatability		
	Ambient light immunity		
	Operation temperature	-25~60° ⊂	
	Enclosure rating	IP67	
Optical parameters	Light source	LD	

¹ Rain, snow and fog conditions generally refer to moderate rain, snow and below. Moderate rainfall < 25mm/24h or < 7.9mm/h</p>

 $^{^2}$ The detection range is measured at temperature of 25°C. Accuracy and repeatability are measured with white board (90% reflectivity).

³ The highest frame rate can be customized to 10KHz, please contact us for detailed information.

Product datasheet V1.2.1



	Central wavelength	905nm	
	Photobiological safety	Class1 (EN60825)	
	FOV ⁴	0.5°	
	Supply voltage	5V~24V	
	Average current	≤150mA @ 5V,≤80mA @ 12V,≤50mA @ 24V	
	Power consumption	≤1W	
Electrical parameters	peak current	150mA	
	Communication interface level	LVTTL (3.3V)	RS485/RS232
	Communication interface	UART/CAN	RS485/RS232
	Dimension	44mm*43mm*32mm(L*W*H)	
	Enclosure material	Aluminum alloy	
Others	Storage temperature	-40~85°⊂	
	Weight	89g±3g	92g±3g
	Cable length	70cm	

DIMENSIONS

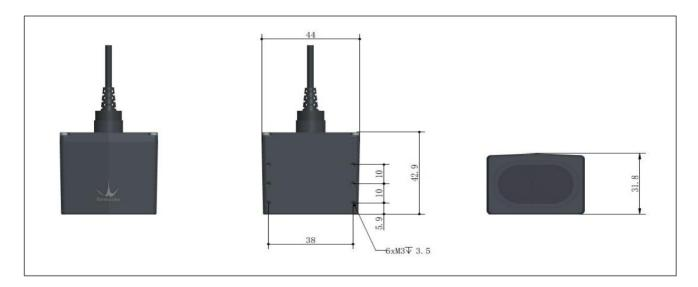


Figure 1 TF03-100 dimensions (Left 1: top view; Left 2: upward view; Left 3: front view) Unit: mm

⁴ FOV, field of view, consists of vertical angle and horizontal angle.

Product datasheet V1.2.1

COMMUNICATION INTERFACE

Parameters	UART/RS485/RS232
Baud rate	115200
Data bit	8
Stop bit	1
Checksum bit	N/A

Parameters	CAN	
Baud rate	1000kbps	
Data bit	0x3003	
Stop bit 0x3		
Frame format	Standard frame ^₅	

北 醒 Benewake

CONFIGURABLE PARAMETERS

Configurable parameters	Description	Default setting
Frame rate Output frame rate could be configured by related command, range 1~1000Hz6		100Hz
Communication	UART/CAN can be switched with command	UART
interfaces	RS485/RS232 can be switched with command	RS485
Baud rate	a) Serial port baud rate could be customizedb) CAN port baud rate could be customized, CAN IDcould be modified	/
Restore default	Restore default TF03-100 can be restored to the factory settings	
Save configuration	After defining the configuration parameters, you can send the corresponding command to choose to save the configuration permanently	/

Table 1 Configurable parameters example

Note: for more configurable parameters and instructions, please refer to the user manual.

⁵ Please check Product manual for detailed information.

⁶ The highest frame rate can be customized to 10KHz, please contact us for detailed information.

Product datasheet V1.2.1



WIRING

Since the product upgrade in Aug. 2020, TF03's wiring has also been upgraded.

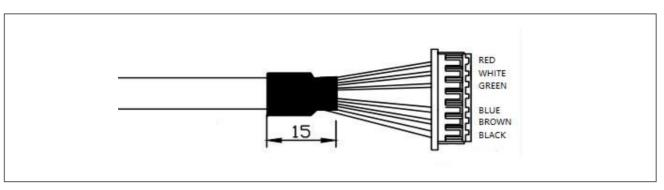


Figure 2 Wiring of new version TF03-100

Below is new version TF03's pin definition and function description.

No.	Color	Standard version		RS485 version	
		PIN definition	Function	PIN definition	Function
1	Red	VCC	Power supply	VCC	Power supply
2	White	CAN_L	CAN_L	RS485-B/RS232-RX	RS485-B/RS232 receive
3	Green	CAN_H	CAN_H	RS485-A/RS232-TX	RS485-A/RS232 transport
4	/	1	/	1	/
5	Blue	UART_RX	UART receive	UART_RX	UART receive(debug) ⁷
6	Brown	UART_TX	UART transport	UART_TX	UART transport(debug)
7	Black	GND	Ground	GND	Ground

CERTIFICATIONS



Benewake (Beijing) Co., Ltd

Address: No.28, information road, Haidian District, Beijing

Phone: +86 010 5745 6983

Email: bw@benewake.com

Technical support: support@benewake.com

⁷ The UART interface of TF03-100 RS485 version is debugging interface. It cannot be used to read detection data.

Mouser Electronics

Authorized Distributor

Click to View Pricing, Inventory, Delivery & Lifecycle Information:

Seeed Studio: <u>101060004</u>