


SURFACE MOUNT SILICON TRIPLE ISOLATED HIGH VOLTAGE SCHOTTKY DIODE



FEATURES:

t_{rr}

- Meets Galvanic Isolation
- Requirements of IEEE 1394
- High Voltage (70V)



www.centralsemi.com

DESCRIPTION:

The CENTRAL SEMICONDUCTOR CMKD6263 contains three (3) galvanically isolated, high voltage Silicon Schottky diodes, epoxy molded in a SOT-363 surface mount package. This ULTRAmini™ device has been designed for fast switching applications requiring a low forward voltage drop.

MARKING CODE: K63

• Requires less board space than 3 individual diodes

5.0

Low Forward Voltage

MAXIMUM RATINGS: (T _A =25°C)	SYMBOL		UNITS
Peak Repetitive Reverse Voltage	V _{RRM}	70	V
Continuous Forward Current	١ _F	15	mA
Peak Forward Surge Current, tp=1.0s	IFSM	50	mA
Power Dissipation	PD	250	mW
Operating and Storage Junction Temperature	TJ, T _{stg}	-65 to +150	°C
Thermal Resistance	Θ_{JA}	500	°C/W

ELECTRICAL CHARACTERISTICS PER DIODE: (T _A =25°C unless otherwise noted)							
SYMBOL	TEST CONDITIONS	MIN	TYP	MAX	UNITS		
I _R	V _R =50V		10	200	nA		
BVR	I _R =10µA	70			V		
VF	I _F =1.0mA		395	410	mV		
CJ	V _R =0, f=1.0MHz			2.0	pF		

 $I_R=I_F=10mA$, $I_{rr}=1.0mA$, $R_L=100\Omega$

R5 (11-December 2015)

ns



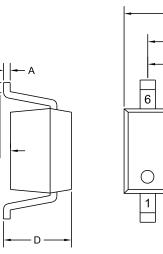


Н

R2

SURFACE MOUNT SILICON **TRIPLE ISOLATED** HIGH VOLTAGE SCHOTTKY DIODE

С-



• E -

G

5

2

κ

4

3

SOT-363 CASE - MECHANICAL OUTLINE

DIMENSIONS INCHES MILLIMETERS SYMBOL MIN MAX MIN MAX 0.004 0.010 0.10 0.25 А В 0.005 0.12 --С 0.000 0.004 0.00 0.10 0.031 0.043 0.80 1.10 D 0.071 0.087 2.20 Е 1.80 F 0.051 1.30 G 0.026 0.65 0.075 0.091 1.90 2.30 Н 0.043 0.055 1.10 1.40 0.006 0.012 0.15 0.30 Κ

SOT-363 (REV: R2)

D1 D2 D3 📥 0 2 1 LEAD CODE: 1) Anode D1

6

PIN CONFIGURATION

5

4

3

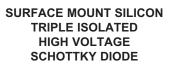
2) Anode D2 3) Anode D3 4) Cathode D3 5) Cathode D2 6) Cathode D1

MARKING CODE: K63

R5 (11-December 2015)

www.centralsemi.com







Leakage Current Forward Voltage 100,000 100 -T_A=125°C l_F, Forward Current (mA) I_R, Reverse Current (nA) 10,000 10 -Γ_Δ=125°C 1,000 TA=75°C T_A=25°C 100 0.1 T_A=25°C 10 0.01 T_A=-40°C 0.001 -1 0 400 500 600 700 800 900 1000 ò 10 20 30 40 50 60 70 100 200 300 V_R, Reverse Voltage (V) V_F, Forward Voltage (mV) Capacitance Forward Dynamic Impedance 10 1000 Z_D, Dynamic Impedance (Ohms) C, Capacitance (pF) 100 Ш T_A=25°C f=1.0MHz T_A=25℃ 0.1 10 + 0.1 10 100 10 100 IF, Forward Current (mA) V_R, Reverse Voltage (V)

TYPICAL ELECTRICAL CHARACTERISTICS

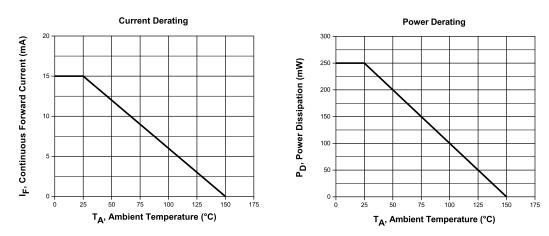
www.centralsemi.com

R5 (11-December 2015)





SURFACE MOUNT SILICON TRIPLE ISOLATED HIGH VOLTAGE SCHOTTKY DIODE



TYPICAL ELECTRICAL CHARACTERISTICS

www.centralsemi.com

R5 (11-December 2015)

OUTSTANDING SUPPORT AND SUPERIOR SERVICES

PRODUCT SUPPORT

Central's operations team provides the highest level of support to insure product is delivered on-time.

- Supply management (Customer portals)
- Inventory bonding
- Consolidated shipping options

DESIGNER SUPPORT/SERVICES

Central's applications engineering team is ready to discuss your design challenges. Just ask.

- Free guick ship samples (2nd day air)
- Online technical data and parametric search
- SPICE models
- Custom electrical curves
- · Environmental regulation compliance
- Customer specific screening
- · Up-screening capabilities

· Custom product packing

Custom bar coding for shipments

- Special wafer diffusions
- PbSn plating options
- Package details
- Application notes
- · Application and design sample kits
- · Custom product and package development

REQUESTING PRODUCT PLATING

- If requesting Tin/Lead plated devices, add the suffix "TIN/LEAD" to the part number when 1. ordering (example: 2N2222A TIN/LEAD).
- 2. If requesting Lead (Pb) Free plated devices, add the suffix " PBFREE" to the part number when ordering (example: 2N2222A PBFREE).

CONTACT US

Corporate Headquarters & Customer Support Team

Central Semiconductor Corp. 145 Adams Avenue Hauppauge, NY 11788 USA Main Tel: (631) 435-1110 Main Fax: (631) 435-1824 Support Team Fax: (631) 435-3388 www.centralsemi.com

Worldwide Field Representatives: www.centralsemi.com/wwreps

Worldwide Distributors: www.centralsemi.com/wwdistributors

For the latest version of Central Semiconductor's LIMITATIONS AND DAMAGES DISCLAIMER. which is part of Central's Standard Terms and Conditions of sale, visit: www.centralsemi.com/terms



Mouser Electronics

Authorized Distributor

Click to View Pricing, Inventory, Delivery & Lifecycle Information:

Central Semiconductor: CMKD6263 TR TIN/LEAD