

#### HSD9-B170

## Flat-Top Surface-Mount Photodiode

#### **Description**

The Broadcom<sup>®</sup> HSD9-B170 is a top-view photodiode that is available in the industry-standard 2.0 mm x 1.3 mm footprint. This robust and high-quality photodiode is versatile and easy to use.

It has a wide spectral range of sensitivity of 700 nm to 1100 nm with peak sensitivity at 940 nm. Coupled with its fast response time, this product is an ideal solution for a variety of applications in consumer and industrial segments, such as home appliances, light curtains, and smoke detectors.

This product comes with an angle of half sensitivity of ±75 degrees. It is built with black epoxy that filters off visible light, and this reduces unwanted noise from the visible light range. It is compatible with industry-standard automatic machine placement and IR reflow soldering.

#### **Features**

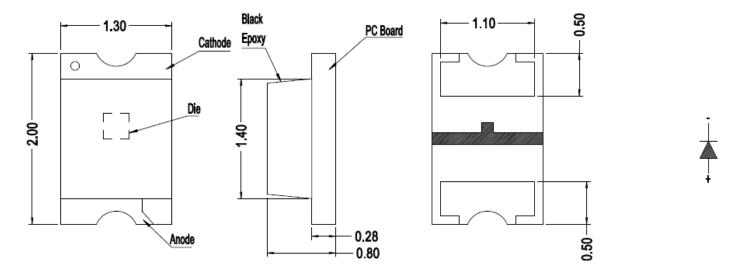
- Silicon photodiode
- 0805 footprint
- Black epoxy
- Wide spectral range of sensitivity of 700 nm to 1100 nm
- Peak sensitivity at 940 nm
- Angle of half sensitivity of ±75 degrees

#### **Applications**

- Office automation
- Smoke detectors
- Light curtains

**CAUTION!** This package is ESD sensitive per ANSI/ESDA/JEDEC JS-001. Please observe appropriate precautions during handling and processing. Refer to Application Note AN-1142 for additional details.

Figure 1: Package Drawing



#### NOTE:

- 1. All dimensions are in millimeters (mm).
- 2. Tolerance is  $\pm 0.10$  mm unless otherwise specified.

# **Absolute Maximum Ratings**

| Parameter                   | Rating      | Unit |
|-----------------------------|-------------|------|
| Reverse Voltage             | 30          | V    |
| Power Dissipation           | 150         | mW   |
| Operating Temperature Range | -40 to +85  | °C   |
| Storage Temperature Range   | -40 to +100 | °C   |

# Optical and Electrical Characteristics ( $T_A = 25$ °C)

|   | Value |      |      |      |   |
|---|-------|------|------|------|---|
| Parameter   | Min.  | Тур. | Max. | Unit | Test Condition  |
| Reverse Light Current, I <sub>ra</sub>            | 1.5   | 2.5  | _    | μA   | $E_e = 1 \text{ mW/cm}^2$ , $\lambda = 940 \text{ nm}$ , $V_R = 5V$ |
| Wavelength of Peak Sensitivity, $\lambda_{S max}$ | _     | 940  | _    | nm   | _   |
| Spectral Range of Sensitivity, λ <sub>0.1</sub>   | 700   | _    | 1100 | nm   | _   |
| Angle of Half Sensitivity, φ                      | _     | ±75  | _    | ٥    | _   |
| Reverse Dark Current, I <sub>ro</sub>             | _     | _    | 10   | nA   | $E_e = 0 \text{ mW/cm}^2, V_R = 10V$                                |
| Open Circuit Voltage, V <sub>OC</sub>             | _     | 420  | _    | mV   | $E_e = 1 \text{ mW/cm}^2$ , $\lambda = 940 \text{ nm}$              |
| Short Circuit Current, I <sub>SC</sub>            | _     | 2.5  | _    | μA   | $E_e = 1 \text{ mW/cm}^2, \lambda = 940 \text{ nm}$                 |
| Forward Voltage, V <sub>F</sub>                   | _     | 1.23 | _    | V    | I <sub>F</sub> = 100 mA   |
| Diode Capacitance, C <sub>o</sub>                 | _     | 3    | _    | pF   | $V_R = 0V$ , $E_e = 0$ mW/cm <sup>2</sup> , $f = 1$ MHz             |

Figure 2: Relative Sensitivity vs. Wavelength

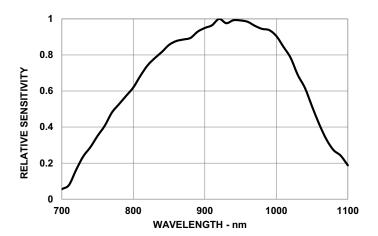


Figure 3: Relative Sensitivity vs. Angular Displacement

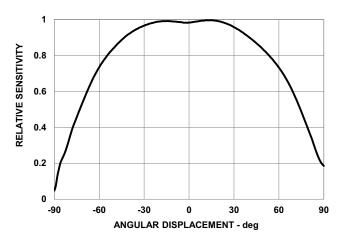


Figure 4: Reverse Light Current vs. Irradiance  $(V_r = 5V, \lambda = 940 \text{ nm})$ 

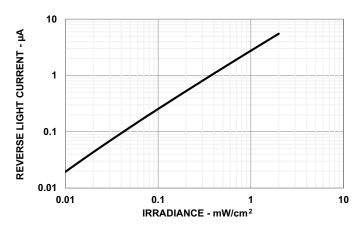


Figure 5: Reverse Dark Current vs. Reverse Voltage  $(E_e = 0 \text{ mW/cm}^2)$ 

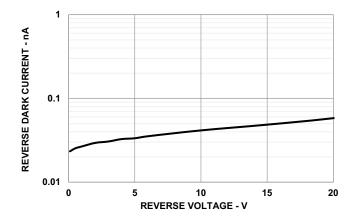


Figure 6: Reverse Dark Current vs. Ambient Temperature ( $V_R = 10V$ ,  $E_e = 0$  mW/cm<sup>2</sup>)

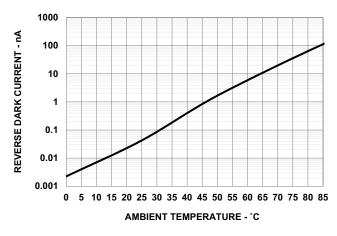


Figure 7: Diode Capacitance vs. Reverse Voltage (E<sub>e</sub> = 0 mW/cm<sup>2</sup>, f = 1 MHz)

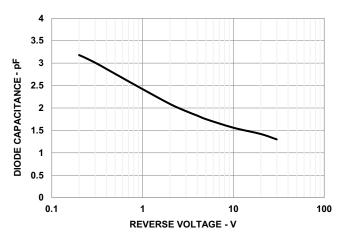


Figure 8: Recommended Soldering Land Pattern

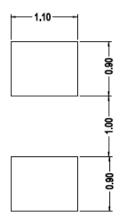
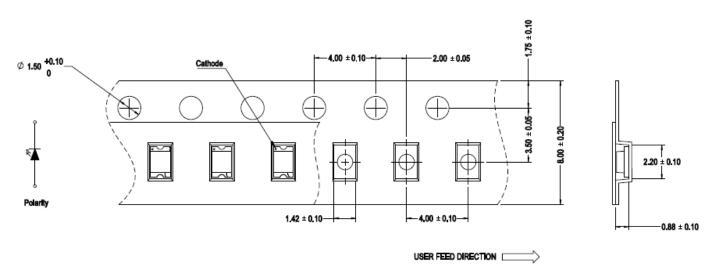
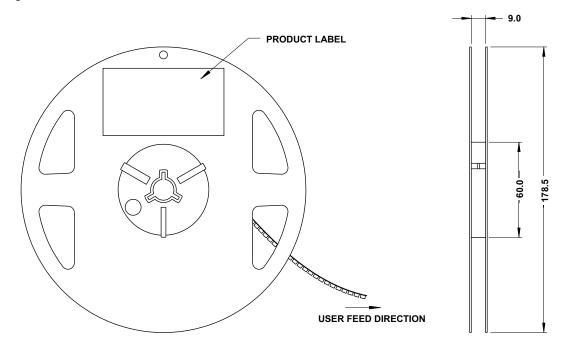


Figure 9: Carrier Tape Dimensions



**NOTE:** All dimensions in are millimeters (mm).

Figure 10: Reel Dimensions



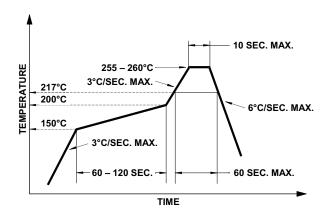
NOTE: All dimensions are in millimeters (mm).

### **Precautionary Notes**

#### Soldering

- Do not perform reflow soldering more than twice.
  Observe necessary precautions of handling moisture-sensitive devices as stated in the following section.
- Do not apply any pressure or force on the package during reflow and after reflow when the package is still hot.
- Use reflow soldering to solder the package. Use hand soldering only for rework if unavoidable, but it must be strictly controlled to following conditions:
  - Soldering iron tip temperature = 310°C maximum
  - Soldering duration = 2 seconds maximum
  - Number of cycles = 1 only
  - Power of soldering iron = 50W maximum
- Do not touch the package body with the soldering iron except for the soldering terminals, as it may cause damage to the package.
- Confirm beforehand whether the functionality and performance of the package is affected by soldering with hand soldering.

Figure 11: Recommended Lead-Free Reflow Soldering Profile



### **Handling Precautions**

This product has a Moisture Sensitive Level 3 rating per JEDEC J-STD-020. Refer to Broadcom Application Note 5305, *Handling Moisture-Sensitive Surface-Mount LEDs*, for additional details and a review of proper handling procedures.

#### Before use:

- An unopened moisture barrier bag (MBB) can be stored at <40°C/90% RH for 12 months. If the actual shelf life has exceeded 12 months and the Humidity Indicator Card (HIC) indicates that baking is not required, then it is safe to reflow the package per the original MSL rating.
- Do not open the MBB prior to assembly (for example, for IQC). If unavoidable, MBB must be properly resealed with fresh desiccant and HIC. The exposed duration must be taken in as floor life.
- Control after opening the MBB:
  - Read the HIC immediately upon opening of MBB.
  - Keep the LEDs at <30°/60% RH at all times, and complete all high temperature-related processes, including soldering, curing, or rework within 168 hours.
- Control for unfinished reel:
  - Store unused package in a sealed MBB with desiccant or a desiccator at <5% RH.
- Control of assembled boards:
  - If the PCB soldered with the package is to be subjected to other high-temperature processes, store the PCB in a sealed MBB with desiccant or desiccator at <5% RH to ensure that all have not exceeded their floor life of 168 hours.
- Baking is required if:
  - The HIC indicator indicates a change in color for 10% and 5%, as stated on the HIC.
  - The package is exposed to conditions of >30°C/60% RH at any time.
  - The package's floor life exceeded 168 hours.

The recommended baking condition is  $60^{\circ}\text{C} \pm 5^{\circ}\text{C}$  for 20 hours.

Baking can only be done once.

### **Application Precautions**

If the package is intended to be used in a harsh or an outdoor environment, protect the package against damages caused by rain water, water, dust, oil, corrosive gases, external mechanical stresses, and so on.

#### **Disclaimer**

Broadcom's products and software are not specifically designed, manufactured, or authorized for sale as parts, components, or assemblies for the planning, construction, maintenance, or direct operation of a nuclear facility or for use in medical devices or applications. The customer is solely responsible, and waives all rights to make claims against Broadcom or its suppliers, for all loss, damage, expense, or liability in connection with such use.

Copyright © 2023 Broadcom. All Rights Reserved. The term "Broadcom" refers to Broadcom Inc. and/or its subsidiaries. For more information, go to <a href="https://www.broadcom.com">www.broadcom.com</a>. All trademarks, trade names, service marks, and logos referenced herein belong to their respective companies.

Broadcom reserves the right to make changes without further notice to any products or data herein to improve reliability, function, or design. Information furnished by Broadcom is believed to be accurate and reliable. However, Broadcom does not assume any liability arising out of the application or use of this information, nor the application or use of any product or circuit described herein, neither does it convey any license under its patent rights nor the rights of others.







# **Mouser Electronics**

**Authorized Distributor** 

Click to View Pricing, Inventory, Delivery & Lifecycle Information:

**Broadcom Limited:** 

HSD9-B170