

MODEL: UJ40-C-H-G-SMT-P24-TR | DESCRIPTION: USB RECEPTACLE

FEATURES

- USB Type C receptacle
- USB 4.0
- 40 Gbit/s data transfer speed
- reflow solder compatible
- tape & reel packaging

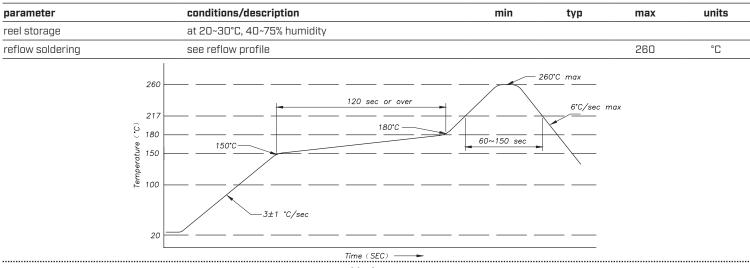


ROHS

SPECIFICATIONS

parameter	conditions/description	min	typ	max	units
USB standard	USB 4.0				
rated input voltage				48	Vdc
rated input current	as per EIA-364-70, Method B power pins collectively (A1, A4, A9, A12, B1, B4, B9, B12) VCONN pins individually (A5, B5) all other signal pins individually			5.0 1.25 0.25	A A A
contact resistance ¹	between terminals and mating plug			40	mΩ
insulation resistance	at 100 Vdc between adjacent contacts	100			MΩ
voltage withstand	between adjacent contacts for 1 minute	100			Vac
insertion force	at a rate of 30 cycles/min	5		20	N
withdrawal force	at a rate of 30 cycles/min	8		20	N
life	at a rate of 500 cycles per hour		10,000		cycles
operating temperature		-25		85	°C
flammability rating	UL94V-0				
RoHS	yes				
Note: 1. When measured at 20 m	/ / 100 mA.				

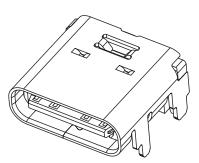
SOLDERABILITY



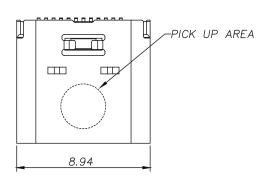
cuidevices.com

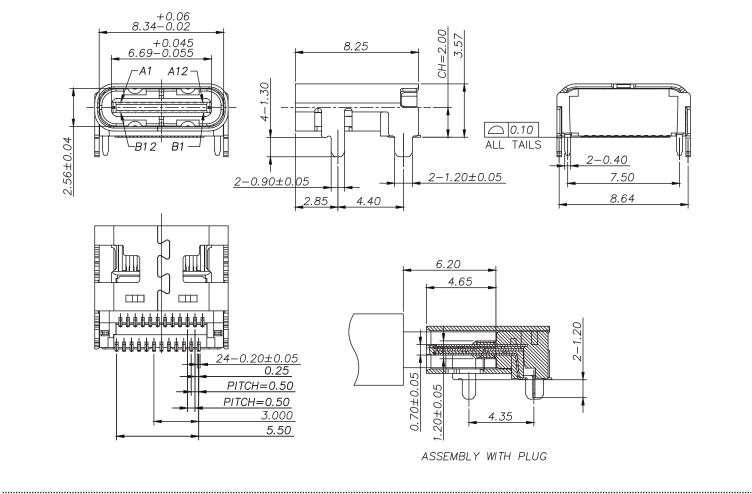
MECHANICAL DRAWING

units: mm tolerance: X.X ±0.30 mm X.XX ±0.20 mm X.XXX ±0.10 mm unless otherwise specified



DESCRIPTION	MATERIAL	PLATING/COLOR
housing	LCP (UL94V-0)	black
contact	C1815	contact area: 3 µ" gold over 50 µ" nickel solder area: 1 µ" gold over 50 µ" nickel
shell	stainless steel	30 µ" nickel
mid plate	stainless steel	80 µ" tin over 30 µ" nickel
EMI plate	stainless steel	50 µ" nickel

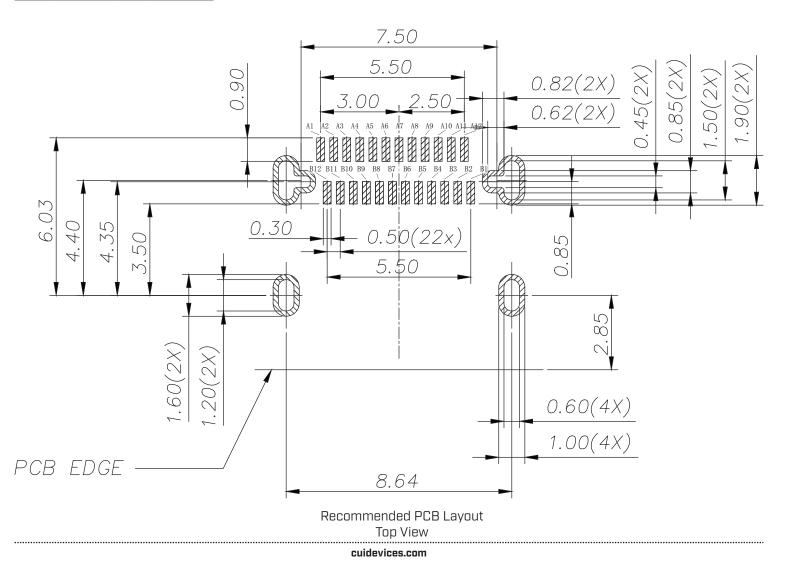




MECHANICAL DRAWING (CONTINUED)

units: mm PCB tolerance: ±0.05 mm PCB thickness: 1.20 mm

	PIN CONNECTIONS						
PIN	SIGNAL NAME	PIN	SIGNAL NAME				
A1	GND	B12	GND				
A2	TXp1	B11	RXp1				
AЗ	TXn1	B10	RXn1				
A4	VBUS	B9	VBUS				
A5	CC1	B8	SBU2				
A6	Dp1	B7	Dn2				
A7	Dn1	B6	Dp2				
A8	SBU1	B5	CC2				
A9	VBUS	B4	VBUS				
A10	RXn2	B3	TXn2				
A11	RXp2	B2	TXp2				
A12	GND	B1	GND				

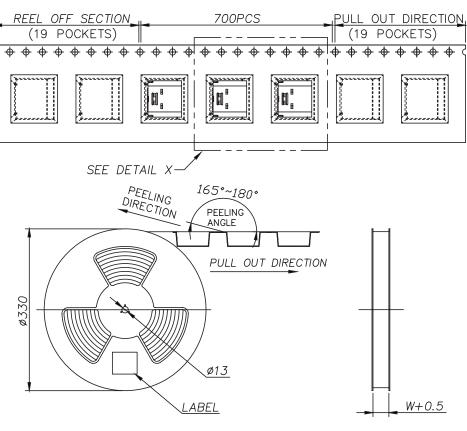


PACKAGING

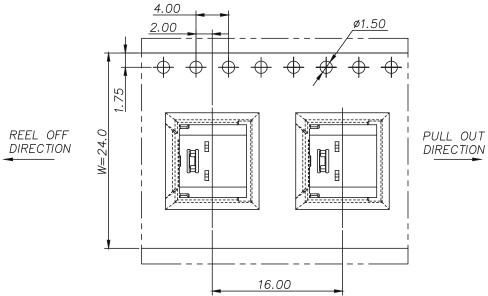
.....

units: mm

Reel Size: Ø330 mm Reel QTY: 700 pcs per reel Carton Size: 340 x 340 x 320 mm Carton QTY: 7,000 pcs



DETAIL X



REVISION HISTORY

rev.	description	date
1.0	initial release	07/25/2024

The revision history provided is for informational purposes only and is believed to be accurate.

CUI Devices offers a one (1) year limited warranty. Complete warranty information is listed on our website.



CUI Devices reserves the right to make changes to the product at any time without notice. Information provided by CUI Devices is believed to be accurate and reliable. However, no responsibility is assumed by CUI Devices for its use, nor for any infringements of patents or other rights of third parties which may result from its use.

CUI Devices products are not authorized or warranted for use as critical components in equipment that requires an extremely high level of reliability. A critical component is any component of a life support device or system whose failure to perform can be reasonably expected to cause the failure of the life support device or system, or to affect its safety or effectiveness.

Mouser Electronics

Authorized Distributor

Click to View Pricing, Inventory, Delivery & Lifecycle Information:

CUI Devices:

UJ40-C-H-G-SMT-P24-TR