

date 08/11/2022

page 1 of 3

SERIES: TBP04R2-500 | DESCRIPTION: TERMINAL BLOCK

FEATURES

- 2~24 poles
- · vertical orientation
- 5.0 mm pitch
- UL and CE safety approvals






SPECIFICATIONS

parameter	conditions/description	min	typ	max	units
rated voltage (per contact)	UL IEC			300	V
	IEU			400	V
rated current (per contact)	UL			15	Α
rated current (per contact)	IEC			10	Α
withstanding voltage	for 1 minute		1600		Vac
surge voltage				4000	V
contact resistance				20	mΩ
insulation resistance	at 500 Vdc	500			Ω M
operating temperature		-40		105	°C
safety approvals	UL 1059, EN61984:2009				
flammability rating	UL94V-0				
RoHS	VBS				

SOLDERABILITY

parameter	conditions/description	min	typ	max	units
wave soldering	for maximum 5 seconds		250		°C

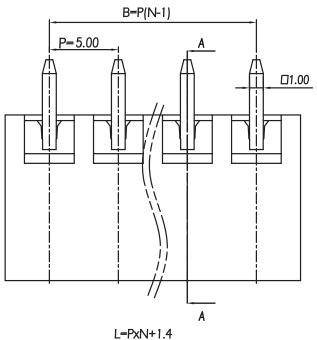
PART NUMBER KEY

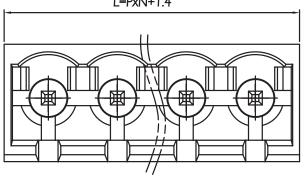


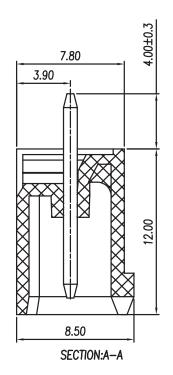
MECHANICAL DRAWING

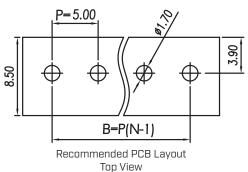
units: mm tolerance: $X \le 6.00$: ± 0.20 mm $6.00 < X \le 10.00$: ± 0.30 mm $10.00 < X \le 30.00$: ± 0.50 mm $30.00 < X \le 60.00$: ± 0.70 mm $60.00 < X \le 100.00$: ± 1.00 mm $100.00 < X \le 160.00$: ± 1.30 mm 100.00: ± 1.60 mm unless otherwise noted

DESCRIPTION	MATERIAL	PLATING/COLOR
housing	PA66 (UL94V-0)	
contacts	copper alloy	tin









	This series is constructed of single piece modules where L is the total length, P is the pitch, and N is the number of poles.											
N	02	03	04	05	06	07	08	09	10	11	12	13
L	11.40	16.40	21.40	26.40	31.40	36.40	41.40	46.40	51.40	56.40	61.40	66.40
В	5.00	10.00	15.00	20.00	25.00	30.00	35.00	40.00	45.00	50.00	55.00	60.00
N	14	15	16	17	18	19	20	21	22	23	24	
L	71.40	76.40	81.40	86.40	91.40	96.40	101.40	106.40	111.40	116.40	121.40	
В	65.00	70.00	75.00	80.00	85.00	90.00	95.00	100.00	105.00	110.00	115.00	

Additional Resources: Product Page | 3D Model | PCB Footprint

CUI DEVICES | SERIES: TBP04R2-500 | DESCRIPTION: TERMINAL BLOCK

date 08/11/2022 | **page** 3 of 3

REVISION HISTORY

rev.	description	date
1.0	initial release	10/07/2021
1.01	logo, datasheet style update	08/11/2022

The revision history provided is for informational purposes only and is believed to be accurate.



CUI Devices offers a one (1) year limited warranty. Complete warranty information is listed on our website.

CUI Devices reserves the right to make changes to the product at any time without notice. Information provided by CUI Devices is believed to be accurate and reliable. However, no responsibility is assumed by CUI Devices for its use, nor for any infringements of patents or other rights of third parties which may result from its use.

CUI Devices products are not authorized or warranted for use as critical components in equipment that requires an extremely high level of reliability. A critical component is any component of a life support device or system whose failure to perform can be reasonably expected to cause the failure of the life support device or system, or to affect its safety or effectiveness.

Mouser Electronics

Authorized Distributor

Click to View Pricing, Inventory, Delivery & Lifecycle Information:

CUI Devices:

TBP04R2-500-07BE TBP04R2-500-12GR TBP04R2-500-06GR TBP04R2-500-04GR TBP04R2-500-08BE

TBP04R2-500-11GR TBP04R2-500-08GR TBP04R2-500-11BE TBP04R2-500-04BE TBP04R2-500-02GR

TBP04R2-500-09GR TBP04R2-500-10BE TBP04R2-500-02BE TBP04R2-500-09BE TBP04R2-500-10GR TBP04R2-500-03BE TBP04R2-500-05GR TBP04R2-500-07GR TBP04R2-500-12BE TBP04R2-500-06BE TBP04R2-500-05BE TBP04R2-500-03BE TBP04R2-500-03GR