

## SERIES: TBL-0015-750 | DESCRIPTION: TERMINAL BLOCK

#### FEATURES

- 1~6 poles
- 7.50 mm pitch
- blue, green, red, white & yellow options
- UL safety approval



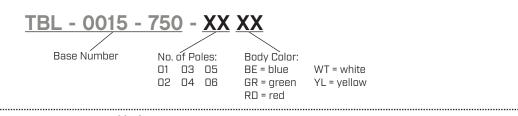
# ROHS CAUS CE

### **SPECIFICATIONS**

parameter	conditions/description	min	typ	max	units
rated voltage (UL)	Use Group: B (1P/XP models) C (1P/XP models) D (1P/XP models)			300/600 -/600 300/600	V V V
rated current (UL)	Use Group: B (1P/XP models) C (1P/XP models) D (1P/XP models)			40/40 -/40 10/5	A A A
rated voltage (IEC)	Overvoltage Category/Pollution Degree: III/3 (1P/XP models) III/2 (1P/XP models) II/2 (1P/XP models)			630/800 1,000/1,000 1,000/1,000	V V V
rated current (IEC)	Overvoltage Category/Pollution Degree: III/3 (1P/XP models) III/2 (1P/XP models) II/2 (1P/XP models)			41/41 41/41 41/41	A A A
withstanding voltage	for 1 minute (1 pole model) for 1 mintue (all other pole models)		1,600 2,200		Vac Vac
surge voltage	1 pole model all other pole models			6,000 8,000	V V
contact resistance				20	mΩ
insulation resistance	at 500 Vdc	500			MΩ
operating temperature		-40		105	°C
safety approvals	UL 1059 certified, IEC 60947-7-4 compliant				
flammability rating	UL94V-0				
wave soldering	for maximum 5 seconds		260		°C
RoHS	yes .				

#### PART NUMBER KEY

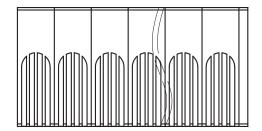
.....

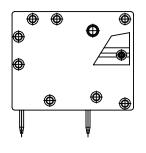


#### **MECHANICAL DRAWING**

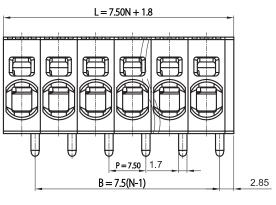
units: mm tolerance: X<6.00: ±0.20 mm 6.00<X<10.00: ±0.30 mm 10.00<X<30.00: ±0.50 mm 30.00<X<60.00: ±0.70 mm 60.00<X<100.00: ±1.00 mm 100.00<X<160.00: ±1.30 mm X>160.00: ±1.60 mm unless otherwise noted

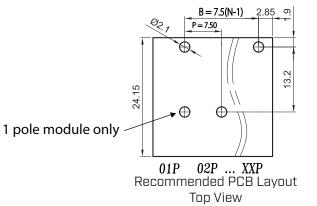
DESCRIPTION	MATERIAL	PLATING/COLOR
housing	PA66 (UL94V-0)	
contacts	copper alloy	tin





.....





		-	24	.15	-	
19.6	k i		•	−⊕−	<del>D</del> D D D D D	
1	,	4.6±0.3		13.2		0.8

WIRE ASSEMBLY			
	UL	IEC	
Wire Range (solid/flexible)	24~8 AWG	0.2~10 mm²/ 0.2~6 mm²	
Strip Length	15 mm		

This series is constructed of 1 pole modules where L is the total length, P is the pitch, and N is the number of poles.						
N	01	02	03	04	05	06
L	9.30	16.80	24.30	31.80	39.30	46.80
В	-	7.50	15.00	22.50	30.00	37.50

#### **REVISION HISTORY**

rev.	description	date
1.0	initial release	03/18/2024

The revision history provided is for informational purposes only and is believed to be accurate.

CUI Devices offers a one (1) year limited warranty. Complete warranty information is listed on our website.



CUI Devices reserves the right to make changes to the product at any time without notice. Information provided by CUI Devices is believed to be accurate and reliable. However, no responsibility is assumed by CUI Devices for its use, nor for any infringements of patents or other rights of third parties which may result from its use.

CUI Devices products are not authorized or warranted for use as critical components in equipment that requires an extremely high level of reliability. A critical component is any component of a life support device or system whose failure to perform can be reasonably expected to cause the failure of the life support device or system, or to affect its safety or effectiveness.

## **Mouser Electronics**

Authorized Distributor

Click to View Pricing, Inventory, Delivery & Lifecycle Information:

CUI Devices:

TBL-0015-750-06GR