

date 04/03/2023

page 1 of 4

### MODEL: SJ-3506-SMT-TR | DESCRIPTION: MID MOUNT AUDIO JACK

#### **FEATURES**

- · mid mount for low profile applications
- shielded
- two switch configuration, one normally open, one isolated and normally closed





#### **SPECIFICATIONS**

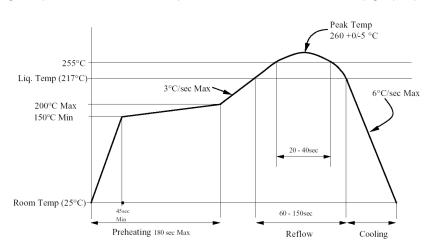
parameter	conditions/description	min	typ	max	units
rated input voltage			12		Vdc
rated input current				1	А
contact resistance	between terminal and mating plug between terminal in a closed circuit			100 50	mΩ
insulation resistance	at 500 Vdc	100			МΩ
voltage withstand	for 1 minute			500	Vac
insertion/withdrawal force		0.3		3	kg
operating temperature		-25		85	°C
life	for 1 minute	5,000		cycles	
flammability rating	UL94V-D				
RoHS	Ves				

#### **SOLDERABILITY**

Note:

parameter	conditions/description	min	typ	max	units
reel storage	5~25°C, 20~75% humidity				
reflow soldering	see reflow profile	255	260		°C

1. CUI Devices recommends usage of the product within 24 hours after T6R is opened. After 24 hours, CUI Devices recommends drying the parts prior to use.



PLATING/COLOR

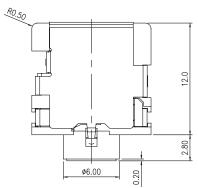
### **MECHANICAL DRAWING**

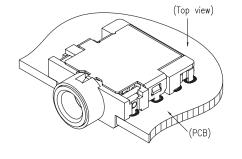
units: mm tolerance: X.X ±0.3 mm X.XX ±0.25 mm X.XXX ±0.20 mm PCB: ±0.05 mm unless otherwise specified

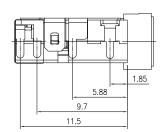
	terminal 1	phosphor bronze t=0.20	silver over nickel
	terminal 2	beryllium bronze t=0.20	silver over nickel
	terminal 3	beryllium bronze t=0.20	silver over nickel
	terminal 4	phosphor bronze t=0.25	silver over nickel
	terminal 5	phosphor bronze t=0.20	silver over nickel
	terminal 6	brass t=0.20	silver over nickel
	shield	phosphor bronze t=0.20	nickel
	bushing	copper alloy	nickel
	housing	PA10T (UL94V-0)	black
	mylar	teflon t=0.05	

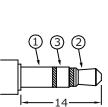
DESCRIPTION

MATERIAL









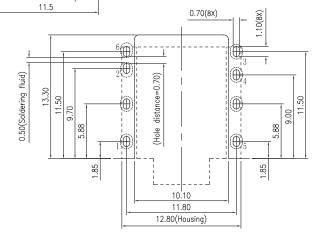
Ø3.5 MATING PLUG

Model No.	SJ-3506-SMT-TR	
Schematic	SHIELDING  1  2  6  3  4  5  5	
PIN		
1	sleeve	
2	tip	
3	ring	
4	isolated ring	
5	isolated ring switch (N-O)	
6	tip switch	

4.85

11.8

4.80



0.25

0.20

Recommended PCB Layout Top View

.55

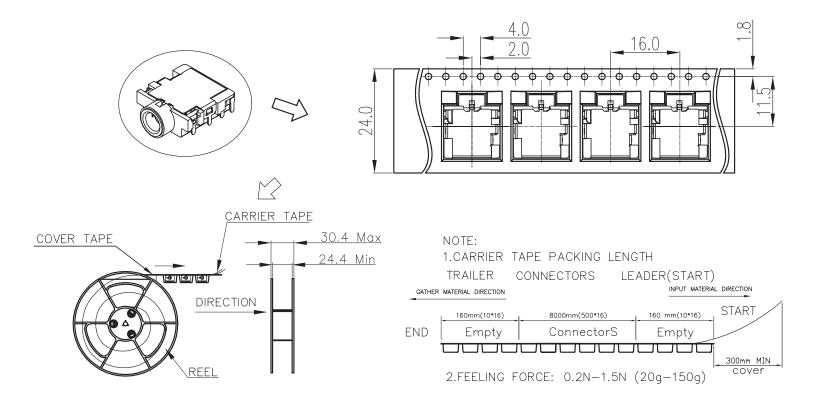
1.85

9.0

### **PACKAGING**

units: mm

Reel Size: Ø330 mm Reel QTY: 500 pcs per reel



#### **REVISION HISTORY**

rev.	description	date	
1.0	initial release	06/28/2011	
1.01	added TR package option, updated schematic	11/28/2012	
1.02	added storage and drying conditions, and tape and reel packaging details	02/23/2018	
1.03	brand update	10/08/2019	
1.04	product reengineered for improved manufacturability and production yield, see PCN for details	04/03/2023	

The revision history provided is for informational purposes only and is believed to be accurate.



CUI Devices offers a one (1) year limited warranty. Complete warranty information is listed on our website.

CUI Devices reserves the right to make changes to the product at any time without notice. Information provided by CUI Devices is believed to be accurate and reliable. However, no responsibility is assumed by CUI Devices for its use, nor for any infringements of patents or other rights of third parties which may result from its use.

CUI Devices products are not authorized or warranted for use as critical components in equipment that requires an extremely high level of reliability. A critical component is any component of a life support device or system whose failure to perform can be reasonably expected to cause the failure of the life support device or system, or to affect its safety or effectiveness.

# **Mouser Electronics**

**Authorized Distributor** 

Click to View Pricing, Inventory, Delivery & Lifecycle Information:

## **CUI Devices**:

SJ-3506-SMT-TR