

**date** 06/12/2024

page 1 of 4

## SERIES: SJ3-3508X | DESCRIPTION: AUDIO JACK

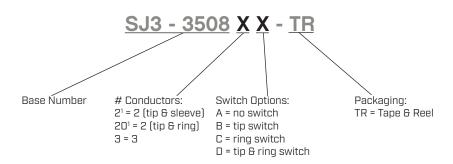
#### **FEATURES**

- 3.5 mm audio jack
- through hole
- tape & reel packaging
- multiple switch variations





### **PART NUMBER KEY**



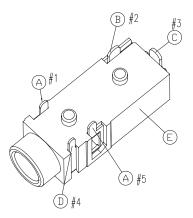
Note: 1. 2 conductor option only available with tip switch

#### **SPECIFICATIONS**

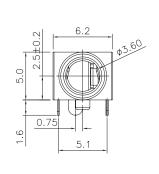
| parameter                  | conditions/description | min | typ   | max | units  |
|----------------------------|------------------------|-----|-------|-----|--------|
| rated input voltage        |                        |     | 12    |     | Vdc    |
| rated input current        |                        |     |       | 1   | А      |
| contact resistance         |                        |     |       | 30  | mΩ     |
| insulation resistance      | at 500 Vdc             | 100 |       |     | МΩ     |
| voltage withstand          | for 1 minute           |     |       | 500 | Vac    |
| insertion/withdrawal force |                        | 0.3 |       | 3   | kg     |
| operating temperature      |                        | -25 |       | 85  | °C     |
| life                       |                        |     | 5,000 |     | cycles |
| flammability rating        | UL94V-0                |     |       |     |        |
| RoHS                       | yes                    |     |       |     |        |

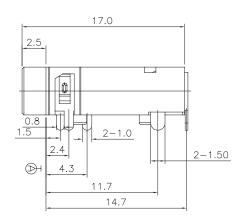
# **MECHANICAL DRAWING**

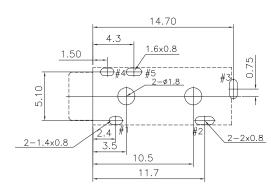
units: mm tolerance: X.X ±0.30 mm X.XX ±0.20 mm X.XXX ±0.15 mm PCB: ±0.05 mm unless otherwise specified

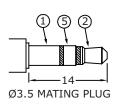


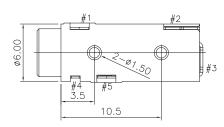
| ITEM | DESCRIPTION    | MATERIAL        | PLATING/COLOR             |
|------|----------------|-----------------|---------------------------|
| А    | terminal 1 & 5 | phosphor bronze | gold flash over<br>nickel |
| В    | terminal 2     | phosphor bronze | gold flash over<br>nickel |
| С    | terminal 3     | brass           | gold flash over<br>nickel |
| D    | terminal 4     | brass           | gold flash over<br>nickel |
| Е    | housing        | PA10T (UL94V-0) | black                     |
|      |                |                 |                           |











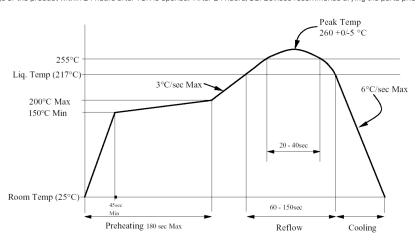
| Recommended PCB Layout |  |  |  |
|------------------------|--|--|--|
| Top View               |  |  |  |

| Model No. | SJ3-35082B-TR     | SJ3-350820B-TR | SJ3-35083A-TR | SJ3-35083B-TR            | SJ3-35083C-TR | SJ3-35083D-TR              |
|-----------|-------------------|----------------|---------------|--------------------------|---------------|----------------------------|
| Schematic | 0 1<br>0 2<br>0 3 | 0 2<br>0 3     | 0 1<br>0 2    | 0 1<br>0 2<br>0 3<br>0 5 | 0102          | 01<br>02<br>03<br>04<br>05 |
| PIN       |                   |                |               |                          |               |                            |
| 1         | sleeve            | NP             | sleeve        | sleeve                   | sleeve        | sleeve                     |
| 2         | tip               | tip            | tip           | tip                      | tip           | tip                        |
| 3         | tip switch        | tip switch     | NP            | tip switch               | NP            | tip switch                 |
| 4         | NP                | NP             | NP            | NP                       | ring switch   | ring switch                |
| 5         | NP                | ring           | ring          | ring                     | ring          | ring                       |

### **SOLDERABILITY**

| parameter        | conditions/description  | min | typ | max | units |
|------------------|-------------------------|-----|-----|-----|-------|
| reel storage     | 5~25°C, 20~75% humidity |     |     |     |       |
| reflow soldering | see reflow profile      | 255 | 260 |     | °C    |

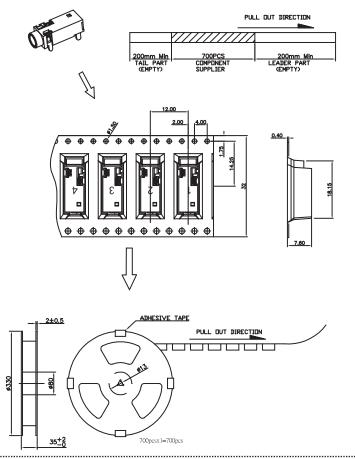
Note: 2. CUI Devices recommends usage of the product within 24 hours after T&R is opened. After 24 hours, CUI Devices recommends drying the parts prior to use.



#### **PACKAGING**

units: mm

Reel Size: Ø330 mm Reel QTY: 700 pcs per reel



#### **REVISION HISTORY**

| rev. | description     | date       |
|------|-----------------|------------|
| 1.0  | initial release | 06/12/2024 |

The revision history provided is for informational purposes only and is believed to be accurate.



CUI Devices offers a one (1) year limited warranty. Complete warranty information is listed on our website.

CUI Devices reserves the right to make changes to the product at any time without notice. Information provided by CUI Devices is believed to be accurate and reliable. However, no responsibility is assumed by CUI Devices for its use, nor for any infringements of patents or other rights of third parties which may result from its use.

CUI Devices products are not authorized or warranted for use as critical components in equipment that requires an extremely high level of reliability. A critical component is any component of a life support device or system whose failure to perform can be reasonably expected to cause the failure of the life support device or system, or to affect its safety or effectiveness.

# **Mouser Electronics**

**Authorized Distributor** 

Click to View Pricing, Inventory, Delivery & Lifecycle Information:

## **CUI Devices**:

SJ3-35082B-TR SJ3-35083D-TR SJ3-350820B-TR SJ3-35083A-TR SJ3-35083C-TR SJ3-35083B-TR