

**date** 06/07/2023

page 1 of 4

### MODEL: SJ2-35364B-SMT-TR | DESCRIPTION: AUDIO JACK

#### **FEATURES**

- · tip switch
- low profile design
- reflow solder compatible
- surface mount
- suitable for medical applications





#### **SPECIFICATIONS**

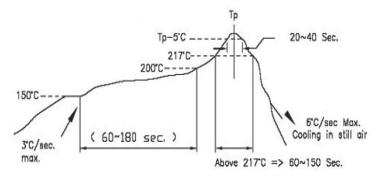
parameter	conditions/description	min	typ	max	units
rated input voltage			12		Vdc
rated input current				1	А
contact resistance	between terminal and mating plug between terminal in a closed circuit			50 30	$m\Omega$
insulation resistance	at 500 Vdc	100			MΩ
voltage withstand	for 1 minute			500	Vac
insertion/withdrawal force		0.3		3	kg
operating temperature		-25		85	°C
life	at a rate of 24 cycles/minute	5,000		cycles	
flammability rating	UL94V-O				
RoHS	Ves				

#### **SOLDERABILITY**

parameter	conditions/description	min	typ	max	units
reel storage	10~30°C, <70% humidity				°C
reflow soldering <sup>1</sup>	see reflow profile	255	260		°C
drying conditions <sup>2</sup>	parts in reel: bake at 110°C for 4 hours parts removed from reel: bake at 110°C for 4 hours				

Note:

- 1. CUI Devices recommends to solder within 72 hours from opening vacuum packaging at a temperature <30°C & relative humidity <60%.
- When exceeding floor life by >240 hours.



- \* Time 25°C to Peak Temp. --- 8 Minutes Max.
- \* Time within 5°C of Actual Peak Temp. -- 20~40 Seconds

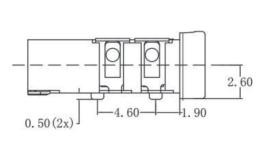
.....

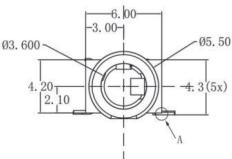
### **MECHANICAL DRAWING**

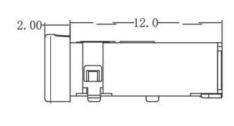
units: mm tolerance: X.X ±0.20 mm X.XX ±0.10 mm X.XXX ±0.050 mm PCB: ±0.05 mm

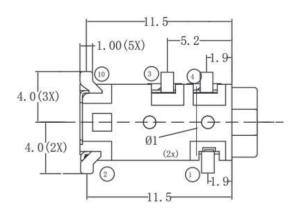


DESCRIPTION	MATERIAL	PLATING/COLOR
terminal 1	copper alloy	silver
terminal 2	copper alloy	silver
terminal 3	copper alloy	silver
terminal 4	copper alloy	silver
terminal 10	copper alloy	silver
housing	PA10T (UL94V-0)	black

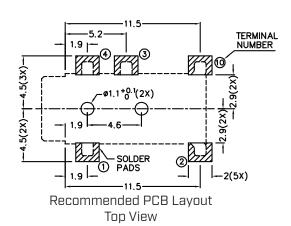


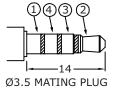










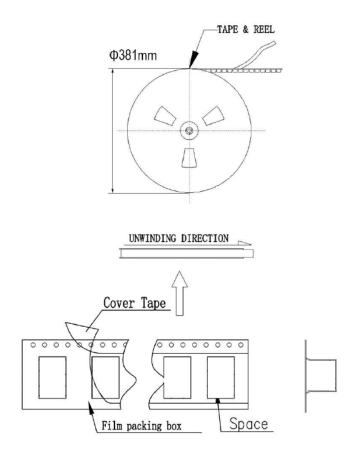


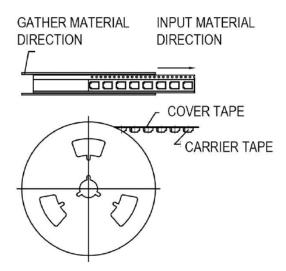
Model No.	SJ2-35364B-SMT-TR	
Schematic	0 1 0 4 0 3 0 3 0 10 0 2	
PIN		
1	sleeve	
2	tip	
3	ring 1	
4	ring 2	
10	tip switch	

### **PACKAGING**

units: mm

Reel Size: Ø381 mm Reel QTY: 850 pcs per reel





Additional Resources: Product Page | 3D Model | PCB Footprint

CUI DEVICES | MODEL: SJ2-35364B-SMT-TR | DESCRIPTION: AUDIO JACK

**date** 06/07/2023 | **page** 4 of 4

#### **REVISION HISTORY**

rev.	description	date
1.0	initial release	12/12/2016
1.01	added storage and drying conditions	06/23/2017
1.02	brand update	10/14/2019
1.03	product reengineered for improved manufacturability and production yield, see PCN for details	06/07/2023

The revision history provided is for informational purposes only and is believed to be accurate.



CUI Devices offers a one (1) year limited warranty. Complete warranty information is listed on our website.

CUI Devices reserves the right to make changes to the product at any time without notice. Information provided by CUI Devices is believed to be accurate and reliable. However, no responsibility is assumed by CUI Devices for its use, nor for any infringements of patents or other rights of third parties which may result from its use.

CUI Devices products are not authorized or warranted for use as critical components in equipment that requires an extremely high level of reliability. A critical component is any component of a life support device or system whose failure to perform can be reasonably expected to cause the failure of the life support device or system, or to affect its safety or effectiveness.

# **Mouser Electronics**

**Authorized Distributor** 

Click to View Pricing, Inventory, Delivery & Lifecycle Information:

## **CUI Devices**:

SJ2-35364B-SMT-TR