

Additional Resources: Product Page

date 08/18/2022

page 1 of 4

SERIES: SJ2-2597X-SMT | DESCRIPTION: AUDIO JACK

FEATURES

- · gold flash terminal plating
- multiple switch configurations
- · low profile design
- reflow solder compatible





PART NUMBER KEY

Base Number

SJ2 - 2597 X X # Conductors: Switch Options Package Style: Packaging: A* = no switch SMT = surface mount TR = Tape & Reel

B = tip switch = ring switch D* = tip & ring switch

Notes:

*Discontinued models SJ2-25974D-SMT-TR, SJ2-25974C-SMT-TR & SJ2-25974A-SMT-TR

4 = 4

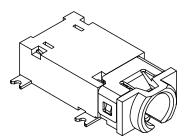
SPECIFICATIONS

parameter	conditions/description	min	typ	max	units
rated input voltage			12		Vdc
rated input current				1	А
contact resistance ¹	between terminal and mating plug between terminal in a closed circuit			50 30	$m\Omega$
insulation resistance	at 500 Vdc	100			МΩ
voltage withstand	for 1 minute			500	Vac
nsertion/withdrawal force		0.3		3	kg
operating temperature		-25		85	°C
life	at a rate of 24 cycles/minute		5,000		cycles
flammability rating	UL94V-O				
RoHS	yes				

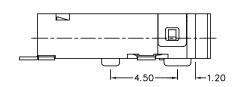
When measured at a current of less than 100 mA/1 kHz
 All specifications measured at 10-35°C, humidity at 45-85%, under standard atmospheric pressure, unless otherwise noted.

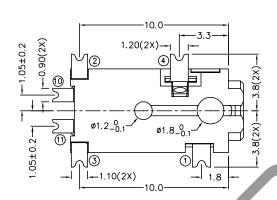
MECHANICAL DRAWING

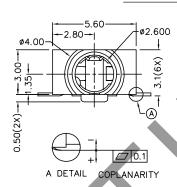
units: mm tolerance: X.X ±0.2 mm X.XX ±0.10 mm X.XXX ±0.050 mm PCB: ±0.05 mm

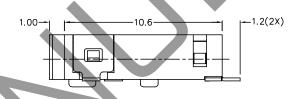


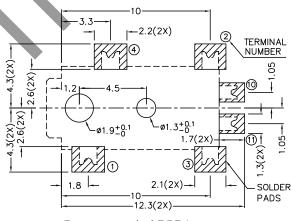
	MATERIAL	PLATING
terminal 1	copper alloy	gold flash
terminal 2	beryllium copper	gold flash
terminal 3	beryllium copper	gold flash
terminal 4	copper alloy	gold flash
terminal 10	copper alloy	gold flash
terminal 11	copper alloy	gold flash
plastic	PA10T	



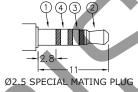








Recommended PCB Layout Top View



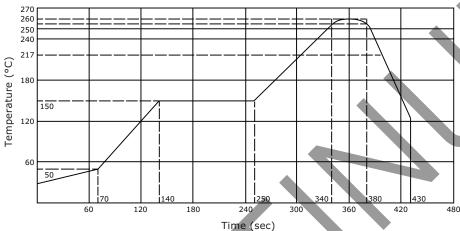
Model No.	SJ2-25974A-SMT	SJ2-25974B-SMT	SJ2-25974C-SMT	SJ2-25974D-SMT	
Schematic	01 04 03 02	01 04 03 010 010	01 04 03 011 02	01 04 03 011 010 02	
PIN					
1	sleeve	sleeve	sleeve	sleeve	
2	tip	tip	tip	tip	
3	ring 1	ring 1	ring 1	ring 1	
4	ring 2	ring 2	ring 2	ring 2	
10	NP	tip switch	NP	tip switch	
11	NP	NP	ring 1 switch	ring 1 switch	

SOLDERABILITY

parameter	conditions/description	min	typ	max	units
reel storage	at relative humidity <80%			40	°C
reflow soldering ¹	see reflow profile	255	260	265	°C
drying conditions ²	parts in reel: bake at 40°C ±5°C for 72 hours parts removed from reel: bake at 40°C ±5°C for 10 hours				

Note:

- 1. Must reflow solder within 72 hours from opening vacuum packaging at a temperature <30°C & relative humidity <60%.
 2. When exceeding floor life by >72 hours.



PACKAGING

units: mm Reel Size: Ø330 mm Reel QTY: 1,250 pcs per reel INPUT MATERIAL GATHER MATERIAL DIRECTION DIRECTION ø330±5 T T TOTAL BEREARDERS () SEARCHARD ្នាងក្នុង COVER TAPE 24 ± 0.3 CARRIER TAPE ·B-A: Empty 160 mm min. a [] B: Empty 100 mm min. C: Cover 400 mm min. -LABEL PLASTIC REEL-COVER TAPE CARRIER TAPE LABEL REEL

REVISION HISTORY

rev.	description	date	
1.0	initial release	12/07/2016	
1.01	added storage and drying conditions	06/07/2017	
1.02	brand update	10/07/2019	
1.03	discontinued models SJ2-25974D-SMT-TR, SJ2-25974C-SMT-TR & SJ2- 25974A-SMT-TR; logo, datasheet style update	08/18/2022	

The revision history provided is for informational purposes only and is believed to be accurate.





CUI Devices offers a one (1) year limited warranty. Complete warranty information is listed on our website.

CUI Devices reserves the right to make changes to the product at any time without notice. Information provided by CUI Devices is believed to be accurate and reliable. However, no responsibility is assumed by CUI Devices for its use, nor for any infringements of patents or other rights of third parties which may result from its use.

CUI Devices products are not authorized or warranted for use as critical components in equipment that requires an extremely high level of reliability. A critical component is any component of a life support device or system whose failure to perform can be reasonably expected to cause the failure of the life support device or system, or to affect its safety or effectiveness.

Mouser Electronics

Authorized Distributor

Click to View Pricing, Inventory, Delivery & Lifecycle Information:

CUI Devices:

SJ2-25974C-SMT-TR SJ2-25974D-SMT-TR SJ2-25974A-SMT-TR SJ2-25974B-SMT-TR