

SERIES: CDM1211 | DESCRIPTION: M12 CONNECTOR

FEATURES

- M12 male connector
- A & D code versions
- panel mount
- IP67





SPECIFICATIONS

parameter	conditions/description	min	typ	max	units
	3 & 4 pole models			250	V
rated voltage	5 pole model			60	V
	8 & 12 pole models			30	V
	3, 4, & 5 pole models			4	А
rated current	8 pole model			2	A
	12 pole model			1.5	A
withstanding voltage	for 1 minute		1,500		Vac
contact resistance				10	mΩ
insulation resistance	at 500 Vdc for 1 minute	100			MΩ
insertion/withdrawal force		0.3		3.0	kgf
operating temperature		-25		80	°C
life		100			cycles
safety approvals	compliant with IEC61076-2-101				
flammability rating	see material table				
RoHS	yes				
IP level	IP67 (in mated condition)		·		
	tray QTY: 30 pcs				
packaging	carton size: 275 x 235 x 335 mm				
	carton QTY: 450 pcs				

SOLDERABILITY

parameter	conditions/description	min	typ	max	units
hand soldering	for maximum 3 seconds	360	380	400	°C

PART NUMBER KEY

.....

<u>CDM1211</u> - <u>XXX</u> - MT - F9 - 67

Base Number

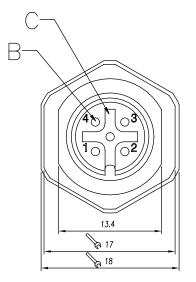
No. of Poles D3A = 3 (A-Coding) D4A = 4 (A-Coding) D4D = 4 (D-Coding) D5A = 5 (A-Coding) D8A = 8 (A-Coding) 12A = 12 (A-Coding)

cuidevices.com

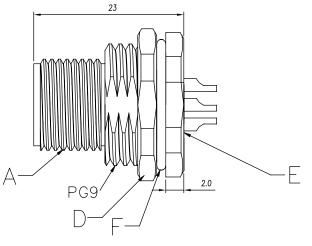
MECHANICAL DRAWING

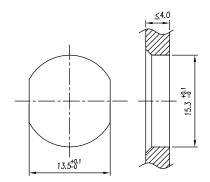
units: mm tolerance: 0.5<X≤6.0: ±0.1 mm 6.0<X≤30.0: ±0.2 mm unless otherwise noted

ITEM	DESCRIPTION	MATERIAL	PLATING/COLOR
А	M12x1.0 screw	brass	nickel
В	terminals; male	brass	gold
С	housing; male	PA66 (UL94V-0)	black
D	PG9 nut	brass	nickel
Е	resin	epoxy resin	black
F	o-ring	FKM	black



.....





Recommended Panel Cutout

.....

No. of Poles	3	4	4	5	8	12
Coding	A-Coding		D-Coding	4 • • 3 • • 5 • • 2 A-Coding	A-Coding	A-Coding
Wire Size	22 AWG	22 AWG	22 AWG	22 AWG	24 AWG	26 AWG

REVISION HISTORY

rev.	description	date	
1.0	initial release	12/13/2021	
1.01	logo, datasheet style update	08/05/2022	
1.02	added D-Code model	05/09/2024	

The revision history provided is for informational purposes only and is believed to be accurate.

CUI Devices offers a one (1) year limited warranty. Complete warranty information is listed on our website.



CUI Devices reserves the right to make changes to the product at any time without notice. Information provided by CUI Devices is believed to be accurate and reliable. However, no responsibility is assumed by CUI Devices for its use, nor for any infringements of patents or other rights of third parties which may result from its use.

CUI Devices products are not authorized or warranted for use as critical components in equipment that requires an extremely high level of reliability. A critical component is any component of a life support device or system whose failure to perform can be reasonably expected to cause the failure of the life support device or system, or to affect its safety or effectiveness.

Mouser Electronics

Authorized Distributor

Click to View Pricing, Inventory, Delivery & Lifecycle Information:

CUI Devices:

<u>CDM1211-03A-MT-F9-67</u> <u>CDM1211-04A-MT-F9-67</u> <u>CDM1211-05A-MT-F9-67</u> <u>CDM1211-08A-MT-F9-67</u> <u>CDM1211-04D-MT-F9-67</u>