3000 | SERIES TEMPERATURE SENSOR PROBES

Introduction

Ideal solution for monitoring and regulating temperature in equipment and processes. It offers the choice of thermistor or RTD temperature sensing technology. Since no single technology is optimal for every application, the 3000 series offers several thermal sensing options, each of which offers unique advantages.

The 3000 series offers the advantage of today's best temperature sensing technology in standard, low-cost probe assemblies that ensure the technology performs accurately and reliably in demanding applications. Whether surface, liquid, or ambient air sensing is required, the 3000 series is an optimal probe assembly. Flexible leads suitable for welding or soldering provide reliable connections and greater access to remote locations.



Features

- Stainless steel probe assemblies
- Thermistor, or RTD sensing technologies
- Ideal for immersion, surface and air sensing

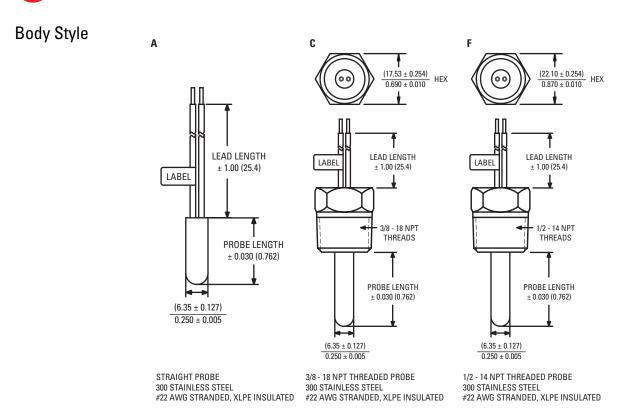
Sensata

Technologies

Applications

- Surface, liquid, or air temperature sensing
- Control systems





SENSOR SELECTION

Code	Туре	Input	Output	Output Change W/ Temperature	Sense Element Tolerance	Temperature Range
10	RTD	1 mA	100 Ω at 0°C	0.385 Ω per °C	±0.15°C at 0°C	-40°C to 125°C
31	THERMISTOR	0.4 mA	10,000 Ω at 25°C	NON-LINEAR (NTC)	±0.6°C at 25°C	-40°C to 125°C

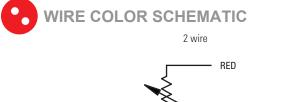
Notes:

- Consult Sensata for other less standard temperature sensing options



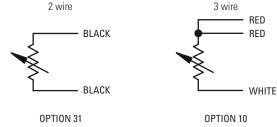
NUMBER OF WIRES

CODE	SENSOR WIRING					
2	Wires for sensor codes 10, 31					
3	Wires for sensor codes 10					



WHITE

OPTION 10







(Example : 3A0310206A)

*Consult Sensata for other less standard temperature sensing options

3A = 3000 series, straight probe, 03 = 1.5'' length, 10 = RTD, 2 = 2 wire, 06 = 6'' leads, A = cut & stripped

	3	A	03	10	2	06	Α
Family			Ц				
3000 Series							
Body Style							
A, C, F See Body Style Table							
Probe Length							
XX = Sheath length in h							
(1.0" length minimum, >	KX = 02)						
Sensor Selection							
10, 31 See Sensor Selection Ta	able						
Number of Wires							
See Number of Wire Ta	ble						
Lead Length							
XX = Lead Length in inc							
(6" length minimum, XX	(= 06)						
Lead Termination							
A - Cut & Stripped							

Z - Consult Factory



DANGER

RISK OF MATERIAL DAMAGE AND HOT ENCLOSURE

- The product's side panels may be hot, allow the product to cool before touching
- Follow proper mounting instructions including torque values
- Do not allow liquids or foreign objects to enter this product Failure to follow these instructions can result in serious

injury, or equipment damage.

Sensata Technologies, Inc. ("Sensata") data sheets are solely intended to assist designers ("Buyers") who are developing systems that incorporate Sensata products (also referred to herein as "components"). Buyer understands and agrees that Buyer remains responsible for using its independent analysis, evaluation and judgment in designing Buyer's systems and products. Sensata data sheets have been created using standard laboratory conditions and engineering practices. Sensata has not conducted any testing other than that specifically described in the published documentation for a particular data sheet. Sensata may make corrections, enhancements, improvements and other changes to its data sheets or components without notice.

Buyers are authorized to use Sensata data sheets with the Sensata component(s) identified in each particular data sheet. HOWEVER, NO OTHER LICENSE, EXPRESS OR IMPLIED, BY ESTOPPEL OR OTHERWISE TO ANY OTHER SENSATA INTELLECTUAL PROPERTY RIGHT, AND NO LICENSE TO ANY THIRD PARTY TECHNOLOGY OR INTELLECTUAL PROPERTY RIGHT, IS GRANTED HEREIN. SENSATA DATA SHEETS ARE PROVIDED "AS IS". SENSATA MAKES NO WARRANTIES OR REPRESENTATIONS WITH REGARD TO THE DATA SHEETS OR USE OF THE DATA SHEETS, EXPRESS, IMPLIED OR STATUTORY, INCLUDING ACCURACY OR COMPLETENESS. SENSATA DISCLAIMS ANY WARRANTY OF TITLE AND ANY IMPLIED WARRANTIES OF MERCHANTABILITY, FITNESS FOR A PARTICULAR PURPOSE, QUIET ENJOYMENT, QUIET POSSESSION, AND NON-INFRINGEMENT OF ANY THIRD PARTY INTELLECTUAL PROPERTY RIGHTS WITH REGARD TO SENSATA DATA SHEETS OR USE THEREOF.

All products are sold subject to Sensata's terms and conditions of sale supplied at www.sensata.com SENSATA ASSUMES NO LIABILITY FOR APPLICATIONS ASSISTANCE OR THE DESIGN OF BUYERS' PRODUCTS. BUYER ACKNOWLEDGES AND AGREES THAT IT IS SOLELY RESPONSIBLE FOR COMPLIANCE WITH ALL LEGAL, REGULATORY AND SAFETY-RELATED REQUIREMENTS CONCERNING ITS PRODUCTS, AND ANY USE OF SENSATA COMPONENTS IN ITS APPLICATIONS, NOTWITHSTANDING ANY APPLICATIONS-RELATED INFORMATION OR SUPPORT THAT MAY BE PROVIDED BY SENSATA.

Mailing Address: Sensata Technologies, Inc., 529 Pleasant Street, Attleboro, MA 02703, USA.

Americas

CONTACT US

+1 (888) 438 2214 sensors@sensata.com

Europe, Middle East & Africa +359 (2) 804 7165

temperature-info.eu@sensata.com

sales.isasia@list.sensata.com China +86 (21) 2306 1500 Japan +81 (45) 277 7117 Korea +82-10-9218-1179 India +91 (80) 67920890 Rest of Asia +886 (2) 27602006 ext 2808

Mouser Electronics

Authorized Distributor

Click to View Pricing, Inventory, Delivery & Lifecycle Information:

Sensata: 3A0231212A 3F0231212A