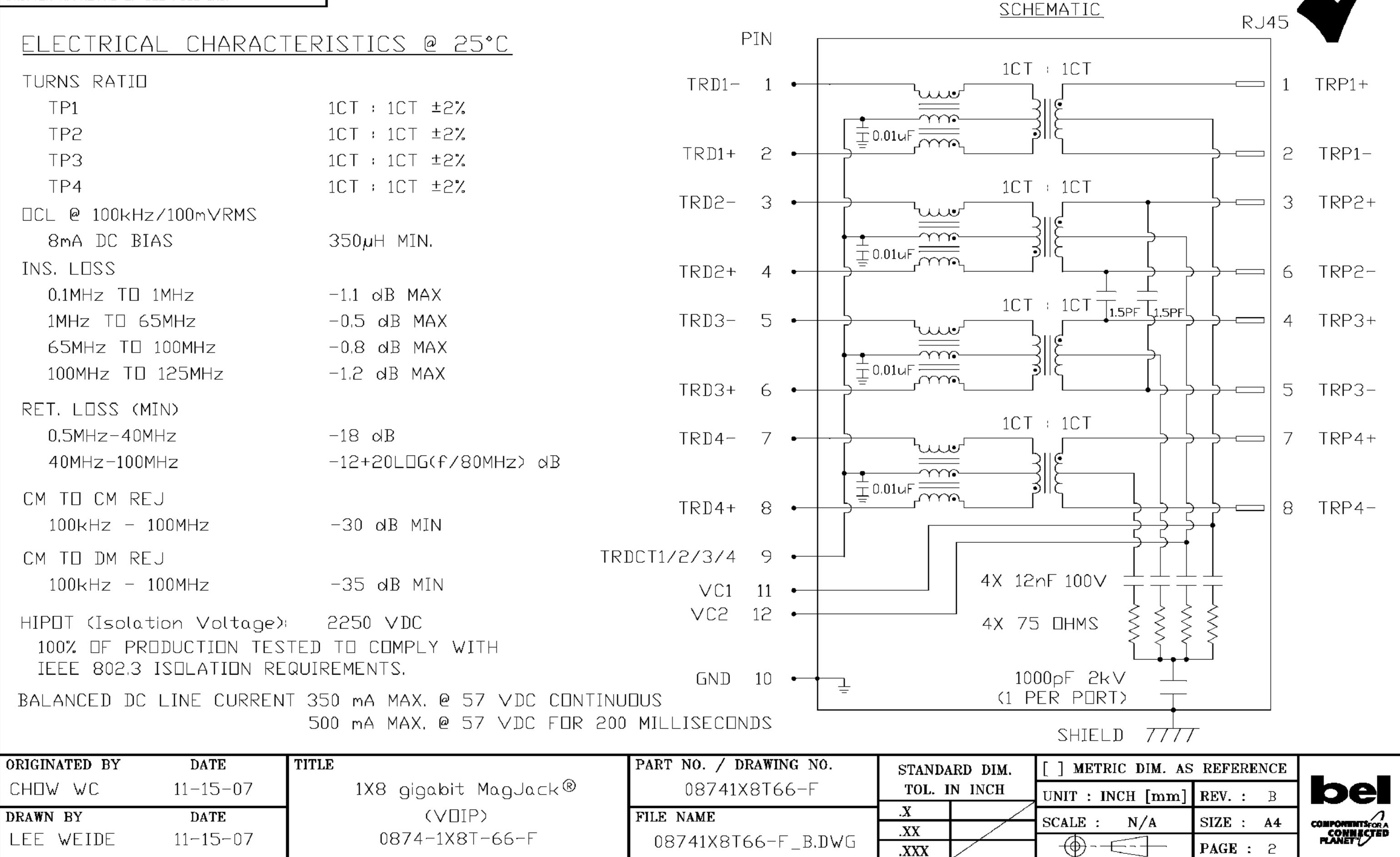
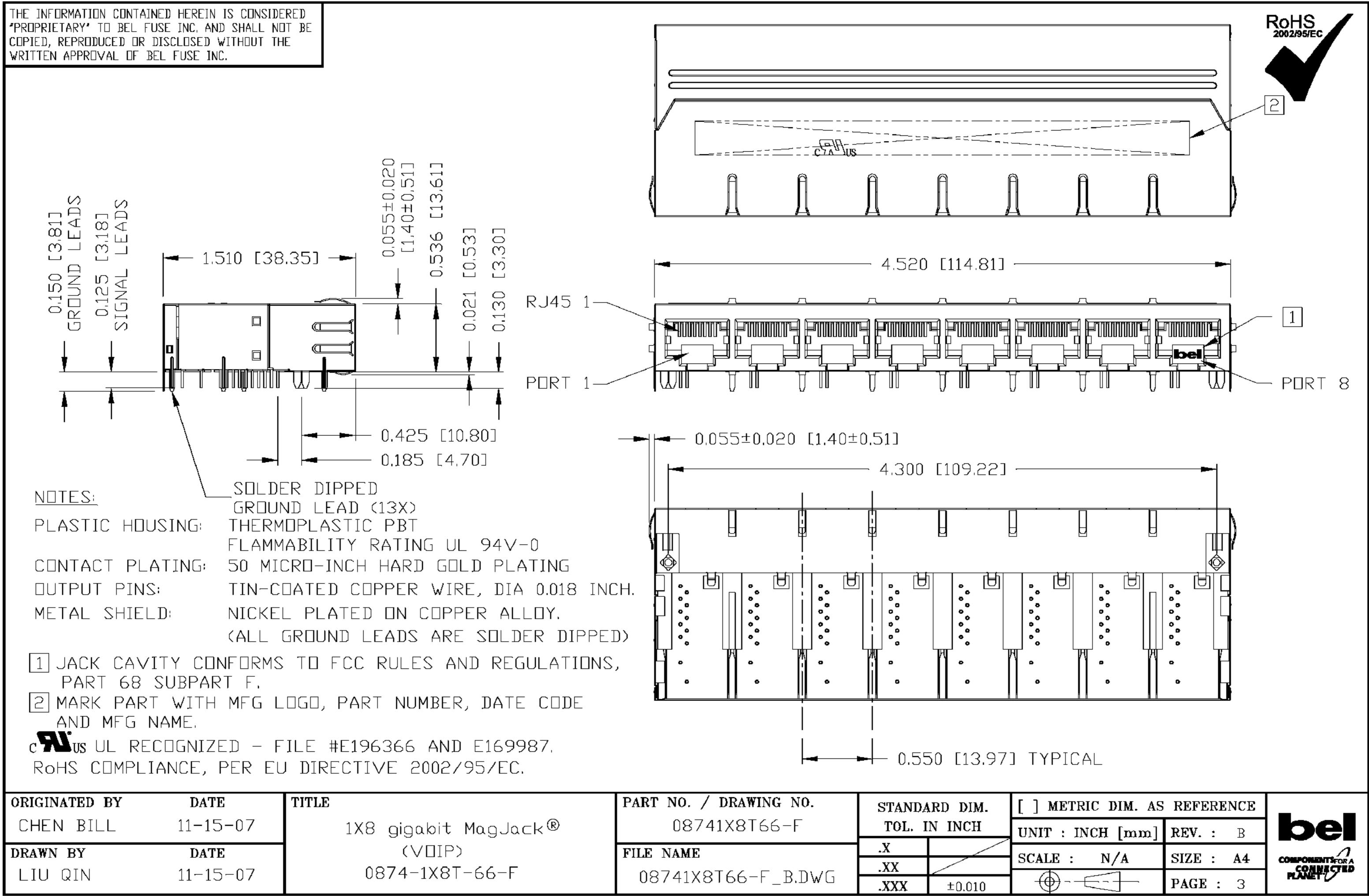
THE INFORMATION CONTAINED HEREIN IS CONSIDERED 'PROPRIETARY' TO BEL FUSE INC. AND SHALL NOT BE COPIED, REPRODUCED OR DISCLOSED WITHOUT THE WRITTEN APPROVAL OF BEL FUSE INC.



RoHS 2002/95/EC

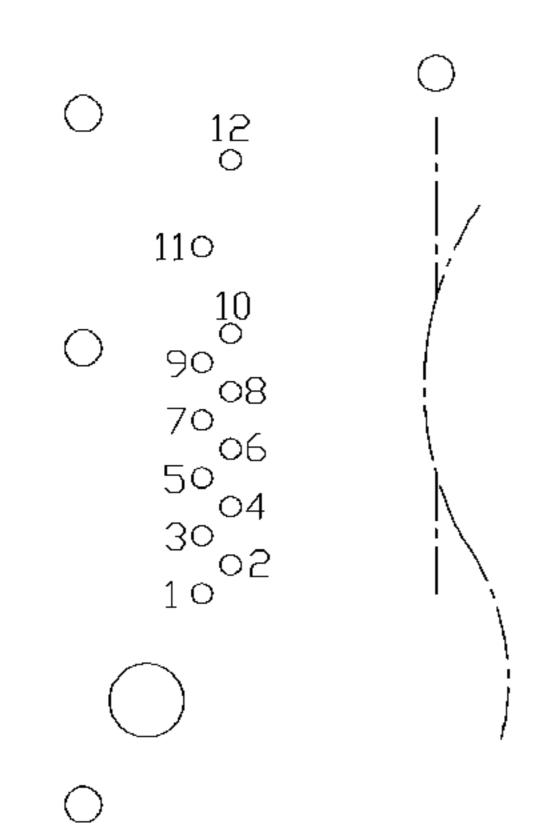


THE INFORMATION CONTAINED HEREIN IS CONSIDERED 'PROPRIETARY' TO BEL FUSE INC. AND SHALL NOT BE COPIED, REPRODUCED OR DISCLOSED WITHOUT THE WRITTEN APPROVAL OF BEL FUSE INC.

PORT ASSIGNMENT (COMPONENT SIDE VIEW)



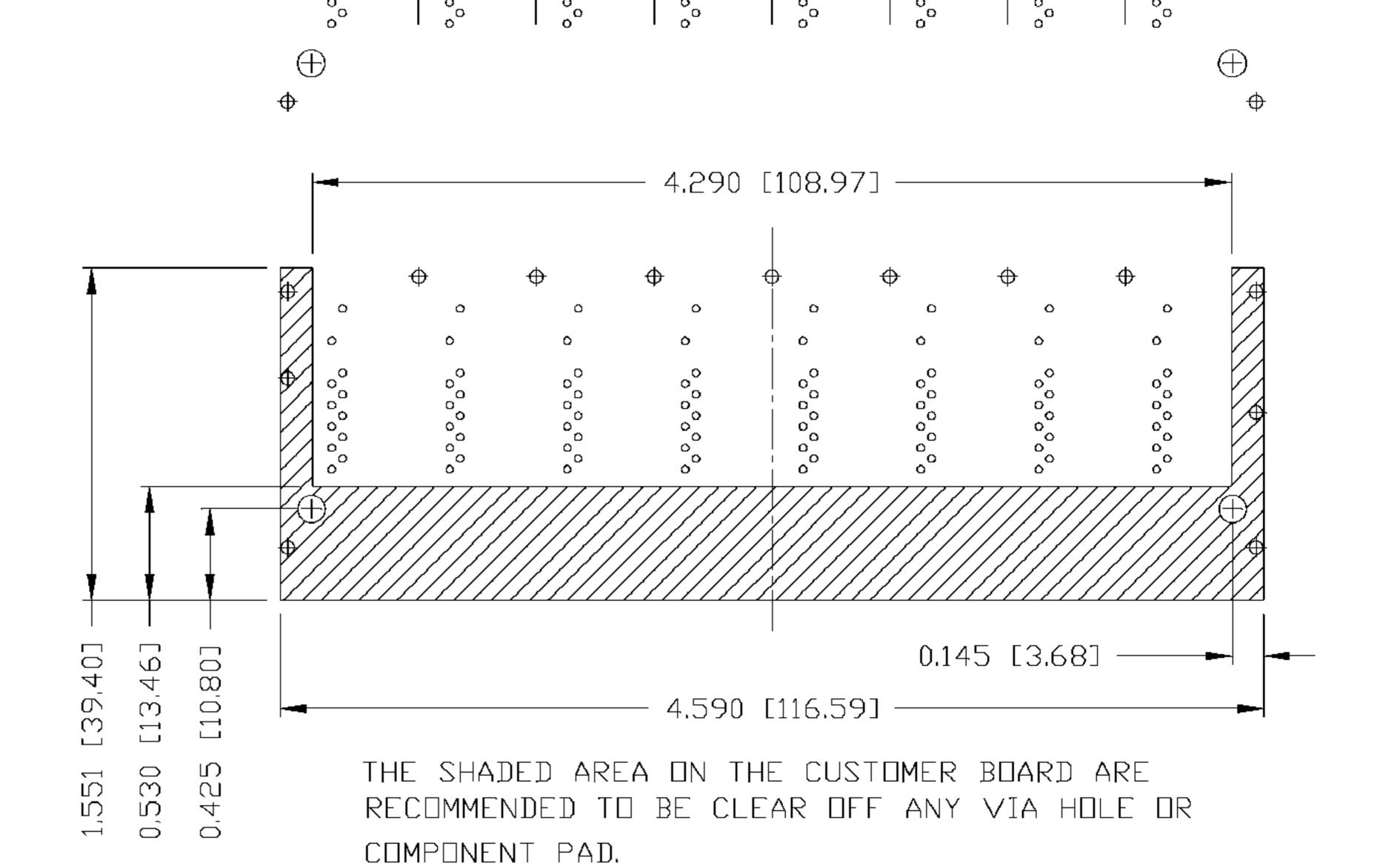
8



PIN-DUT INFORMATION (COMPONENT SIDE VIEW)

12	VC2
11	VC1
10	GND
9	TRCT1/2/3/4
8	TRD 4+
7	TRD 4-
6	TRD 3+
5	TRD 3-
4	TRD 2+
3	TRD 3- TRD 2+ TRD 2-
2	TRD 1+
1	TRD 1-

TITLE



ORIGINATED BY	DATE	
CHEN BILL	11-15-07	
DRAWN BY	DATE	

1X8 gigabit MagJack®
(VOIP)
0874-1X8T-66-F

 PART NO. / DRAWING NO.

 08741X8T66-F
 TOL. IN INCH

 FILE NAME

 08741X8T66-F_B.DWG
 .XX

 .XX
 ±0.004

[] METRIC DIM. AS REFERENCE

UNIT: INCH [mm] REV.: B

SCALE: N/A SIZE: A4

PAGE: 4

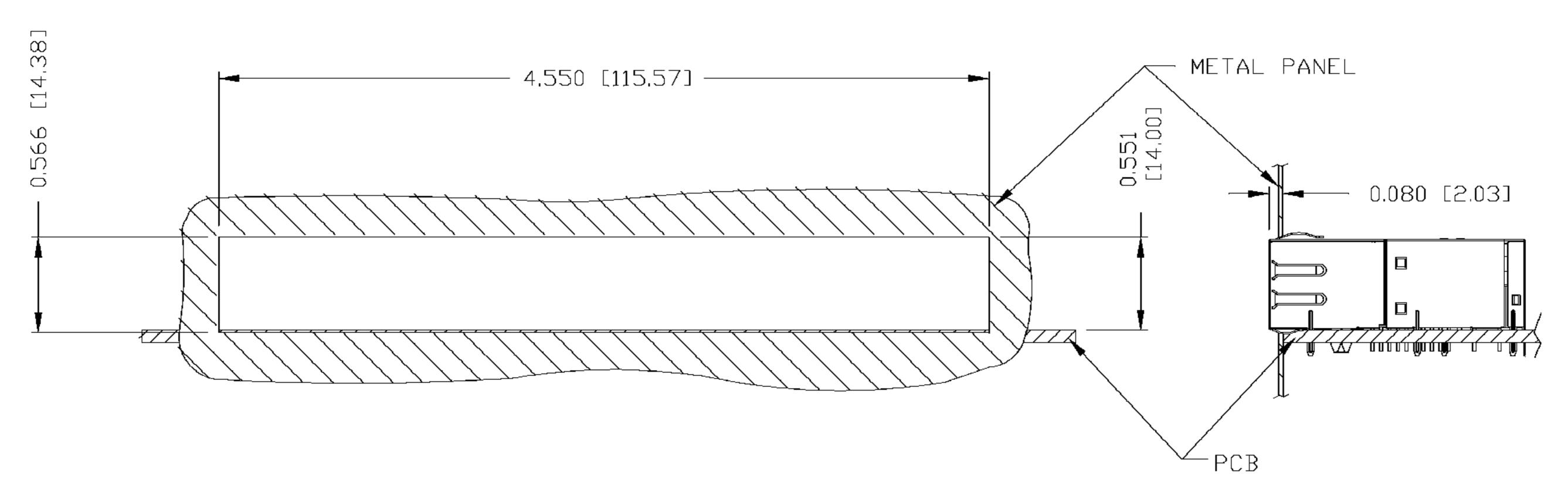


THE INFORMATION CONTAINED HEREIN IS CONSIDERED RoHS 2002/95/EC "PROPRIETARY" TO BEL FUSE INC. AND SHALL NOT BE COPIED, REPRODUCED OR DISCLOSED WITHOUT THE WRITTEN APPROVAL OF BEL FUSE INC. 3.945 [100.20] | - 3.800 [96.52] 3,395 [86,23] 3,250 [82,55] 2,845 [72,26] 2,700 [68,58] 2,295 [58,29] 2.150 [54.61] 1,745 [44,32] 96X Ø0.035 [Ø0.89] 1,600 [40,64] 1.195 [30.35] 1.050 [26.67] 0,645 [16,38] 0.500 [12.70] 0,145 [3,68] --0.450 0.050 [1.27] ∞ 13X Ø0.062 [Ø1.57] — 2X Ø0.128 [Ø3.25] R0.030 [R0.76] 0.110 [2.79] **--** 0,290 [7,37] Recommended PCB front edge cutout. The bottom shield ground 0.110 [2.79] tabs (front) should not be seated 0,610 0,100 0,050 4.300 [109.22] on the top of the PCB. SUGGESTED FOOTPRINT (COMPONENT SIDE VIEW) ORIGINATED BY TITLE PART NO. / DRAWING NO. DATE METRIC DIM. AS REFERENCE STANDARD DIM. CHEN BILL 11-15-07 08741X8T66-F TOL. IN INCH 1X8 gigabit MagJack® UNIT : INCH [mm] REV. : (VIIP) DRAWN BY DATE FILE NAME N/A SIZE: A4 SCALE: COMPONENTS FOR A CONNECTED PLANET .XX0874-1X8T-66-F LIU QIN 08741X8T66-F_B.DWG 11-15-07 (ϕ) **PAGE** : 5 .XXX±0.004

THE INFORMATION CONTAINED HEREIN IS CONSIDERED 'PROPRIETARY' TO BEL FUSE INC. AND SHALL NOT BE COPIED, REPRODUCED OR DISCLOSED WITHOUT THE WRITTEN APPROVAL OF BEL FUSE INC.

SUGGESTED PANEL OPENING





NOTE:

THE DISTANCE OF PANEL INSIDE SURFACE RELATIVE TO FRONT SURFACE OF PART IS ONLY A SUGGESTION. IN CASE THIS DISTANCE IS DIFFERENT, THE REQUIRED PANEL OPENING DIMENSIONS CHANGE ACCORDINGLY.

PACKING INFORMATION

PACKING TRAY : 0200-9999-F8 (TDP)

0200-9999-F9 (BOTTOM)

PACKING QUANTITY: 12 PCS FINISHED GOODS PER TRAY.

5 TRAYS (60 PCS FINISHED GOODS) PER CARTON BOX.

NOTE: CARDBOARDS ARE PLACED BETWEEN LAYERS OF PACKING TRAY INSIDE CARTON BOX.

(INCLUDE THE UPPERMOST AND LOWERMOST TRAY)

ORIGINATED BY CHEN BILL	DATE 11-15-07	TITLE 1X8 gigabit MagJack®	PART NO. / DRAWING NO. 08741X8T66-F	STANDARD DIM. TOL. IN INCH	[] METRIC DIM. AS UNIT: INCH [mm]	
DRAWN BY LIU QIN	DATE 11- 1 5-07	(V□IP) 0874-1X8T-66-F	FILE NAME 08741X8T66-F_B.DWG	.XX ±0.004	SCALE: N/A	SIZE: A4 PAGE: 6



Mouser Electronics

Authorized Distributor

Click to View Pricing, Inventory, Delivery & Lifecycle Information:

Bel:

0874-1X8T-66-F