# IPPC-5211WS

#### 21.5" Full HD TFT LED LCD Industrial **Multi-Touch Panel PC with Stainless Steel Chassis and IP69K Rating**



#### **Features**

- Stainless steel chassis with IP69K rating for dust and water ingress
- Full range of configurable accessories for diverse applications
- Intel<sup>®</sup> Celeron<sup>®</sup> J1900 processor
- 21.5" Full HD TFT LED LCD
- Wide operating temperature range (0 ~ 50 °C/32 ~ 122 °F)
- 16:9 widescreen aspect ratio with PCAP multi-touch control
- Supports iDoor or external antenna integration .
- Built-in function key and home key for intuitive operation
- True-flat glass front panel with 7H hardness
- Fanless cooling system
- Front-facing LED indicators to show operating status
- Supports Advantech's SNMP Subagent software

#### Introduction

The IPPC-5211WS 21.5" fully sealed stainless steel multi-touch panel PC is IP69K rated and has a full range of modular accessories aimed at OEM and process manufacturing. With the inclusion of iDoor technology, iKey, and an external antenna, IPPC-5211WS supports special functions and can provide the superior performance and functionality required for machine-to-machine (M2M) and Internet of Things (IoT) applications. To ensure reliable operation in harsh environments, IPPC-5211WS is IP69K rated for protection from water and dust ingress. Moreover, the IPPC-5211WS system also supports one-touch shutdown to prevent unauthorized operation for improved security.

### **Specifications**

#### General

	BIOS	AMI UEFI
•	Certification	IP69k, CE, FCC Class A, UL, CCC, BSMI
•	Cooling System	Fanless design
		555 x 346.5 x 81 mm (21.85 x 13.64 x 3.19 in)
	Enclosure	Front: Stainless steel
		Back: Aluminum/stainless steel (optional)
	Mounting	VESA and flange adapter for arm and foot system
	Power Consumption	40.8 W
	Power Input	21~27 Vpc
	Weight	15.8 kg (34.83 lb)
	OS Support	Microsoft <sup>®</sup> WES7 (32/64-bit), Windows 7 (32/64-bit),
		Windows Embedded 8.1 Industry Pro (64-bit)
		Windows 10 Enterprise LTSB
System Hardware		
•	CPU	Intel <sup>®</sup> Celeron Processor J1900
•	Memory	4 GB DDR3L SODIMM (up to 8 GB)
	LAN	RTL8111E-VL-CG
•	Expansion Slots	1 x Full-size mini PCIe x1
	Storage	1 x CFast
		1 x 2.5" SATA (default) or CFast (optional)
•	1/0	2 x 10/100/1000 Mbps RJ45
		1 x BS-232
		1 x RS-232/RS-485/RS-422
		1 x USB 2.0
		1 x USB 3.0
		1 x Waterproof wireless antenna (optional)
LCD		
•	Display Type	Full HD TFT LED LCD
•	Display Size	21.5"
	Max. Resolution	1920 x 1080

 Luminance (cd/m<sup>2</sup>) 300

Viewing Angle(H/V) 178 / 178 **Backlight Life** 

#### Touchscreen

- Light Transmission Resolution
- Type

#### Environment

- Humidity

- Vibration Protection
  - (Operating, random vibration)

10 ~ 95% RH @ 40 °C, non-condensing

#### **Ordering Information**

- - (Partial Stainless Steel Housing Version) 21" Panel PC w/ Stainless Steel Rear Cover, J1900 (All Stainless Steel version)

#### **iDoor Modules**

- PCM-24D2R2-AE
- 2-Port Hilscher netX100 FieldBus mPCIe, PROFINET, PCM-26R2PN-MAE RJ45. Master
  - 2-Port Hilscher netX100 FieldBus mPCle, PROFINET, RJ45, Slave

2-Port Isolated RS-422/485 mPCle, DB9

- 1-Port Hilscher netX100 FieldBus mPCIe, PROFIBUS, DB9, Master
- 1-Port Hilscher netX100 FieldBus mPCIe, PROFIBUS, DB9, Slave

AD\ANTECH **Domain-Focused Products** 

16.7M

All product specifications are subject to change without notice.

Max. Colors

- 50,000 hr  $\geq$ 88%

#### 4096 x 4096 dpi Projected capacitive

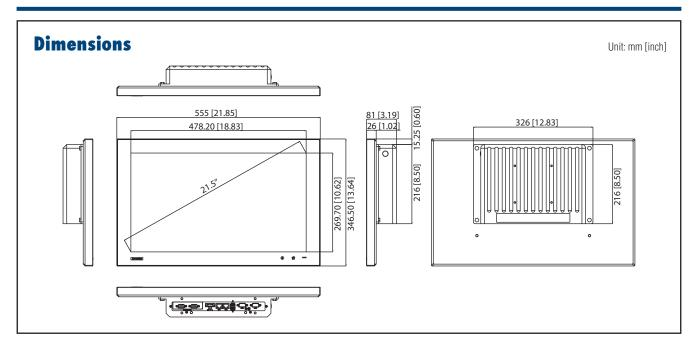
- Storage Temperature
- Operating Temperature 0 ~ 50 °C (32 ~ 122 °F)
- Note: Tested for 48 hr
  - With HDD: 1 Grms (5~500Hz)
  - -20 ~ 60 °C (-4 ~ 140 °F)

- IPPC-5211WS-J3AE
- IPPC5211WSJ1501E-T

- - PCM-24D2R4-AE
    - PCM-27D24DI-AE
- 2-Port Isolated RS-232 mPCle, DB9 24-Channel Isolated Digital I/O w/ counter mPCle. DB37
- PCM-26R2PN-SAE
- PCM-26D1DB-MAE PCM-26D1DB-SAE

21" Panel PC w/ Alum. Rear Cover, J1900

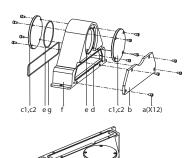
#### **IPPC-5211WS**



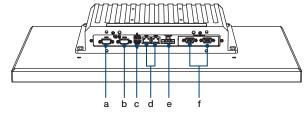
#### **Optional Accessories**

- PWR-247-CE
- **2070013799**
- 100-240V 60W 24V 2.5A Power Supply
- Image WS7P x64 MUI. v4.12 B001 for IPPC-5211WS
- Img WIN10 LTSC v6.04 B044 IPPC-5211WS-JxAE 20703WX9ES0016 Entry
- IPPC-5211WS-EMKE Aluminium Flange Adaptor of IPPC-5211 (To implement pole mount and enable all-around
- IP69k) IPPC-5000-FLAE 304L Stainless Steel Flange Adaptor of IPPC-5211 (To implement pole mount and enable all-around
- IP69k) EWM-W151H01E 802.11bgn RTL8188EE 1T1R, Half-size Mini-PCle
- (also need 9656EWMG00E) 1750007668-01 Waterproof Wireless Antenna R/P SMA.M2dB L=86.7

#### Dimension of IPPC-5211WS-EMKE & IPPC-5000-FLAE







a. COM1 (RS-232)

b. COM2 (RS232/RS485/RS422) c. 2 x USB (1 x USB 3.0, 1 x USB 2.0) d. 2 x LAN (10/100/1000 Mbps) e. Power input f. iDoor

## **Product Type with IPPC-5211WS-EMKE**

# **Arm System Foot System**

Please note: If some optional modules are offered with the system, additional system certificates may be required in certain regions/countries. Please contact Advantech for certificate compliance.

# **Mouser Electronics**

Authorized Distributor

Click to View Pricing, Inventory, Delivery & Lifecycle Information:

Advantech: IPPC-5211WS-J3AE