
### **SMT15E Series** 12 Vin

**Total Power:** 49.5 Watts **Input Voltage:** 10-14 Vdc # of Outputs: Single



Rev.3.4.09\_91 SMT15E\_12 Series



### **Special Features**

- 15 A Current rating
- Input voltage range: 10 Vdc to 14 Vdc
- Output voltage range: 0.8 Vdc to 3.63 Vdc
- Ultra high efficiency: 94% @ 12 Vin and 3.3 Vout

  • Extremely low internal
- power dissipation
- Minimal thermal design concerns
- Designed for reliability: MTBF of 6,920,000 hours per Telcordia SR-332
- Ideal solution where board space is at a premium or tighter card pitch is required
- Industry standard surface-mount footprint
- Available RoHS compliant
- 2 year warranty

### Safety

- UL/cUL CAN/CSA 22.2
- No. E186249 TÜV Product Service (EN60950) Certificate No.
- B 08 05 51485 378 CB report and certificate to IEC60950 DE3-51686M1

### **Electrical Specifications**

Input		
Input voltage range:		10-14 Vdc
Input current:	No load (max.)	100 mA
Input current (max.):		4.5 A max. @ lo max. and Vout = 3.3 V
Input reflected ripple:		100 mA rms
Remote ON/OFF:		(See Note 1)
Start-up time:		20 ms
Output		
Voltage adjustability:		0.8 - 3.63 Vdc
Setpoint accuracy:		±0.4% typ.
Line regulation:		±0.2% typ.
Load regulation:		±1.0% typ.
Total error band:		±3.0% typ.
Minimum load:		0 A
Overshoot/Undershoot:		None
Ripple and noise:	5 Hz to 20 mHz	60 mV pk-pk 25 mV rms
Temperature co-efficient:		±0.01%/°C
Transient response:		100 mV max. deviation $100\mu s$ recovery to within $\pm 1.0\%$
Remote sense:		10% Vo compensation

All specifications are typical at nominal input, full load at 25 °C unless otherwise stated.





Rev.3.4.09\_91 SMT15E\_12 Series 2 of 4

## **EMC Characteristics**

Electrostatic discharge:	EN61000-4-2, IEC801-2
Conducted immunity:	EN61000-4-6
Radiated immunity:	EN61000-4-3

# **General Specifications**

	94%
	Non-isolated
Fixed	200 kHz typ.
	EN60950 UL/cUL60950
	UL94V-0
(L x W x H)	33.02 x 13.46 x 8.21 mm 1.3 x 0.53 x 0.323 inches
	6.3 g (0.22 oz)
	100 μm
Telcordia SR-332	6,920,000 hours
	(LxWxH)

# **Environmental Specifications**

Thermal performance: (See Note 2)	Operating ambient temperature	-40° C to +85 °C		
	Non-operating	-40 °C to +125 °C		

### Protection

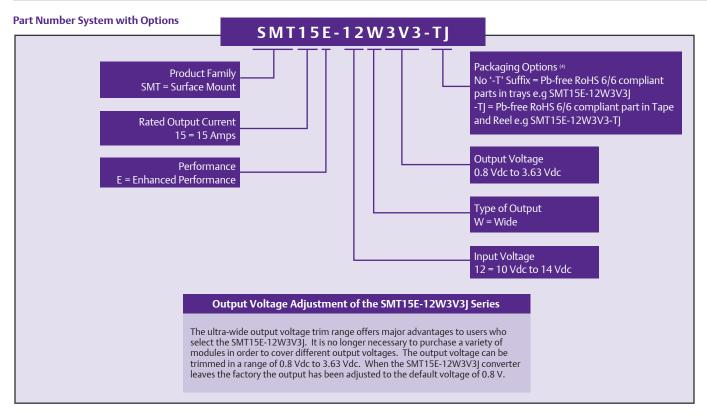
Short circuit:	Continuous
Thermal:	Automatic recovery

### **Ordering Information**

Rev.3.4.09\_91 SMT15E\_12 Series 3 of 4

All specifications are typical at nominal input, full load at 25 °C unless otherwise stated.

Ordering Information								
Output Power (Max.)	Output Voltage	Output Currents		Efficiency	Regulation		Model Numbers (4,5)	
		Min	Max	(typ.) <sup>(3)</sup>	Line	Load	woder numbers (***)	
49.5 W	10 - 14 Vdc	0.8 - 3.63 Vdc	0 A	15 A	94%	±0.2%	±1.0%	SMT15E-12W3V3J



#### **Notes**

1 The SMT15E features an 'Positive Logic' Remote ON/OFF operation. If not using the Remote ON/OFF pin, leave the pin open (the converter will be on). The Remote ON/OFF pin is referenced to ground.

The following conditions apply for the SMT15E:

 $\begin{tabular}{lll} Configuration & Converter Operation \\ Remote pin open circuit & Unit is ON \\ Remote pin pulled low [Von/off < 0.8 V] & Unit is OFF \\ Remote pin pulled high [Von/off > 1.6 V] & Unit is ON \\ \end{tabular}$ 

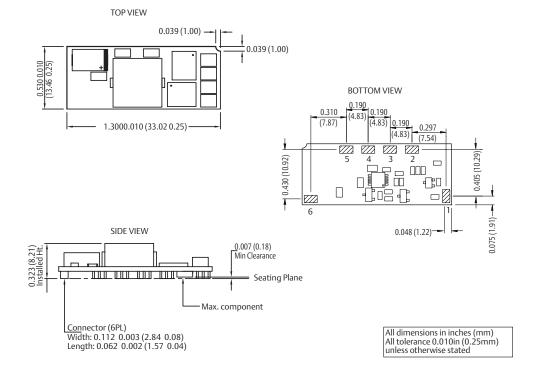
An 'Negative Logic' Remote ON/OFF version is also possible with this converter. To order please place the suffix 'R' at the end of the model number, e.g., SMT15F-12W3V3-TRI.

- the end of the model number, e.g. SMT15E-12W3V3-TRJ.
  Full derating curves available in both the Longform Datasheet and Application Note.
- Typical efficiency figures for various output voltages are as follows:

1.2 V 83% 1.5 V 85.5% 1.8 V 87.5% 2.0 V 91% 2.5 V 92%

- TSE RoHS 5/6 (non Pb-free) compliant versions may be available on special request, please contact your local sales representative for details.
- 5 NOTICE: Some models do not support all options. Please contact your local Emerson Network Power representative or use the on-line model number search tool at http://www.PowerConversion.com to find a suitable alternative.

## Mechanical Drawing



Pin Connections				
Pin Number	FUNCTION			
Pin 1	Remote ON/OFF			
Pin 2	Remote Sense +			
Pin 3	Trim			
Pin 4	+Vout			
Pin 5	Ground			
Pin 6	+Vin			

Rev.3.4.09\_91 SMT15E\_12 Series

#### Americas

5810 Van Allen Way Carlsbad, CA 92008

Telephone: +1 760 930 4600 Facsimile: +1 760 930 0698

#### **Europe (UK)**

Waterfront Business Park Merry Hill, Dudley West Midlands, DY5 1LX United Kingdom

Telephone: +44 (0) 1384 842 211 Facsimile: +44 (0) 1384 843 355

#### Asia (HK)

14/F, Lu Plaza 2 Wing Yip Street Kwun Tong, Kowloon Hong Kong

Telephone: +852 2176 3333 Facsimile: +852 2176 3888

#### For global contact, visit:

www.PowerConversion.com techsupport.embeddedpower @emerson.com

While every precaution has been taken to ensure accuracy and completeness in this literature, Emerson Network Power assumes no responsibility, and disclaims all liability for damages resulting from use of this information or for any errors or omissions.

#### **Emerson Network Power.**

The global leader in enabling business-critical continuity.

AC Power

Connectivity

**DC** Power

Embedded Computing

Embedded Power

Monitoring

Outside Plant

Power Switching & Controls

Precision Cooling

Racks & Integrated Cabinets

Services

Surge Protection

#### EmersonNetworkPower.com

Emerson Network Power and the Emerson Network Power logo are trademarks and service marks of Emerson Electric Co. ©2008 Emerson Electric Co.

## **Mouser Electronics**

**Authorized Distributor** 

Click to View Pricing, Inventory, Delivery & Lifecycle Information:

Artesyn Embedded Technologies: SMT15E-12W3V3J