



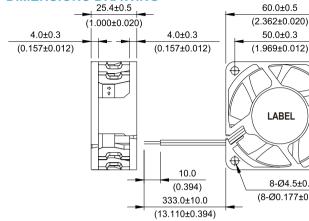


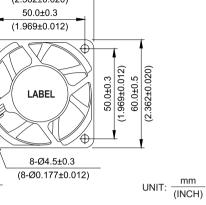
Impeller & Frame: Plastic (UL94V-0)

UL 1061 AWG #24 OR Equivalent

AEB 60 x 60 x 25.4 MM SERIES

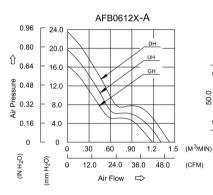
DIMENSIONS DRAWING 25.4±0.5





MOUNTING PANEL CUTOUT

P & Q CURVE (AT RATED VOLTAGE)



OUTLET SIDE 50.0

(1.969)

02.323 6⁵⁹

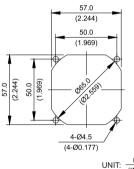
4-Ø4.5

(4-Ø0.177)

(1.969)

50.0

INLET SIDE



mm (INCH)

MODEL			Rated Voltage	Operating Voltage Range	Rated Current	Rated Input Power	Speed	Maximum Air Flow		Maximum Air Pressure		Noise
PART NO.	REV.	FUNCTION	VDC	VDC	Amp	Watt	R.P.M.	m ³ /min	CFM	mmH₂O	IN H₂O	dB-A
AFB0612GH	-A	-R00/-F00	12	7.0 to 13.2	0.55	6.60	7500	1.188	41.95	16.27	0.640	50.5
AFB0612UH	-A	-R00 / -F00	12	7.0 to 13.2	0.69	8.28	8200	1.307	46.16	19.66	0.774	52.5
AFB0612DH	-A	-R00 / -F00	12	7.0 to 13.2	0.84	10.08	9000	1.427	50.40	23.52	0.926	55.0

* Function type is optional.

* Bearing Type

* Lead Wires :

Ball Bearings Material

Red Wire Positive(+)

* Weight : 77g (2.72 oz)

Black Wire Negative (-)

* Function type is optional.
* The max, air flow and the speed are measured in free air ; max, air pressure is measured at zero air flow.
* Noise is measured in anechoic chamber in free air, one meter from intake side.

* All readings are typical values at rated voltage. * Specifications are subject to change without notice

Mouser Electronics

Authorized Distributor

Click to View Pricing, Inventory, Delivery & Lifecycle Information:

Delta Electronics:

AFB0612UH-AF00