

# Actuator

51-252.026 Distribution by Mouser







## Your product:



## 51-252.026 Actuator

	o	$\boldsymbol{\cap}$	м	п
г.	п	v	IV	ш
		_		

Front dimension: Ø 24,5 mm

Front form: round

#### **MOUNTING**

**Design:** raised

Mounting type: Panel mounting

### **OPERATING-/INDICATION PART**

Lens colour: Red

Lens material: Plastic

Lens illumination: non illuminative

**Lens shape:** mushroom-head

**Lens optics:** opaque

## **ELECTRICAL CHARACTERISTICS**

Contacts: 2 NC

Switching voltage and switching

current:

100 mA at 42 VAC/VDC

#### **MECHANICAL CHARATERISTIC**

**Terminal:** Universal terminal, 2 x 0.5 mm

Contact material: Gold

**Switching action:** Maintained

Switching system: Low-level element

**Switching system:** This low-level switching element was designed for switching low powers in

electronic circuits. The mechanism assures reliable switching of loads ranging from

a few µA/µV up to 100 mA/ 42 VAC/DC.

Single-break momentary contact, as normally open or normally closed with 4 independent points of contact. 2 momentary contactsper switching element;

combination of normally open and normally closed is possible.

Special features are the long life, extremely short rebound time and stable contact

resistance.

**Mechanical lifetime:** 1 Mio. cycles of operation

**Operating force:** 18 ... 21 N (depending on the switching element)

Operating Travel: 3 mm

**Tightening torque:** Fixing nut max. 0.5 Nm

**Weight:** 0.011 kg

#### **AMBIENT CONDITION**

**IP front protection:** IP65, according to DIN EN 60529

**Operating temperature:**  $-25 \, ^{\circ}\text{C} \, ... \, + 55 \, ^{\circ}\text{C}$ 

Storage temperature:  $-40 \, ^{\circ}\text{C} \dots + 85 \, ^{\circ}\text{C}$ 

#### CERTIFICATE

**REACH:** REACH compliant

RoHS: RoHS compliant

### **OTHER**

Short Description: Actuator, Ø 24,5 mm, mushroom-head, non illuminative, Red, Plastic, opaque,

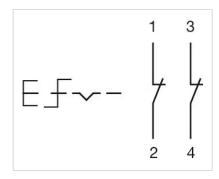
round, 2 NC, Maintained, Universal terminal, 2 x 0.5 mm, IP65, according to DIN

EN 60529

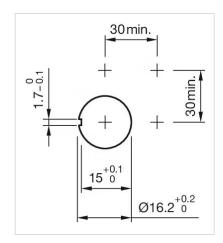
Housing colour: Black

**Hints:** Marking arrows

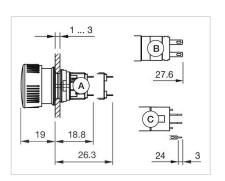
Wiring diagrams:



## Mounting cut-outs:



## Dimension drawings:



A = Solder terminal B = Plug-in terminal 2.8 mm x 0.5 mm C = Universal terminal 2.0 mm x 0.5 mm

## **Mouser Electronics**

**Authorized Distributor** 

Click to View Pricing, Inventory, Delivery & Lifecycle Information:

EAO:

51-252.026