

Actuator

31-423.036





Your product:



31-423.036 Actuator

Е	D	0	N	٦
г	п	v	14	

Front dimension: 24 mm x 18 mm

Front form: rectangular

Front bezel colour: Black

Front bezel material: Plastic

MOUNTING

Design: raised

Mounting cut-out: Ø 16 mm

Mounting type: Panel mounting

OPERATING-/INDICATION PART

Lens illumination: illuminative

ELECTRICAL CHARACTERISTICS

Contacts: 1 NC / 1 NO

Switching voltage and switching 100 mA at 42 VAC/VDC current:

Switching rating: 42 V @ 0,1 A

Electric strength: 2500 VAC, 50 Hz, 1 minute, as per IEC 60512-2-11 between all terminals and

earth

Protection class:

Standards: According to EN/IEC 61058-1

MECHANICAL CHARATERISTIC

REACH:

RoHS:

Terminal: Universal terminal, 2 x 0.5 mm Contact material: Gold Switching action: Momentary Switching system: Low-level element Switching system: This low-level switching element was designed for switching low powers in electronic circuits. The mechanism assures reliable switching of loads ranging from a few µA/µV up to 100 mA/ 42 VAC/DC. Single-break momentary contact, as normally open or normally closed with 4 independent points of contact. 2 momentary contactsper switching element; combination of normally open and normally closed is possible. Special features are the long life, extremely short rebound time and stable contact resistance. Mechanical lifetime: 5 Mio. cycles of operation Operating force: 3 N ... 3.5 N **Operating Travel:** ca. 3 mm **Tightening torque:** Fixing nut max. 0.5 Nm Wire cross section: Max. wire diameter 2 wires à 0.8 mm Max. wire cross-section of stranded cable 1 x 0.75 mm² Weight: 0.007 kg **AMBIENT CONDITION IP Protection:** IP40 front side, IP67 with front protective cap Operating temperature: - 25 °C ... + 55 °C, mounted as a block, make sure the heat can escape freely Storage temperature: - 40 °C ... + 85 °C Shock resistance: 15 g for 11 ms, as per IEC 60512-4-3, IEC 60068-2-27 (Single impacts, semisinusoidal) Vibration resistance: 10 g at 10 Hz...2000 Hz, amplitude 1.5 mm (Sinusoidal), according to DIN EN 60512-4-4, DIN EN 60068-2-6 Climate resistance: Standard condition according to IEC 60068-2-3 Changing condition according to IEC 60068-2-14 CERTIFICATE **Conformities:** CE, UKCA, 2011 / 65 / EC (RoHS), 2014 / 35 / EU (LVD)

REACH compliant

RoHS compliant

OTHER

Short Description: Actuator, Ø 16 mm, 24 mm x 18 mm, illuminative, rectangular, Black, Plastic, 1 NC

/ 1 NO, Momentary, Universal terminal, 2 x 0.5 mm

Internal size: 21,5 mm x 15,3 mm

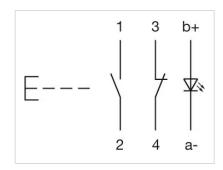
Housing colour: Black

max. number of switching

elements:

1

Wiring diagrams:



Component layouts:



A = Terminals (rear side)

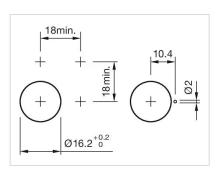
B = Diode block

C = Anti twist device only 18 mm x 24

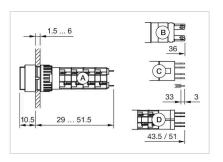
mm

D = Drilling plan (component side)

Mounting cut-outs:



Dimension drawings:



A = Solder terminal

B = Plug-in terminal 2.8 mm x 0.5 mm

C = Universal terminal 2.0 mm x 0.5 mm

D = Universal-Solder terminal

Mouser Electronics

Authorized Distributor

Click to View Pricing, Inventory, Delivery & Lifecycle Information:

EAO:

31-423.036