

Your Expert Partner for Human Machine Interfaces

Actuator

19-471.035





https://eao.com/p/19-471.035

Your product:



19-471.035 Actuator

FRONT

Front dimension:	Ø9mm
Front form:	round
Front bezel colour:	Black
Front bezel material:	Plastic

MOUNTING

Design:	raised
Mounting cut-out:	Ø 8 mm
Mounting type:	Panel mounting

OPERATING-/INDICATION PART

Lens illumination:	illuminative
Lens illumination:	illuminative

ELECTRICAL CHARACTERISTICS

Contacts:	1 NO
Switching voltage and switching current:	100 mA at 42 VAC/VDC
Switching rating:	50 V @ 0,1 A
Electric strength:	2500 VAC, 50 Hz, 1 minute, as per IEC 60512-2-11 between all terminals and earth

MECHANICAL CHARATERISTIC

Terminal:

Plug-in terminal, 2 x 0.5 mm

Contact material:

Gold

Switching action:	Maintained
Switching system:	Low-level element
Switching system:	This low-level switching element was developed for low switching voltages and currents. Single-break momentary contact, as normally open or normally closed with 4 independent points of contact.
Mechanical lifetime:	5 Mio. cycles of operation
Operating force:	1.8 N ±0.3 N
Operating Travel:	ca. 2.8 mm ± 0.2 mm
Tightening torque:	Fixing nut max. 0.2 Nm
Wire cross section:	Max. wire diameter 2 wires à 0.8 mm Max. wire cross-section of stranded cable 1 x 0.75 mm²
Weight:	0.002 kg

AMBIENT CONDITION

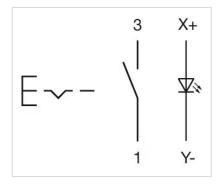
IP Protection:	IP40 front side, according to DIN EN 60529	
Operating temperature:	– 25 °C + 45 °C with filament lamp, – 25 °C + 65 °C with LED, – 25 °C + 65 °C without illumination, mounted as a block, make sure the heat can escape freely	
Storage temperature:	– 40 °C + 85 °C	
Shock resistance:	15 g for 11 ms, as per DIN/EN 60512-4-3, IEC 60068-2-27 (Single impacts, semi- sinusoidal)	

CERTIFICATE

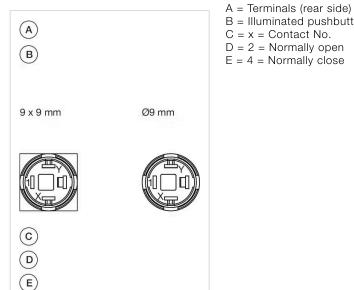
Conformities:	2011 / 65 / EC (RoHS)
REACH:	REACH compliant
RoHS:	RoHS compliant

OTHER

Short Description:	Actuator, Ø 8 mm, Ø 9 mm, illuminative, round, Black, Plastic, 1 NO, Maintained, Plug-in terminal, 2 x 0.5 mm
Internal size:	Ø 7,3 mm
Housing colour:	Black
Housing material:	Plastic
Wiring diagrams:	

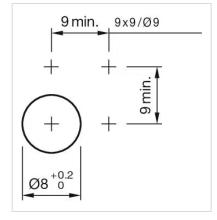


Component layouts:

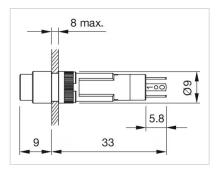


B = Illuminated (total of dot)B = Illuminated pushbuttonC = x = Contact No.D = 2 = Normally openE = 4 = Normally close

Mounting cut-outs:



Dimension drawings:



Where to Buy

	Distributor	Quantity in Stock	
Farnell	Farnell UK	265 in stock	Buy 岸
element 14	element14 Singapore	264 in stock	Buy 岸
	Mouser Electronics	66 in stock	Buy 岸
Ø DISTRELEC	Distrelec	22 in stock	Buy 岸
DigiKey	DigiKey	14 in stock	Buy 岸

Show more +

Powered by oemsecrets.com

Mouser Electronics

Authorized Distributor

Click to View Pricing, Inventory, Delivery & Lifecycle Information:

EAO:

19-471.035