# **SERIES 62N**

1/2" Package, non-turn, Dedicated Shaft

#### **FEATURES**

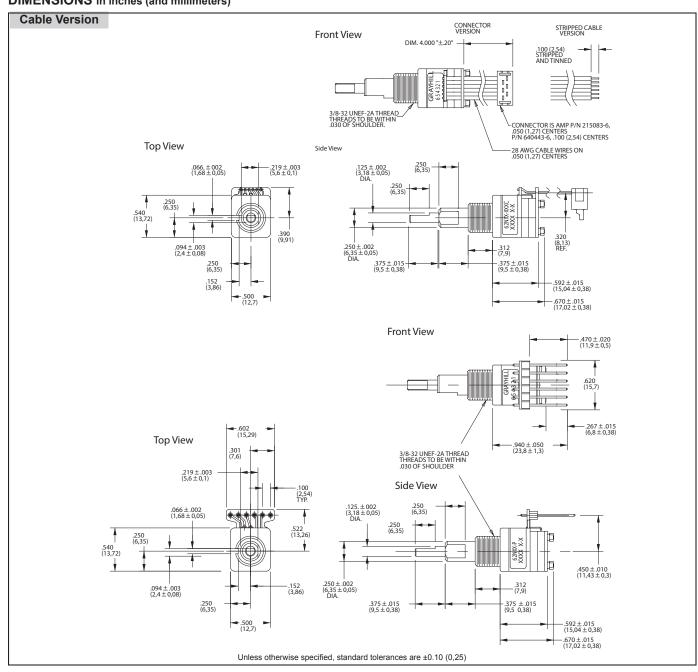
- Non-turn Pushbutton to Ensure Pushbutton Text and Orientation
- Seperate Pushbutton Function
- Low Cost
- · Economical Size
- Optically Coupled for More than a Million Cycles
- Compatible with CMOS, TTL and HCMOS Logic
- Available in 12, 16, 24, and 32 Detent Positions (Non-detent also available)
- Choices of Cable Length and Terminations

#### **APPLICATIONS**

- Global Positioning/Driver Information Systems
- Medical Equipment
- Cockpit Controls



# **DIMENSIONS** in inches (and millimeters)





#### **SPECIFICATIONS**

**Pushbutton Switch Ratings** 

Rating: at 5 Vdc, 10 mA, resistive Contact Resistance: less than 10 ohms (TTL

or CMOS compatible)

Pushbutton Life: 3 million actuations mini-

mum

Voltage Breakdown: 250 Vac between mutu-

ally insulated parts

Contact Bounce: less than 4 mS at make

and less than 10 mS at break Actuation Force: 1000 ±300g Pushbutton Travel: .010/.025 inch

**Encoder Ratings** 

Coding: 2-bit quadrature coded output Operating Voltage: 5.0 ±.25 Vdc Supply Current: 30 mA maximum@5.0 Vdc

Logic Output Characterisitics: Logic High: 3.8 Vdc minimum Logic Low: 0.8 Vdc maximum

**Mechanical Life:** 1,000,000 cycles minimum (One cycle is a rotation through all positions

and a full return)

Minimum Sink Current: 2.0 mA for 5 Vdc Power Consumption: 150mW maximum Output: open collector phototransistor Logic Rise and Fall Times: less than 30 mS

maximum

#### **Operating Torque:**

Detent: 2.0 in-oz ±70% initially
Non-Detent: less than 1.5 in-oz initially
Shaft Push Out Force: 45 lbs minimum
Mounting Torque: 15 in-lbs maximum
Terminal Strength: 15 lbs cable pull-out force

minimum

Operating Speed: 100 RPM maximum

**Environmental Ratings** 

Operating Temperature Range: -40°C to 85°C Storage Temperature Range: -55°C to 100°C Vibration Resistance: Harmonic motion with amplitude of 15G, within a varied 10 to 2000 Hz

frequency for 12 hours

Mechanical Shock: Test 1: 100G, 6 mS, half sine, 12.3 ft/s; Test 2: 100G, 6 mS, sawtooth,

9.7 ft/s

Relative Humidity: 90-95% at 40°C for 96 hours

**Materials and Finishes** 

Code Housing: Reinforced thermoplastic

Shafts: Aluminum Bushing: Zinc casting

**Shaft Retaining Ring:** Stainless steel **Detent Spring:** Stainless steel

Printed Circuit Boards: NEMA grade FR-4

gold over nickel or palladium **Terminals:** Brass, tin-plated

Mounting Hardware: One brass, nickel-plated nut and zinc-plated spring steel with clear trivalent chromate finish lockwasher supplied with each switch. (Nut is 0.094 inches thick by

0.433 inches across flats) **Rotor:** Thermoplastic

Code Housing: Thermoplastic
Pushbutton Dome: Stainless steel
Dome Retaining Disk: Thermoplastic
Pushbutton Housing: Thermoplastic
Phototransistor: Planar Silicon NPN
Infrared Emitter: Gallium aluminum arsenide
Pushbutton Contact: Brass, nickel-plated
Flex Cable: 28 AWG, stranded/top coated wire,
PVC coated on .050 or .100" centers (cabled

Header Pins: Phospher bronze, tin-plated

Spacer: Thermoplastic Endcap: Thermoplastic Non-turn Pin: Stainless steel

Backplate/Strain Relief: Stainless steel

Studs: Stainless steel

version)

Non-detent

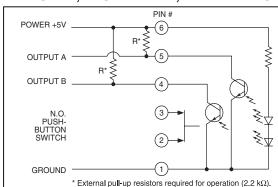
 $01 = 11.25^{\circ} \text{ or } 32 \text{ positions}$ 

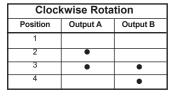
 $05 = 15^{\circ}$  or 24 positions

 $00 = 30^{\circ}$  or 12 positions

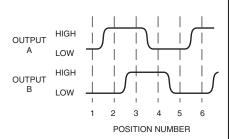
 $02 = 22.5^{\circ}$  or 16 positions

#### CIRCUITRY, TRUTH TABLE, AND WAVEFORM Standard Quadrature 2-Bit Code

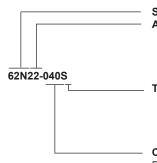




• Indicates logic high; blank indicates logic low. Code repeats every 4 positions.



# ORDERING INFORMATION



Series and Style = 1/2" package, non-turn, dedicated shaft

Angle of Throw: Detent

11 = 11.25° or 32 pos. 15 = 15° or 24 positions 22 = 22.25° or 16 positions 30 = 30° or 12 positions

Termination: S = Stripped cable; .050" centers
SH = Stripped cable; .100" centers
C = Connector; .050" centers

CH = Connector; .100" centers

P = Pin; .100" centers

**Cable Termination:** 040 = 4.0in. Cable is terminated with Amp Connector P/N 215088-6. See Amp Mateability Guide for mating connector details.

\*Eliminate cable length if ordering pins (Ex: 62N22-P)

These switches have Quadrature 2-bit code output and an optional shaft actuated pushbutton switch.

Custom materials, styles, colors, and markings are available. Control knobs available.

Available from your local Grayhill Component Distributor.

For prices and discounts, contact a local Sales Office, an authorized local Distributor, or Grayhill.

# **Mouser Electronics**

**Authorized Distributor** 

Click to View Pricing, Inventory, Delivery & Lifecycle Information:

# Grayhill:

62N15-P 62N11-070C 62N30-040S 62N22-P 62N11-060S 62N30-020C 62N11-020CH 62N11-040C 62N30-040CH 62N15-020C 62N11-040CH 62N11-020SH 62N02-P 62N30-P 62N11-065C 62N11-020S 62N15-080C 62N11-060C 62N22-040CH 62N22-110S 62N22-020S 62N11-020C 62N11-P 62N22-060C 62N22-020C 62N11-050C 62N11-040S 62N22-040S