


Flyback Transformer For Linear Technology LT8584



- Developed for Linear Technology LT8584 Isolated Monolithic Active Cell Balancer
- Designed to operate at 140 kHz
- Rated for 7-12 Watts
- 1500 Vrms, one minute isolation between primary and secondary

Core material Ferrite

Terminations RoHS tin-silver-copper over tin over nickel over phos bronze. Other terminations available at additional cost.

Weight 3.9 - 4.2 g

Ambient temperature -40°C to +85°C

Maximum part temperature +85°C (ambient + temp rise)

Storage temperature Component: -40°C to +85°C.

Tape and reel packaging: -40°C to +80°C

Resistance to soldering heat Max three 40 second reflows at +260°C, parts cooled to room temperature between cycles

Moisture Sensitivity Level (MSL) 1 (unlimited floor life at <30°C / 85% relative humidity)

Failures in Time (FIT) / Mean Time Between Failures (MTBF)

38 per billion hours / 26,315,789 hours, calculated per Telcordia SR-332 Packaging 200 per 13" reel Plastic tape: 32 mm wide, 0.5 mm thick, 24 mm pocket spacing, 11.2 mm pocket depth

PCB washing Tested to MIL-STD-202 Method 215 plus an additional aqueous wash. See Doc787 PCB Washing.pdf.

Part	Input voltage	Inductance at 0 A ²	Inductance at Ipk ³	DCR ma	x (Ohms)4	Leakage inductance	Turns ratio ⁶	Ipk ³	Output voltage
number ¹	(V)	±10% (µH)	min (µH)	pri	sec	max (μH)⁵	pri : sec	(A)	(V)
NA6252-AL_	2-8	4.0	3.6	0.010	0.053	0.075	1:1.33	7.0	9-36
NA5920-AL_	2-8	4.0	3.2	0.013	5.15	0.050	1:24	7.0	100 - 400

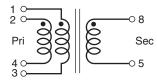
1. When ordering, please specify packaging code:

NA6252-ALD

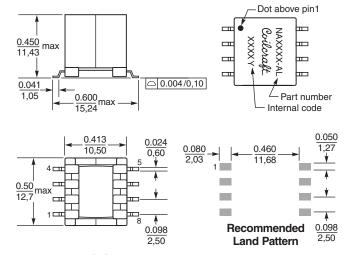
Packaging: D = 13" machine-ready reel. EIA-481 embossed plastic tape (200 parts per full reel).

- **B** = Less than full reel. In tape, but not machine ready. To have a leader and trailer added (\$25 charge), use code letter D instead.
- 2. Inductance is for the primary, measured at 150 kHz, 0.1 Vrms, 0 Adc.
- 3. Ipk is peak primary current drawn at minimum input voltage.
- 4. DCR for the primary is measured with windings connected in parallel.
- 5. Leakage inductance is for the primary, measured with secondary pins
- 6. Turns ratio is with the primary windings connected in parallel.
- 7. Electrical specifications at 25°C.

Refer to Doc 362 "Soldering Surface Mount Components" before soldering.



Primary windings to be connected in parallel on PC board



Dimensions are in inches



Mouser Electronics

Authorized Distributor

Click to View Pricing, Inventory, Delivery & Lifecycle Information:

Coilcraft:

NA6252-ALD NA5920-ALD NA5920-ALB NA6252-ALB