

Weidmüller Interface GmbH & Co. KG

Klingenbergstraße 26 D-32758 Detmold Germany

www.weidmueller.com













Sensor/actuator cables are used for wiring sensors and actuators and for transmitting data or power in various applications. The moulded cable offers connected and tested connection of the plug-in connector to the cable ex-works. The cables may be exposed to a wide range of conditions, such as humidity, dust, heat, cold, shock or vibration

Our developers have focused specifically on this issue and designed a host of different M8 and M12 sensor-actuator cables so you are bound to find the solution you need for your application.

Is there something you have not managed to find or you feel needs explanation? Talk to us!

General ordering data

Version	Sensor/actuator line, Connecting line, M12 / M12, Number of poles: 3, 10.1 m, pin, straight - socket, straight, Shielded: No, LED: No, Sheath material: PUR, Halogen: No
Order No.	9457231010
Туре	SAIL-M12GM12G-3-10.1U
GTIN (EAN)	4050118627251
Qty.	1 pc(s).

Creation date October 11, 2022 8:21:17 PM CEST



Weidmüller Interface GmbH & Co. KG

Klingenbergstraße 26 D-32758 Detmold Germany

www.weidmueller.com

Technical data

241 g				
liance				
Lead 7439-92-1	SCIP	1c533b66-fcff-4da5-b89 fd55fbf5cb55		
able				
		12 Mio		
		10 x cable diameter		
		10.1 m		
		Yes		
		10493 (80 °C / 300 V)		
	. <u></u>	Yes		
		No		
Yes		1 m		
3	AWM style	20549 (80 °C / 300 V)		
4.3 mm ± 0.2 mm		in accordance with IEC 60811:404		
In accordance with UL1581 UL / CUL FT2, in accordance with IEC	Resistant to welding beads	N		
	Chaothing colour	No black		
	<u>-</u>	5 m/s		
	·	-2580 °C		
	-	360 °/m		
No	TOTSION TESISTANCE	300 /111		
N440 / N440				
		Gold-plated		
PLIR	insulation strength	10 ⁸ Ω		
1 011	· -			
No	Plugging cycles	≥ 100		
	· -	≥ 100 IP65, IP66, IP67, IP68, when screwed in, IP69		
No	Plugging cycles	IP65, IP66, IP67, IP68,		
No 3	Plugging cycles Protection degree	IP65, IP66, IP67, IP68, when screwed in, IP69		
No 3 4 A	Plugging cycles Protection degree Rated voltage	IP65, IP66, IP67, IP68, when screwed in, IP69 250 V		
No 3 4 A Section B	Plugging cycles Protection degree Rated voltage Temperature range of housing	IP65, IP66, IP67, IP68, when screwed in, IP69 250 V -40 +85 ° C pin, straight - socket,		
No 3 4 A Section B	Plugging cycles Protection degree Rated voltage Temperature range of housing	IP65, IP66, IP67, IP68, when screwed in, IP69 250 V -40 +85 ° C pin, straight - socket,		
No 3 4 A Section B Diecast zinc	Plugging cycles Protection degree Rated voltage Temperature range of housing Version	IP65, IP66, IP67, IP68, when screwed in, IP69 250 V -40 +85 ° C pin, straight - socket, straight		
No 3 4 A Section B Diecast zinc	Plugging cycles Protection degree Rated voltage Temperature range of housing Version	IP65, IP66, IP67, IP68, when screwed in, IP69 250 V -40 +85 ° C pin, straight - socket, straight		
	Lead 7439-92-1 able 5 m/s² > 5 Mio. 5 x cable diameter brown, blue, black 0.34 mm² No PP Yes 3 4.3 mm ± 0.2 mm In accordance with UL1581 UL / CUL FT2, in accordance with IEC 60332-2-2 PUR No Yes -4080 °C No	Lead 7439-92-1 able 5 m/s² > 5 Mio. 5 x cable diameter brown, blue, black 0.34 mm² No PP Iradiation crosslinked Length of torsion Outer cladding in accordance with UL AWM style Resistance to oils 4.3 mm ± 0.2 mm In accordance with UL f CUL FT2, in accordance with IEC 60332-2-2 PUR No Yes -4080 °C No Bending cycles Bending radius, min., moving Cable length Configurable cable length Core in accordance with UL AWM style Hydrolysis and microbe resistant Irradiation crosslinked Length of torsion Outer cladding in accordance with UL AWM style Resistant to welding beads Festant to welding beads Sheathing colour Speed Temperature range, moving Torsion resistance		



Weidmüller Interface GmbH & Co. KG

Klingenbergstraße 26 D-32758 Detmold Germany

www.weidmueller.com

Technical data

Classifications

ETIM 6.0	EC001855	ETIM 7.0	EC001855
ETIM 8.0	EC001855	ECLASS 9.0	27-06-03-11
ECLASS 9.1	27-06-03-11	ECLASS 10.0	27-06-03-11
ECLASS 11.0	27-06-03-11	ECLASS 12.0	27-06-03-11

Approvals

Approvals



ROHS Conform

Downloads

Catalogues Catalogues in PDF-format



Weidmüller Interface GmbH & Co. KG

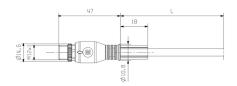
Klingenbergstraße 26 D-32758 Detmold Germany

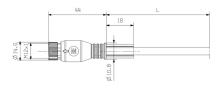
www.weidmueller.com

Drawings

Dimensioned drawing

Dimensioned drawing



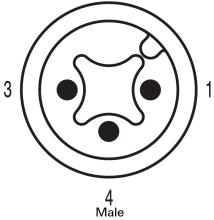


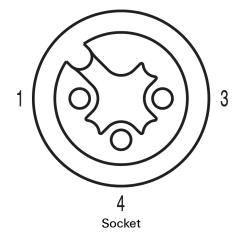
Male, straight

Pole scheme

Straight socket


Pole scheme





Wiring diagram

The ideal tool: Screwty ® with torque function





Light, securely screwed-in round plug-in connectors. Screwty set DM / VPE: 1 / Order No.: 1920000000 Adapters: M12, M12 F, M8, M8 F

Mouser Electronics

Authorized Distributor

Click to View Pricing, Inventory, Delivery & Lifecycle Information:

<u>Weidmuller</u>: 9457231010