

Features

- Smaller than a D²PAK package
- Low inductance
- Resistor electrically isolated from the backplate
- High power rating
- Compatible with lead free solder reflow temperatures
- RoHS compliant*

PWR163 Series Power Resistor

General Information

The PWR163 Series is a DPAK style surface mount power resistor. It has a very low inductance making it ideal for high frequency applications such as amplifiers for audio or wireless base stations. It has excellent pulse characteristics as well, allowing it to be used in current limiting or capacitor discharge circuits.

Electrical & Thermal Characteristics

| Parameter | Value(s) | |
|---|---------------------------------------|--|
| Resistance (See Popular Resistance Values table) | 0.02 Ω to 130 KΩ | |
| Power Rating @ 25 °C Case Temperature | 25 W | |
| Tolerance | ±1 %**, ±5 % | |
| TCR | ±100 PPM/°C | |
| Thermal Resistance - Rthj | 5.2 °C/W | |
| Inductance | 0.1 μ H maximum | |
| Operating Voltage | $\sqrt{P^*R}$ with a maximum of 250 V | |
| Dielectric Strength | 2 KV AC | |
| Insulation Resistance | 10 GΩ | |
| Operating Temperature | -55 °C to 155 °C | |

** Available for most values. Check Popular Resistance Values table.

Reliability Characteristics

| Parameter | Specification | |
|---|---------------|--|
| Short Term Overload (2x Pr for $R < 2 \Omega$, 1.6 x Pr for $R \ge 2 \Omega$, V < 1.5 x Operating Voltage) | ΔR ±0.25 % | |
| Load Life (1000 hours at rated power) | ΔR ±1.0 % | |
| Thermal Shock (-55 °C to 155 °C, 5 cycles) | ΔR ±0.5 % | |
| Resistance to Soldering Heat (10 seconds at 270 $^\circ\text{C}$) | ΔR ±0.5 % | |
| Vibration (20 G 10-2000 Hz .06 " D.A.) | ΔR ±0.25 % | |
| Moisture Sensitivity Level | 1 | |



*RoHS Directive 2015/863, Mar 31, 2015 and Annex. Specifications are subject to change without notice.

Users should verify actual device performance in their specific applications.

The products described herein and this document are subject to specific legal disclaimers as set forth on the last page of this document, and at www.bourns.com/docs/legal/disclaimer.pdf.

Material Characteristics

AEC-Q200 compliant

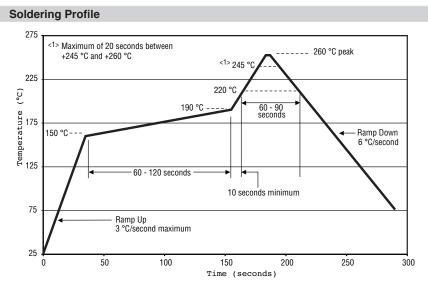
| Resistor | Thick film |
|--------------|-------------------------|
| Substrate | Alumina (AL203) |
| Housing | Ероху |
| Pins | . Tinned Copper (Sn/Cu) |
| Flammability | Conforms to UL-94V0 |

Popular Resistance Values

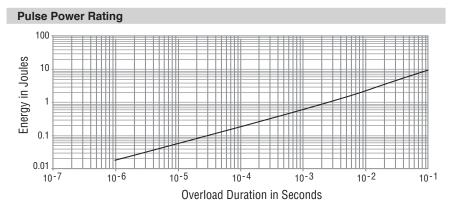
| Code | Resistance Value | Code | Resistance Value |
|------|---------------------|------|---------------------|
| R020 | 0.02 Ω*** | 1000 | 100 Ω |
| R025 | 0.025 Ω*** | 1200 | 120 Ω |
| R030 | 0.03 Ω*** | 1500 | 150 Ω |
| R033 | 0.033 Ω*** | 2000 | 200 Ω |
| R040 | 0.04 Ω*** | 2500 | 250 Ω |
| R050 | 0.05 Ω*** | 3000 | 300 Ω |
| R075 | 0.075 Ω*** | 3300 | 330 Ω |
| R100 | 0.1 Ω | 4000 | 400 Ω |
| R150 | 0.15 Ω | 4700 | 470 Ω |
| R200 | 0.2 Ω | 5000 | 500 Ω |
| R250 | 0.25 Ω | 5600 | 560 Ω |
| R300 | 0.3 Ω | 7500 | 750 Ω |
| R330 | 0.33 Ω | 1001 | 1.0 KΩ |
| R400 | 0.4 Ω | 1501 | 1.5 KΩ |
| R500 | 0.5 Ω | 2001 | 2.0 KΩ |
| R750 | 0.75 Ω | 2501 | 2.5 KΩ |
| 1R00 | 1 Ω | 3001 | 3.0 KΩ |
| 1R50 | 1.5 Ω | 3301 | 3.3 KΩ |
| 2R00 | 2 Ω | 4001 | 4.0 KΩ |
| 2R50 | 2.5 Ω | 5001 | 5.0 KΩ |
| 3R00 | 3Ω | 7501 | 7.5 KΩ |
| 3R30 | 3.3 Ω | 1002 | 10 KΩ |
| 4R00 | 4 Ω | 1502 | 15 KΩ |
| 5R00 | 5 Ω | 2002 | 20 KΩ |
| 7R50 | 7.5 Ω | 2502 | 25 KΩ |
| 8R00 | 8 Ω | 3002 | 30 KΩ |
| 10R0 | 10 Ω | 3302 | 33 KΩ |
| 12R0 | 12 Ω | 4002 | 40 KΩ |
| 15R0 | 15 Ω | 4702 | 47 ΚΩ |
| 20R0 | 20 Ω | 5002 | 50 KΩ |
| 25R0 | 25 Ω | 5602 | 56 KΩ |
| 27R0 | 27 Ω | 6802 | 68 KΩ |
| 30R0 | 30 Ω | 7502 | 75 KΩ |
| 33R0 | 33 Ω | 8202 | 82 KΩ |
| 40R0 | 40 Ω | 1003 | 100 KΩ |
| 47R0 | 47 Ω | 1153 | 115 KΩ |
| 50R0 | 50 Ω | 1203 | 120 KΩ |
| 56R0 | 56 Ω | 1253 | 125 KΩ |
| 75R0 | 75 Ω | 1303 | 130 KΩ |

*** 5 % Tolerance

PWR163 Series Power Resistor



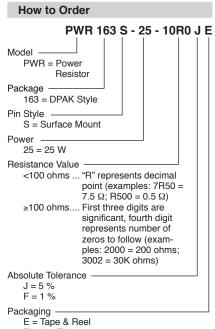
Power dissipation is 2.8 W at an ambient temperature of 25 °C when mounted on a double-sided copper board using FR4 standard, 70 μ m of copper, 39 x 30 x 1.6 mm.



The energy absorbed by the resistor expressed in Joules can be calculated by multiplying the peak power of the pulse in watts times the length of the pulse in seconds.

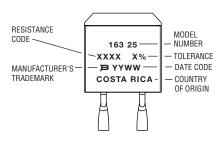
The energy should not exceed the limits shown in the graph. The overload voltage should not exceed 1.5 times the maximum operating voltage.

BOURNS

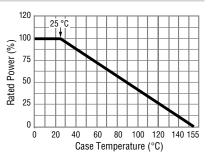




Typical Part Marking



Derating Curve



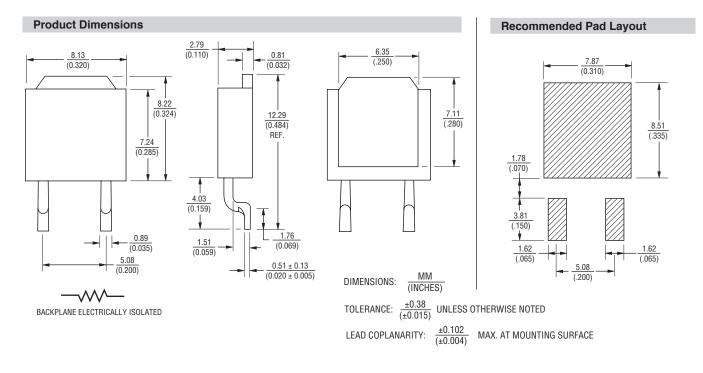
Specifications are subject to change without notice.

Users should verify actual device performance in their specific applications.

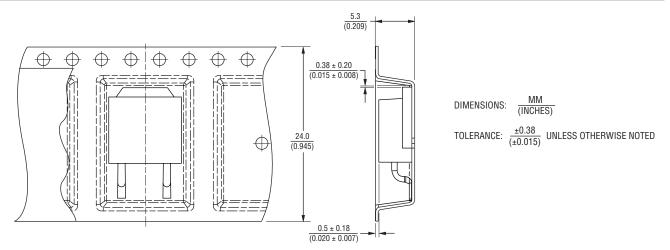
The products described herein and this document are subject to specific legal disclaimers as set forth on the last page of this document, and at www.bourns.com/docs/legal/disclaimer.pdf.

PWR163 Series Power Resistor

BOURNS



Packaging Specifications



Specifications are subject to change without notice.

Users should verify actual device performance in their specific applications.

The products described herein and this document are subject to specific legal disclaimers as set forth on the last page of this document, and at www.bourns.com/docs/legal/disclaimer.pdf.

Legal Disclaimer Notice

This legal disclaimer applies to purchasers and users of Bourns[®] products manufactured by or on behalf of Bourns, Inc. and its affiliates (collectively, "Bourns").

Unless otherwise expressly indicated in writing, Bourns[®] products and data sheets relating thereto are subject to change without notice. Users should check for and obtain the latest relevant information and verify that such information is current and complete before placing orders for Bourns[®] products.

The characteristics and parameters of a Bourns[®] product set forth in its data sheet are based on laboratory conditions, and statements regarding the suitability of products for certain types of applications are based on Bourns' knowledge of typical requirements in generic applications. The characteristics and parameters of a Bourns[®] product in a user application may vary from the data sheet characteristics and parameters due to (i) the combination of the Bourns[®] product with other components in the user's application, or (ii) the environment of the user application itself. The characteristics and parameters of a Bourns[®] product also can and do vary in different applications and actual performance may vary over time. Users should always verify the actual performance of the Bourns[®] product in their specific devices and applications, and make their own independent judgments regarding the amount of additional test margin to design into their device or application to compensate for differences between laboratory and real world conditions.

Unless Bourns has explicitly designated an individual Bourns[®] product as meeting the requirements of a particular industry standard (e.g., ISO/TS 16949) or a particular qualification (e.g., UL listed or recognized), Bourns is not responsible for any failure of an individual Bourns[®] product to meet the requirements of such industry standard or particular qualification. Users of Bourns[®] products are responsible for ensuring compliance with safety-related requirements and standards applicable to their devices or applications.

Bourns[®] products are not recommended, authorized or intended for use in nuclear, lifesaving, life-critical or life-sustaining applications, nor in any other applications where failure or malfunction may result in personal injury, death, or severe property or environmental damage. Unless expressly and specifically approved in writing by two authorized Bourns representatives on a case-by-case basis, use of any Bourns[®] products in such unauthorized applications might not be safe and thus is at the user's sole risk. Life-critical applications include devices identified by the U.S. Food and Drug Administration as Class III devices and generally equivalent classifications outside of the United States.

Bourns expressly identifies those Bourns[®] standard products that are suitable for use in automotive applications on such products' data sheets in the section entitled "Applications." Unless expressly and specifically approved in writing by two authorized Bourns representatives on a case-by-case basis, use of any other Bourns[®] standard products in an automotive application might not be safe and thus is not recommended, authorized or intended and is at the user's sole risk. If Bourns expressly identifies a sub-category of automotive application in the data sheet for its standard products (such as infotainment or lighting), such identification means that Bourns has reviewed its standard product and has determined that if such Bourns[®] standard product is considered for potential use in automotive applications, it should only be used in such sub-category of automotive applications. Any reference to Bourns[®] standard product in the data sheet as compliant with the AEC-Q standard or "automotive grade" does not by itself mean that Bourns has approved such product for use in an automotive application.

Bourns[®] standard products are not tested to comply with United States Federal Aviation Administration standards generally or any other generally equivalent governmental organization standard applicable to products designed or manufactured for use in aircraft or space applications. Bourns expressly identifies Bourns[®] standard products that are suitable for use in aircraft or space applications on such products' data sheets in the section entitled "Applications." Unless expressly and specifically approved in writing by two authorized Bourns representatives on a case-by-case basis, use of any other Bourns[®] standard product in an aircraft or space application might not be safe and thus is not recommended, authorized or intended and is at the user's sole risk.

The use and level of testing applicable to Bourns[®] custom products shall be negotiated on a case-by-case basis by Bourns and the user for which such Bourns[®] custom products are specially designed. Absent a written agreement between Bourns and the user regarding the use and level of such testing, the above provisions applicable to Bourns[®] standard products shall also apply to such Bourns[®] custom products.

Users shall not sell, transfer, export or re-export any Bourns[®] products or technology for use in activities which involve the design, development, production, use or stockpiling of nuclear, chemical or biological weapons or missiles, nor shall they use Bourns[®] products or technology in any facility which engages in activities relating to such devices. The foregoing restrictions apply to all uses and applications that violate national or international prohibitions, including embargos or international regulations. Further, Bourns[®] products and Bourns technology and technical data may not under any circumstance be exported or re-exported to countries subject to international sanctions or embargoes. Bourns[®] products may not, without prior authorization from Bourns and/or the U.S. Government, be resold, transferred, or re-exported to any party not eligible to receive U.S. commodities, software, and technical data.

To the maximum extent permitted by applicable law, Bourns disclaims (i) any and all liability for special, punitive, consequential, incidental or indirect damages or lost revenues or lost profits, and (ii) any and all implied warranties, including implied warranties of fitness for particular purpose, non-infringement and merchantability.

For your convenience, copies of this Legal Disclaimer Notice with German, Spanish, Japanese, Traditional Chinese and Simplified Chinese bilingual versions are available at:

Web Page: <u>http://www.bourns.com/legal/disclaimers-terms-and-policies</u> PDF: <u>http://www.bourns.com/docs/Legal/disclaimer.pdf</u>

Mouser Electronics

Authorized Distributor

Click to View Pricing, Inventory, Delivery & Lifecycle Information:

Bourns:

| PWR163S-25-1R00J PWR163S-25-2R20F PWR163S-25-2R20J PWR163S-25-47R0F PWR163S-25-47R0J |
|---|
| |
| |
| |
| |
| PWR163S-25-1R50F PWR163S-25-R500J PWR163S-25-12R0J PWR163S-25-R200J PWR163S-25-1R00FE |
| PWR163S-25-R750J PWR163S-25-30R0FE PWR163S-25-8200F PWR163S-25-7500FE PWR163S-25-2R50J |
| PWR163S-25-3300FE PWR163S-25-3000FE PWR163S-25-56R0J PWR163S-25-R330FE PWR163S-25-15R0J |
| PWR163S-25-R200FE PWR163S-25-2R00F PWR163S-25-R100FE PWR163S-25-4R00JE PWR163S-25-5R00JE |
| PWR163S-25-R025JE PWR163S-25-75R0FE PWR163S-25-39R0J PWR163S-25-7R50J PWR163S-25-50R0FE |
| |
| <u>PWR163S-25-7R50FE</u> <u>PWR163S-25-56R0F</u> <u>PWR163S-25-R033J</u> <u>PWR163S-25-33R0J</u> <u>PWR163S-25-R033JE</u> |
| PWR163S-25-27R0J PWR163S-25-R050JE PWR163S-25-1200JE PWR163S-25-R400FE PWR163S-25-33R0F |
| PWR163S-25-20R0JE PWR163S-25-15R0FE PWR163S-25-3R00F PWR163S-25-3600FE PWR163S-25-5R60J |
| PWR163S-25-2500FE PWR163S-25-3R00FE PWR163S-25-4700J PWR163S-25-25R0FE PWR163S-25-6800JE |
| PWR163S-25-R500FE PWR163S-25-15R0JE PWR163S-25-3301J PWR163S-25-4422JE PWR163S-25-1500FE |
| PWR163S-25-1802FE PWR163S-25-5R00FE PWR163S-25-2R00J PWR163S-25-40R0FE PWR163S-25-4301FE |
| PWR163S-25-1000FE PWR163S-25-1201J PWR163S-25-27R0F PWR163S-25-7R50F PWR163S-25-15R0F |
| PWR163S-25-2R50F PWR163S-25-8201FE PWR163S-25-40R0J PWR163S-25-5600FE PWR163S-25-3002J |
| PWR163S-25-40R0F PWR163S-25-5R60F PWR163S-25-R250FE PWR163S-25-2R00FE PWR163S-25-R750FE |