
SHROUDED.025"SQ **POST HEADERS**

(2.54 mm) .100" PITCH • TSS/HTSS/ZSS SERIES



TSS/HTSS/ZSS

Mates:

SSW, SSQ, ESW, ESQ, SSM, BCS

SPECIFICATIONS

Insulator Material:

TSS, ZSS=Black Glass Filled Polyester HTSS=Natural PCT Insulation Resistance: 5000 M Ω min Terminal Material: Phosphor Bronze
Plating: Au or Sn over
50 µ" (1.27 µm) Ni
Operating Temp Range:
-55 °C to +125 °C with Gold
-55 °C to +105 °C with Tin
Withstanding Voltage: Withstanding Voltage:

PROCESSING

Lead-Free Solderable:

HTSS=Yes TSS, ZSS=No, Lead Wave only SMT Lead Coplanarity: (0.15 mm) .006" max* *(.004" stencil solution may be available; contact ipg@samtec.com)

SERIES



NO. PINS PER ROW



PLATING OPTION

ROW OPTION

TSS = Connector Strip

HTSS = High Temp Connector Strip

03 (TSS only)

05, 07, 08, 10, 12, 13, 15, 17, 20, 25, 32, 36 (Standard sizes)

Specify LEAD **STYLE** from chart

= Gold flash on post, Matte Tin on tail (Not available on -DV)

> = 10 µ" (0.25 µm) Gold on post, Matte Tin on tail

> > -T= Matte Tin

LEAD STYLE

-04

-05

-D
= Double Row
Through-hole
(lead style -01,
-02 & -03 only)

-DV Double Row Surface Mount (lead style –01 only)

(HTSS only) -D-RA

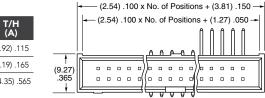
= Double Row Right-angle (lead style –04 & -05 only)



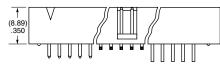
ZSS

(9.27) .365

(8.89 350









-DV (HTSS ONLY)



-D-RA

ALSO AVAILABLE MOQ Required

Other sizes Other platings Alignment Pins Single Row Locking Leads Polarized

03, 05, 07, 08, 10, 12, 13, 15,

17, 20, 25, 32, 36 (Standard sizes)

(2.54) .100 x No. of Positions + (3.81) .150 -(2.54) .100 x No. of Positions + (1.27) .050 --

.

.

NO. PINS PER ROW

Specify LEAD **STYLE** from chart

LEAD

STYLE

PLATING OPTION



RIGHT ANGLE

(B)

(3.30) .130

(5.84) .230

BODY HEIGHT

> -"XXXX" = Body Height

-L
$= 10 \mu$ " (0.25 μ m
Gold on post,
Matte Tin on tail

-F

= Gold flash on post,

Matte Tin on tail

= Matte Tin

	-	_	I		

(2.29) .090 MIN	BODY	C (OAL)
†	_ • •	

9 9		1	-
lote:			

For added mechanical stability, Samtec recommends mechanical board spacers be used in applications with gold or selective gold plated connectors. Contact ipg@samtec.com for more information.

LEAD STYLE	C (OAL)	MAX BODY HEIGHT
-01	(16.00) .630	(13.72) .540
-02	(18.54) .730	(16.26) .640
-03	(21.08) .830	(18.80) .740
-04	(23.62) .930	(21.34) .840
-05	(26.16) 1.030	(23.88) .940
-06	(28.70) 1.130	(26.42) 1.040
-07	(31.24) 1.230	(28.96) 1.140
-08	(33.78) 1.330	(31.50) 1.240
-09	(36.32) 1.430	(34.04) 1.340

Some lengths, styles and options are non-standard, non-returnable. ZSS is non-standard, non-returnable.

Mouser Electronics

Authorized Distributor

Click to View Pricing, Inventory, Delivery & Lifecycle Information:

Samtec:

ZSS-108-05-G-D-915