# **LOW PROFILE SMT HEADER**

(2.00 mm) .0787" PITCH • TMM SERIES

TMM

NO. PINS

PER ROW

02 thru 40



#### **TMM**

**Board Mates:** 

CLT, SQT, SQW, ESQT, TLE, SMM, MMS

**Cable Mates:** 

**TCSD** 

#### **SPECIFICATIONS**

Insulator Material: Black Liquid Crystal Polymer
Terminal Material: Phosphor Bronze Plating:

Sn or Au over 50 µ" (1.27 µm) Ni Current Rating:

3.2 A per pin (2 pins powered) Operating Temp Range: -55 °C to +105 °C with Tin; -55 °C to +125 °C with Gold

Voltage Rating: 281 VAC mated with SQW; 250 VAC mated with SQT

#### **PROCESSING**


Lead-Free Solderable:

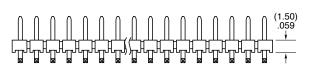
SMT Lead Coplanarity:

(0.15 mm) .006" max\* \*(.004" stencil solution may be available; contact ipg@samtec.com)

#### **ALSO AVAILABLE**

Other plating (MOQ Required)





#### **PLATING** STYLE **OPTION**

Specify LEAD STYLE from chart

= Gold flash on post, Matte Tin on tail

= 10 μ" (0.25 μm) Gold on post, Matte Tin on tail

**-S** = 30 μ" (0.76 μm) Gold on post, Matte Tin on tail

> -T = Matte Tin

#### ROW **OPTION**

SM

-S Single Row

-D Double Row

### **OPTION**

-A Alignment Pin (Metal or plastic at Samtec's discretion) (5 positions minimum) (-D only)

-"XXX"

= Polarized Position (Specify position of omitted pin)

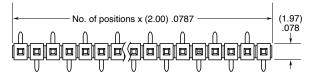
= Pick & Place Pad (3 positions minimum)

-TR

= Tape & Reel (3 thru 36 positions only)

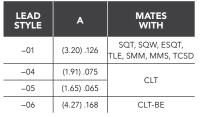
**-FR** = Full Reel Tape & Reel

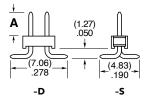
(must order max. quantity per reel; contact Samtec for quantity breaks) (3 thru 36 positions only)











#### Note:

Some lengths, styles and options are non-standard, non-returnable.

## **Mouser Electronics**

**Authorized Distributor** 

Click to View Pricing, Inventory, Delivery & Lifecycle Information:

### Samtec:

TMM-108-06-L-D-SM-M