





## (0.50 mm) .0197" PITCH • QTH/QSH SERIES

PINS PER ROW NO. OF PAIRS

-030, -060,

-090

(60 total pins per

bank = -D

-020, -040,

-060

(20 pairs per bank = -D-DP)

IFAD

STYLE

Specify

LEAD

**STYLE** 

from

chart

**HEIGHT** 

QTH **Board Mates: QSH** 

**QSH Board Mates:** OTH

QTH/QSH Cable Mates: HQCD, HQDP

Standoffs:

#### **SPECIFICATIONS**

Insulator Material: Liquid Crystal Polymer Contact Material: Plating: Au or Sn over 50 μ" (1.27 μm) Ni **Operating Temp Range:** -55 °C to +125 °C **Current Rating:** Contact: 2 A per pin (2 pins powered) Ground Plane: Ground Plane: 25 A per ground plane (1 ground plane powered) **Voltage Rating:** 175 VAC/247 VDC Max Cycles:

SIYLE		
-01	(4.27) .168	(5.00) .197
-02	(7.26) .286	(8.00) .315
-03	(10.27) .404	(11.00) .433
-04	(15.25) .600	(16.00) .630
-05	(18.26) .718	(19.00) .748
-07	(24.24) .954	(25.00) .984
-09	(13.26) .522	(14.00) .551

<sup>\*</sup>Processing conditions will affect mated height. See SO Series for board space tolerances

(20 pairs per bank = -D-DP)

#### -F = Gold flash on contact, Matte Tin on tail

**PLATING** 

OPTION

**-L** = 10 μ" (0.25 μm) Gold on contact, Matte Tin on tail

**-C** = 50 μ" (1.27 μm) Electro-Polished Selective Gold on contact, Matte Tin on tail (passes 10 year MFG testing)

#### -D Single Ended

-D-DP = Differential Pair (-01 only)

-K = (7.00 mm) .275" DIA Polyimide film Pick & Place Pad (Not available with -05 & -07 lead style)

OTHER OPTIONS

-L= Latching Option (-0'1 lead style only) (Not available on -060 (-D-DP) & -090)

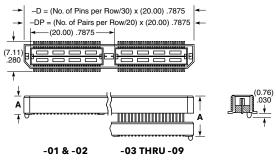
Option (Not available on

-060 (-D-DP) & -090)

Leave blank for Tray Packaging

> -TR =Tape & Reel (Not available with -05 & -07 lead style)

**-FR** = Full Reel Tape & Reel (must order max quantity per reel; contact Samtec for quantity breaks) (Not available with -05 & -07 lead style)



View complete specifications at: samtec.com?QTH

#### **PROCESSING**

#### Lead-Free Solderable:

#### SMT Lead Coplanarity:

(0.10 mm) .004" max (030-060) (0.15 mm) .006" max (090)\* \*(.004" stencil solution may be available; contact

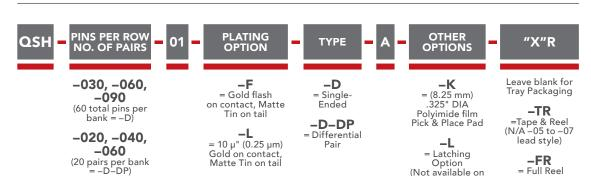
ipg@samtec.com) **Board Stacking:**For applications requiring more than two connectors contact ipg@samtec.com

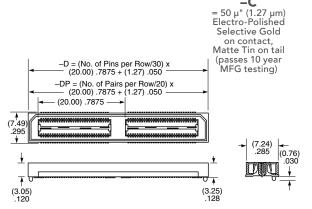
### **STANDARDS**

Visit samtec.com/standards for more information.



### Some lengths, styles and options are non-standard, non-returnable.





View complete specifications at: samtec.com?QSH

Tape & Reel

(must order max quantity per reel; contact Samtec

for quantity breaks))

# **Mouser Electronics**

**Authorized Distributor** 

Click to View Pricing, Inventory, Delivery & Lifecycle Information:

# Samtec:

QTH-150-06-L-D QTH-030-02-L-D-A-FL-K