





(0.50 mm) .0197" PITCH • QTH/QSH SERIES

PINS PER ROW NO. OF PAIRS

-030, -060,

-090

(60 total pins per

bank = -D

-020, -040,

-060

(20 pairs per bank = -D-DP)

IFAD

STYLE

Specify

LEAD

STYLE

from

chart

HEIGHT

QTH **Board Mates: QSH**

QSH Board Mates: OTH

QTH/QSH Cable Mates: HQCD, HQDP

Standoffs:

SPECIFICATIONS

Insulator Material: Liquid Crystal Polymer Contact Material: Plating: Au or Sn over 50 μ" (1.27 μm) Ni **Operating Temp Range:** -55 °C to +125 °C **Current Rating:** Contact: 2 A per pin (2 pins powered) Ground Plane: Ground Plane: 25 A per ground plane (1 ground plane powered) **Voltage Rating:** 175 VAC/247 VDC Max Cycles:

SIYLE		
-01	(4.27) .168	(5.00) .197
-02	(7.26) .286	(8.00) .315
-03	(10.27) .404	(11.00) .433
-04	(15.25) .600	(16.00) .630
-05	(18.26) .718	(19.00) .748
-07	(24.24) .954	(25.00) .984
-09	(13.26) .522	(14.00) .551

^{*}Processing conditions will affect mated height. See SO Series for board space tolerances

(20 pairs per bank = -D-DP)

-F = Gold flash on contact, Matte Tin on tail

PLATING

OPTION

-L = 10 μ" (0.25 μm) Gold on contact, Matte Tin on tail

-C = 50 μ" (1.27 μm) Electro-Polished Selective Gold on contact, Matte Tin on tail (passes 10 year MFG testing)

-D Single Ended

-D-DP = Differential Pair (-01 only)

-K = (7.00 mm) .275" DIA Polyimide film Pick & Place Pad (Not available with -05 & -07 lead style)

OTHER OPTIONS

-L= Latching Option (-0'1 lead style only) (Not available on -060 (-D-DP) & -090)

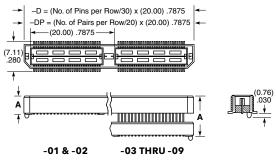
Option (Not available on

-060 (-D-DP) & -090)

Leave blank for Tray Packaging

> -TR =Tape & Reel (Not available with -05 & -07 lead style)

-FR = Full Reel Tape & Reel (must order max quantity per reel; contact Samtec for quantity breaks) (Not available with -05 & -07 lead style)



View complete specifications at: samtec.com?QTH

PROCESSING

Lead-Free Solderable:

SMT Lead Coplanarity:

(0.10 mm) .004" max (030-060) (0.15 mm) .006" max (090)* *(.004" stencil solution may be available; contact

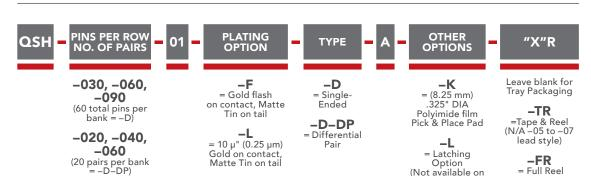
ipg@samtec.com) **Board Stacking:**For applications requiring more than two connectors contact ipg@samtec.com

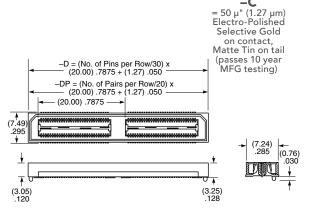
STANDARDS

Visit samtec.com/standards for more information.



Some lengths, styles and options are non-standard, non-returnable.





View complete specifications at: samtec.com?QSH

Tape & Reel

(must order max quantity per reel; contact Samtec

for quantity breaks))

Mouser Electronics

Authorized Distributor

Click to View Pricing, Inventory, Delivery & Lifecycle Information:

Samtec:

QTH-030-03-F-D-LC-K-TR QTH-060-10-H-D-A