## **Technical Data Sheet**



SPDT Ramses SMA 18GHz Latching 28Vdc Pins Terminals

PAGE 1/2 ISSUE 22-03-22 SERIE : SPDT PART NUMBER : R570433000

## RF CHARACTERISTICS

Frequency range : 0 - 18 GHz Impedance : 50 Ohms

Frequency (GHz)	DC - 3	3 - 8	8 - 12.4	12.4 - 18
VSWR max	1.10	1.20	1.20	1.40
Insertion loss max	0.15 dB	0.20 dB	0.25 dB	0.35 dB
Isolation min	80 dB	75 dB	65 dB	60 dB
Average power (*)	240 W	150 W	120 W	100 W

#### **ELECTRICAL CHARACTERISTICS**

Actuator : LATCHING
Nominal current \*\* : 80 mA

Actuator voltage (Vcc) : 28V (24 to 30V) / NEGATIVE COMMON Terminals : solder pins (250°C max. / 30 sec.)

#### MECHANICAL CHARACTERISTICS

Connectors : SMA female per MIL-C 39012

Life : 10 million cycles

Switching Time\*\*\* : < 10 msConstruction : Splashproof
Weight : < 45 g

## **ENVIRONMENTAL CHARACTERISTICS**

Operating temperature range : -40°C to +85°C Storage temperature range : -55°C to +85°C

(\* Average power at 25°C per RF Path)

(\*\* At 25° C ±10%)

(\*\*\* Nominal voltage; 25° C)



This document contains proprietary information and such information shall not be disclosed to any third party for any purpose whatsoever or used for manufacturing purposes without prior written agreement from Radiall. The data defined in this document are given as an indication, in the effort to improve our products; we reserve the right to make any changes judged necessary.

# **Technical Data Sheet**



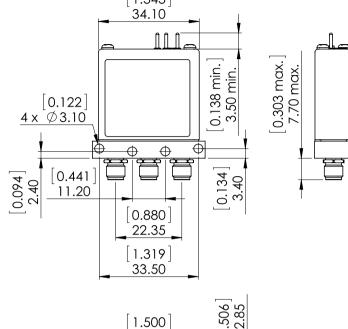
SPDT Ramses SMA 18GHz Latching 28Vdc Pins Terminals

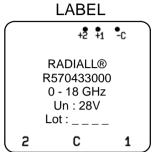
PAGE 2/2 ISSUE 22-03-22 SERIE : SPDT PART NUMBER : R570433000

DRAWING

[1.343]
34.10

[1.528 max.] 38.80 max.

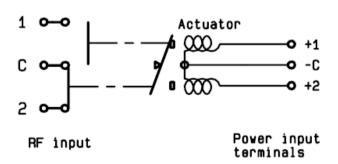




38.10

General tolerances: ±0,5 mm [0,02 in]

## SCHEMATIC DIAGRAM



Voltage	RF Continuity	
-C +1	$C \leftrightarrow 1$	
-C +2	$C \leftrightarrow 2$	

# **Mouser Electronics**

**Authorized Distributor** 

Click to View Pricing, Inventory, Delivery & Lifecycle Information:

Radiall:

R570433000