## Adaptor-5V1A SPECIFICATION

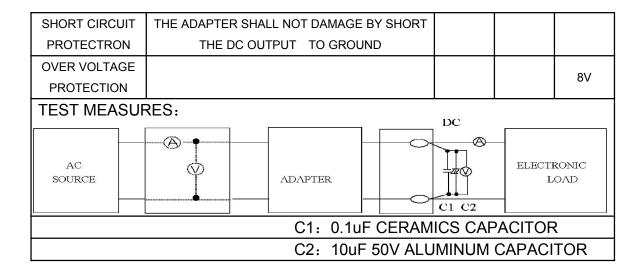
Adapter Specification Sheet



PRODUCT	ADAPTOR-5V1A	BASED ON	
INPUT	AC:100-240V DC: 5V1A	THE STANDARD	
ADAPTERS		OF CE FCC	
VER	A1	UL KCC	
		SAA C-TICK	
DATE	11/04/2014	ROHS	

YHY	DESCRIPTION	SWITCHING POWER	SHEET NO. VER:	A1
	ADAPTERS		PART NO.	
1.INPUT F	REQUIREMENT			
2.OUTPUT	SPECIFICATION			
3.MECHAN	liCAL			
4.RELIABILITY				
5.ENVIRONMENT				
6.OUTLOO	KING			
7.SAFETY				
8. QC CHECK				
9. Production of appearance drawing				
10. Label				
11.circuit drawir	ng			
12.Packing				

	DESCRIPTION	SWITCHING			IEET NO	
YHY	POWE	POWER	VER:		ER:	A1
	ADAPTERS				ART NO.	
	1 INPUT	REQUIREMENT				
ITEM	SPECIFIC	-	М	IN	TYP.	MAX
NORMAL AC				.,	100Vac/	
INPUT VOLTAGE	SINGLE	PHASE	100	Vac	240Vac	240Vac
AC INPUT					1001/00/	
VOLTAGE	SINGLE	PHASE	90\	/ac	100Vac/	264Vac
RANGE					240Vac	
AC INPUT			47		50/0011-	C011-
FREQUENCY	SINGLE	PHASE	47	Hz	50/60Hz	63Hz
AC INPUT	TYPICAL INPUT VOLTAG	GE& OUTPUT AT FULL				800mA
CURRENT	LOA	D.				800mA
AC INRUSH	TYPICAL INPUT VOLTAGE& OUTPUT AT FULL					20A
CURRENT	LOAD , 25℃.					20A
EFFICIENCY	TYPICAL INPUT VOLTAG	GE& OUTPUT AT FULL	80	0/		
EFFICIENCI	LOAD			/0		
	2.OUTPUT	SPECIFICATION				
ITEM	SPECIFIC	CATION	М	IN	TYP.	MAX
NORMAL DC						
OUTPUT					5Vdc	
VOLTAGE						
DC OUTPUT						
VOLTAGE	TYPICAL OUTPUT	VOLTAGE ±5%	4.7	5V		5.25V
RANGE						
LOAD CURRENT			0	A		1A
RANGE						
PEAK LOAD	TIME<	:60.5				1.5A
CURRENT						1.07
RIPPLE	TYPICAL INPUT VOLTA	AGE , TYPICAL LOAD				50mV
	CURREN	T , 25℃				
HOLD-UP TIME	AT TYPICAL INPUT VOL	TAGE AND FULL LOAD	10	nS		
TURN-ON DELAY	TYPICAL INPUT VOLTAGE AND TYPICAL LOAD CURRENT					38
OVER CURRENT PROTECTION	AUTO REC	COVERY				1.5A



YHY		SWITCHING	SHEET NO	
	DESCRIPTION	POWER	VER:	A1
	ADAPTERS		PART NO.	

3.MECHANICAL					
ITEM	SPECIFICATION OR TEST CONDITION	ACCEPTANCE CRITERIA			
	NORMAL TEMPERATURE	NO SHORT CIRCUIT		CUIT	
	THE CORD SHALL WITHSTAND WEIGHT OF 200g, SWINGING FROM	NO BREAKAGE OF THE CO		HE CORD	
	LEFT TO RIGHT AT AN ANGLE OF 60 DEG. 1000CYCLE TIMES MIN.				
BENDING TEST	S/R SHALL WITHSTAND WEIGHT OF 1N. SWINGING FROM LEFT TO				
	RIGHT AT AN ANGLE OF 60DEG. 1000CYCLE TIMES MIN.				
	BENDING SPEED 40CYCLE/MINUTE				
	FREQUENCY RANGE:10~55Hz				
VIBRATION	AMPLITUDE:1.5mm	THERE SHALL BE NO ABNORMALITY ON THE			
VIBRATION	ACCELERATION: 1G				
	SWEEP 1 MINUTE FOR X,Y,Z,AXIS EACH	AND OPERATING			
	4.RELIABILITY				
ITEM	TEST CONDITION ACCEPTANCE CRIT			RITERIA	

TEMPERATURE UP WITH	TEST AT SURFACE OF THE CASE WITH TYPICAL	TEMPERATURE UP UNDER		
TYPICAL LOAD	AC INPUT AND TYPICAL LOAD IN OUTPUT	35 DEGR	35 DEGREES	
	50/60Hz			
	BETWEEN INPUT&OUTPUT 3000Vac 60 SECONDS 10mA	NO DAM	AGE	
HI-POT TEST	IT IS BASE ON EN60950 5.2.2 TEST PROCEDURE.			
	FOR MASS PRODUCTION, IT IS TESTED BY 3.3KV/1 SECOND.			
INSULATION RESISTANCE	INPUT TO OUTPUT, DC 500V	>100MΩ		
MTBF	TYPICAL INPUT&FULL LOAD , 25℃	50000 HOURS		
LIFE	TYPICAL INPUT&FULL LOAD, 40°C	1YEARS ABOVE		
	TYPICAL INPUT&FULL LOAD, 25℃	2YEARS ABOVE		
BURN-IN	AT 30℃(±10℃),NORMAL INPUT VOLTAGE	2~4 HOURS		
	5.ENVIRONMENT	•		•
ITEM	SPECIFICATION OR TEST CONDITION	min.	typ.	max.
OPERATING TEMPERATURE		<b>0</b> °C		<b>40</b> ℃
STORAGE TEMPERATURE		- <b>20</b> °C		<b>85</b> ℃
OPERATING HUMILITY	NON-CONDENSING	5%RH		90%RH
STORAGE HUMILITY	NON-CONDENSING	5%RH		90%RH

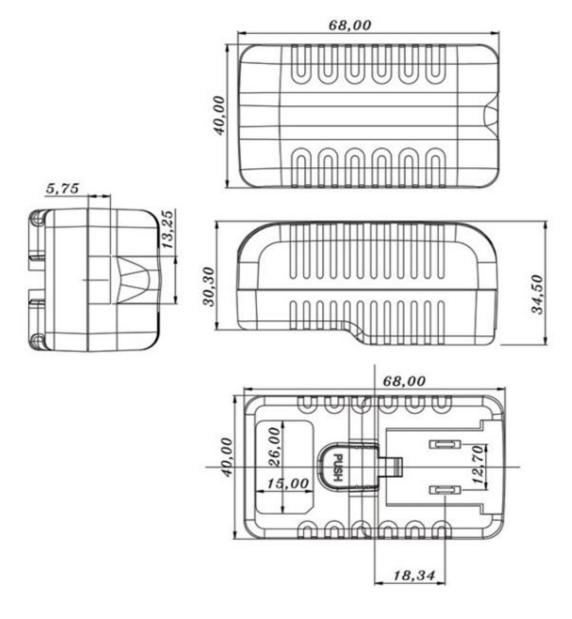
YHY		SWITCHING	SHEET NO	
	DESCRIPTION	POWER	VER:	A1
	ADAPTERS		PART NO.	

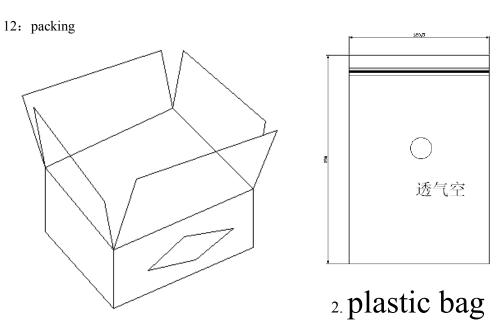
	6.01	UTLOOKING				
DIMENSION		68(L)X40(W)X35(H)mm				
WEIGHT		ABOUT 130g				
DC OUTPUT TYPE		<b> (- +</b> 2. 35*0. 7r		*0. 7 <b>mm</b>		
DC OUTPUT CABLE	DC1.5M					
INDICATION		LABEL				
CASE MATERIAL						
PCB MATERIAL	C-5'	W				
	7	'.SAFETY				
COMPLY SAFETY	STANDARD	FILE NO.				
STANDARDS						
EMI						
	8.0	QC CHECK				
ALL OF TH		BE CHECKED BEFORE S	SHIPI	MENT,	CHECK	
(1)DC PLUG F	POLE CHECK	Miss Liu				
(2)OCP FUNC	TION CHECK	Mr. Lai				
(3)DCOUTPUT VOLTAGE CHECK		Miss Lee				
(4)HIPOT&INSULATION CHECK		Mr. Chen				
(5)OUTLOOKI	(5)OUTLOOKING CHECK Miss Lee					

YHY	DESCRIPTION	SWITCHING	SHEET NO	
	DESCRIPTION	POWER	VER:	A1
	ADAPTERS		PART NO.	

## 9. Production of appearance drawing







Page 8

www.4dsystems.com.au

1. BOX

## Packaging: Outside box : L 46\*W41\*H24.5 bag:L190\*W120 Quantity:50PCS/CTN

APPROVED BY:

CHECKED BY :

ISSUE BY:

## **Mouser Electronics**

Authorized Distributor

Click to View Pricing, Inventory, Delivery & Lifecycle Information:

4D Systems: Adaptor-5V1A