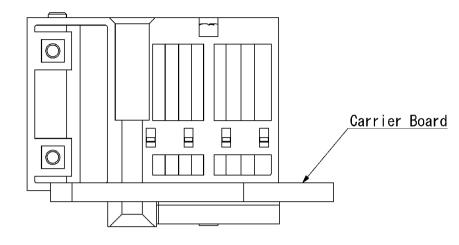
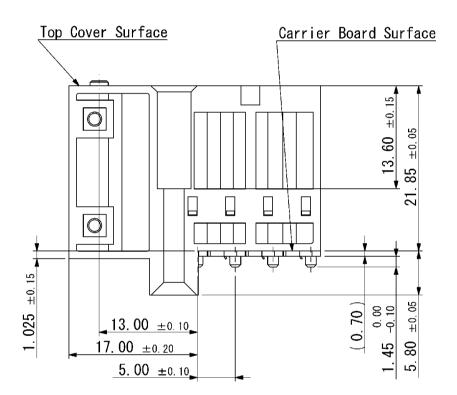


7	8	9	10	11			12	
			記号x数	変更内容 REVISION DESCRIPTION	承認	寅図 担当	年月日	変更通知書No.
			<u></u>	Shape change	M. M. Ooya Ig	M. arashi Taniguch	05/06/21	M107486
			<u></u> x 5	Shape change ,Clerical error correction	М. М. Оруа Ig	M. arashi Taniguch	05/10/15	M108736
			<u>∧</u> × 1	Clerical error correction	M. M. Ooya Iş	M. arashi Taniguch	07/03/22	N112738
			<u>k</u> x 3	Clerical error correction	M. M. Ooya Ig	M. arashi Taniguch	07/09/26	M114411
			<u>A</u> × 1	Size addition of Cutaway Bay PCB	M. M.	M. arashi Taniguch	08/07/09	M116492





7

15	SCREW	2	SUS, M2.5 L25.0	(Attached)
14	Carrier Board Stiffener Insulator	1	PA9T(UL94V-0)	Black (Attached)
13	Carrier Board Stiffener	1	SUS	(Attached)
12	Pin2	8	SUS	
11	FPC 2	2	LCP/Cu	Ni-Au
10	FPC 1	2	LCP/Cu	Ni-Au
9	Pin1	4	BS, DIA1.55	Ni
8	Spacer	2	SPS(UL94V-0)	Black
7	Metal Stiffener	8	SUS	
6	Retention Block	4	PA9T(UL94V-0)	Black
5	Contact 2	340	BeCu t0.18	Ni–Au
4	Carrier Conn Insulator	4	LCP(UL94V-0)	Black
3	Contact 1	340	BeCu t0.23	Ni–Au
2	Card Edge Insulator	2	LCP(UL94V-0)	Black
1	Case	1	PA9T(UL94V-0)	Black
部品番号	部品名	個数	材質・寸度	記事
ITEM	DESCRIPTION	QNT.	MATERIAL	CONTENT

	指定外公差 ±0.3	↔ ↓ ↓ ↓ ↓ ↓ ↓ ↓ ↓ ↓ ↓ ↓ ↓ ↓	н
_	Tolerances ±0.3 unless otherwise specified. ()寸法は参考値 ()Reference value.	分類 ^(CLASS) AdvancedMC CONNECTOR Type A+B+	
<u>i</u>	SALE 2 / 「 APP. APP. CHK. DRW. DSSN. 単位 mm 05/03/22 05/03/18 05/03/18 05/03/18	^{名称 (ITLE)} CN074-340-0001	
	IMENSION IIIII 三角図法 3RD_ANGLE PROJECTION Oya Sato Taniguchi Ito	図番 (DRW: NO.) A103825-001 1/3 F	
8 9	10 11	1 12 A2-A1-SW006	

G

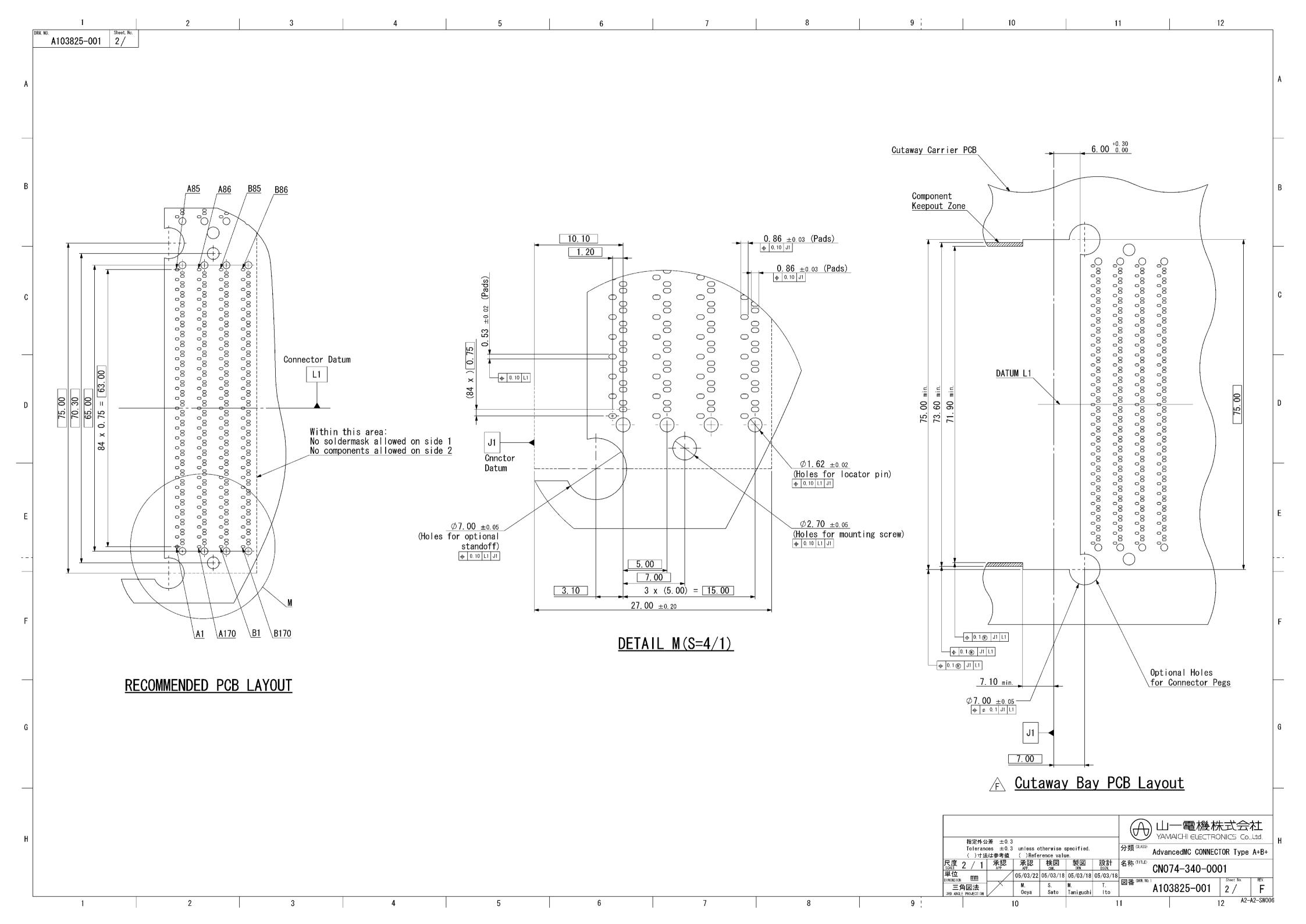
В

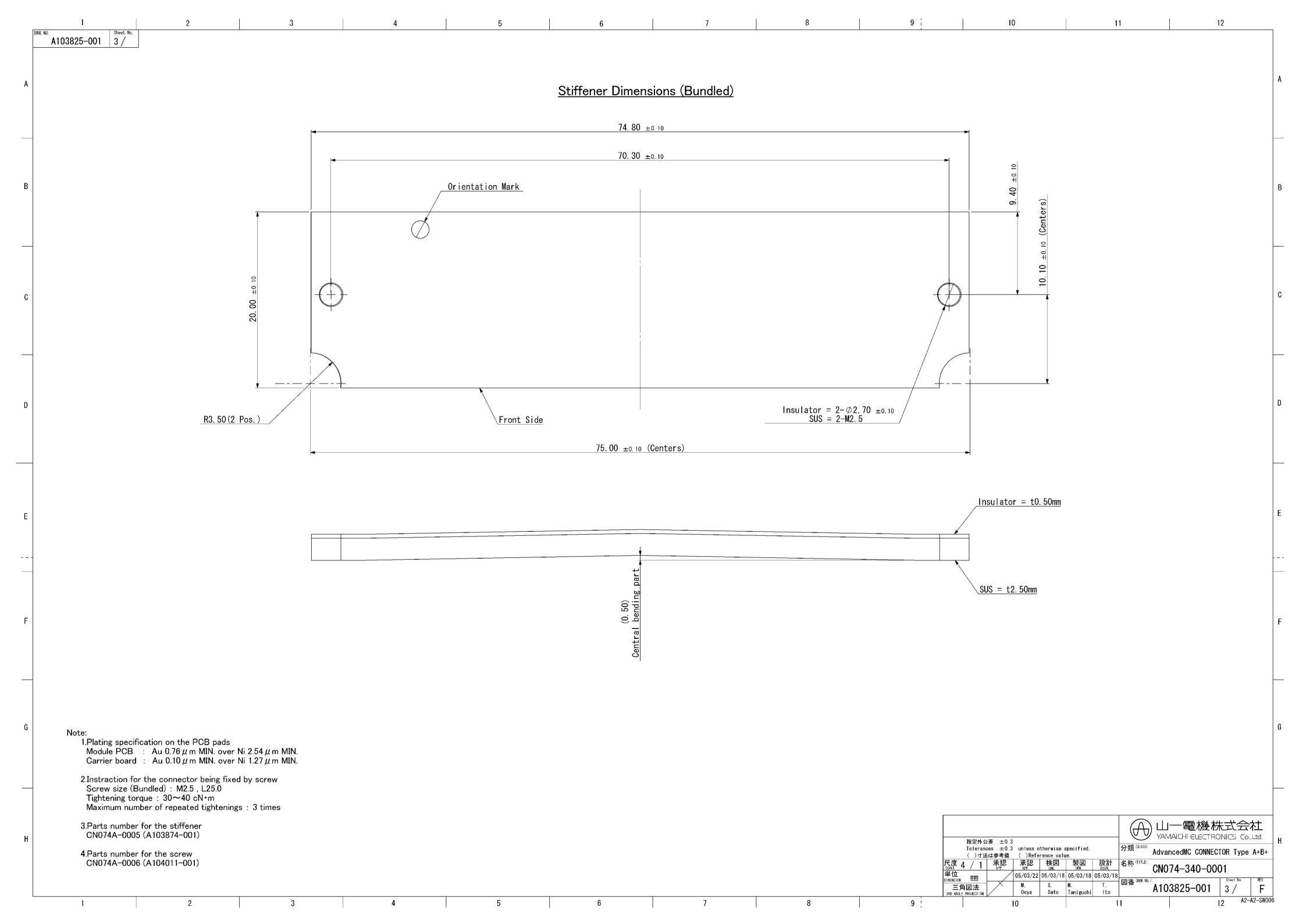
С

D

E

F





Mouser Electronics

Authorized Distributor

Click to View Pricing, Inventory, Delivery & Lifecycle Information:

Yamaichi Electronics: CN074-340-0001