Voltage Regulator (VR) - PAL6374.XXXAHLT Series













© Current Rating: Over 71A TYP

Inductance Range: 70nH to 180nH

Height: 12.0mm Max

Footprint: 10.0mm x 5.0mm Max

Electrical Specifications @ 25°C — Operating Temperature - 40°C to +130°C ⁷								
Part	Inductance ¹ @ OADC	Inductance ² @ I sat	DCR (1-2) (+/- 10%)	Saturation Current ⁵ (A TYP)		Rated Current ³		
Number	(nH +/- 15%)	(nH MIN)	(+/- 10%)	25°C	100°C	(A TYP)		
PAL6374.700AHLT	70	49	0.135 m0hm	134	114	77		
PAL6374.800AHLT	80	56		117	100			
PAL6374.900AHLT	90	63		105	90			
PAL6374.101AHLT	100	70		96	82			
PAL6374.121AHLT	120	84		77	66			
PAL6374.151AHLT	150	105		58	50			
PAL6374.181AHLT	180	126		47	40			

NOTES:

- 1. Inductance measured at 100kHz, 1.0 Vrms.
- 2. Inductance at Irated is the value of the inductance at 25°C at the listed rated current.
- 3. Rated Current is the DC current which causes the part temperature to increase by approximately 40C. It is a calculated value and will vary within application based on ambient temperature, air flow, surrounding component temperature and heat sinking. Part temperature should not exceed 125C under worst case operating conditions. Part temperature should be verified in the end application.
- 4. The nominal DCR is measured at point <u>/2.</u>, as shown below on the mechanical drawing
- 5. The saturation current is the typical current which causes the inductance to drop by 20% at the stated ambient temperatures (25°C, 100°C). This current is determined by placing the component in the specified ambient environment and applying a short duration pulse current (to eliminate self-heating effects) to the component.
- 6. In high volt*time applications, additional heating in the component can occur due to core losses in the inductor which may neccessitate derating the current in order to limit the temperature rise of the component. To determine the approximate total losses (or temperature rise) for a given application, the coreloss and temperature rise curves can be used.
- Parts with the HLT suffix are sold in tape and reel packaging. Pulse complies to
 industry standard tape and reel specification EIA-481.

 The tape and reel for this product has a width (W=24mm), pitch (Po=12mm) and depth
 (Ko=12.2mm). Samples of these parts can be ordered by removing the HLT suffix and
 replacing with HL.
- 8. The temperature of the component (ambient plus temperature rise) must be within the stated operating temperature range.
- 9. Sample Value only. Guaranteed by Design and not tested in production

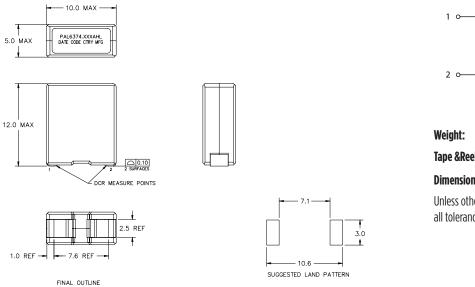
PulseElectronics.com P928.Pre (10/22)

Voltage Regulator (VR) - PAL6374.XXXAHLT Series



Mechanical Schematic

PAL6374.XXXAHL





 Tape &Reel:
 320/ Reel

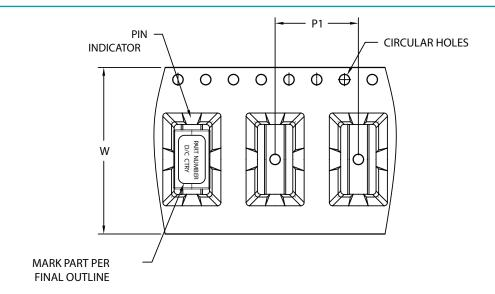
 Dimensions:
 mm

 Unless otherwise specified

2.74grms

Unless otherwise specified , all tolerances are \pm 0.25

TAPE & REEL INFO



USER DIRECTION OF FEED

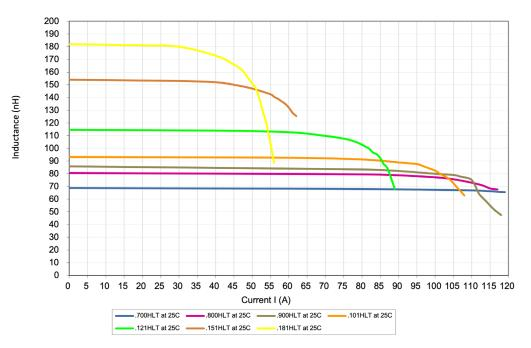
SURFACE MOUNTING TYPE, REEL/TAPE LIST								
TVDF	l	QTY						
ТҮРЕ	W ± 0.30	P1 ± 0.1	(KO)	PCS/REEL				
PAL6374.XXXAHL	24.0	12.0	12.2	350				

2 PulseElectronics.com P928.Pre (10/22)

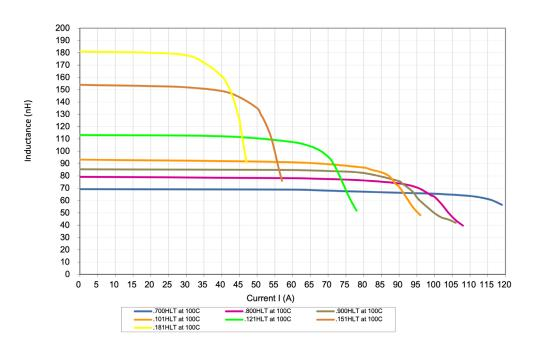
Voltage Regulator (VR) - PAL6374.XXXAHLT Series



PAL6374.XXXAHLT, L vs I, Curve 25°C



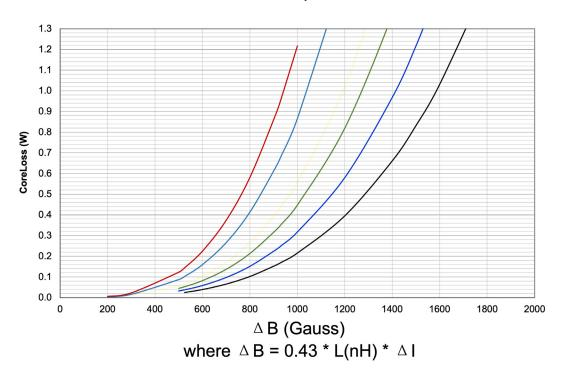
PAL6374.XXXAHLT, L vs I, Curve 100°C



PulseElectronics.com P928.Pre (10/22)

Voltage Regulator (VR) - PAL6374.XXXAHLT Series

PAL6374.XXXAHLT, Core Loss



For More Information:

Americas - prodinfo_power_americas@yageo.com | Europe - prodinfo_power_emea@yageo.com | Asia - prodinfo_power_asia@yageo.com

Performance warranty of products offered on this data sheet is limited to the parameters specified. Data is subject to change without notice. Other brand and product names mentioned herein may be trademarks or registered trademarks of their respective owners. © Copyright, 2022. Pulse Electronics, Inc. All rights reserved.

a YAGEO company

Mouser Electronics

Authorized Distributor

Click to View Pricing, Inventory, Delivery & Lifecycle Information:

Pulse:

<u>PAL6374.101AHLT</u> <u>PAL6374.151AHLT</u> <u>PAL6374.181AHLT</u> <u>PAL6374.700AHLT</u> <u>PAL6374.800AHLT</u> PAL6374.900AHLT PAL6374.121AHLT