

TECHNICAL DATA SHEET

Description: 806-866 MHz 8 dBi 4-Element Yagi, Black, All-Welded, N-female connector

PART NUMBER: YA6800W

Features:

- 806-866 MHz
- Gain 8.5 dBi
- N connector
- 4 Elements
- All-Welded Aluminum
- Black Powder Coat
- Includes "U"-Bolt Bracket for maximum 3 in. diameter pole
- Wind loading 164 km/h = 100**MPH**

Applications:

- Harsh Environmental Conditions
- **Highly Directional**
- Remote Monitoring / Scada
- Mining, Industrial
- Oil / Gas
- Utility and SmartGrid
- Wastewater, Irrigation
- Municipal / Transportation

All dimensions are in mm / inches

Issue: 1835

In the effort to improve our products, we reserve the right to make changes judged to be necessary. CONFIDENTIAL AND PROPRIETARY INFORMATION

This document contains confidential and proprietary information of Pulse Electronics, Inc. (Pulse) and is protected by copyright, trade secret and other state and federal laws. Its receipt or possession does not convey any rights to reproduce, disclose its contents, or to manufacture, use or sell anything it may describe. Reproduction, disclosure or use without specific written authorization of Pulse is strictly forbidden. For more information:

Pulse Worldwide Headquarters 15255 Innovation Drive #100 San Diego, CA 92128 USA Tel:1-858-674-8100

Pulse/Larsen Antennas 18110 SE 34th St Bldg 2 Suite 250 Vancouver, WA 98683 USA Tel: 1-360-944-7551

Europe Headquarters Pulse GmbH & Do, KG Zeppelinstrasse 15 Herrenberg, Germany Tel: 49 7032 7806 0

Pulse (Suzhou) Wireless Products Co, Inc. 99 Huo Ju Road(#29 Bldg,4th Phase Suzhou New District Jiangsu Province, Suzhou 215009 PR China Tel: 86 512 6807 9998



TECHNICAL DATA SHEET

Description: 806-866 MHz 8 dBi 4-Element Yagi, Black, All-Welded, N-female connector

PART NUMBER: YA6800W

ELECTRICAL SPECIFICATIONS

Antenna Type Yagi-Uda 806-866 MHz Frequency Nominal Impedance 50Ω **VSWR** 2:1 Max Gain 8.5 dBi 85% Efficiency 83 ° / 55 ° Horizontal / Vertical -3 dB Bandwidth Horizontal / Vertical Side Lobe Level -12 dB / -15 dB Front to Back Ratio -16 dB min Polarization Linear 300 W **Power Withstanding**

MECHANICAL SPECIFICATIONS

Overall Length 445 mm Weight 470 g

Antenna Color Powder Coat Black

Antenna Material Aluminum

Connector type N Female

Fixing System Pole Clamp

Azimuth Adjustment 360 °





TECHNICAL DATA SHEET

Description: 806-866 MHz 8 dBi 4-Element Yagi, Black, All-Welded, N-female connector

PART NUMBER: YA6800W

ENVIRONMENTAL SPECIFICATIONS

Operating Temperature -40 to +85 ° C
Storage Temperature -40 to +85 ° C

Cyclic -40 to +55 ° C (5 ° C/min)

Wind-loading 164 km/h / 100 mi/h

Humidity 93% @ +30 ° C

Cyclic 95% @ +30 ° C

Rain 15 mm/min (30 min)

Salt Mist 7 Days
Industrial Atmosphere 4 Days

Sinusoidal Vibration Displacement 3 mm - 2/9 Hz

Sinusoidal Vibration Acceleration 10 m/s^2 - 9/200 Hz

Random Vibration Level (ASD) 1 m²/s² - 10/200 Hz

0.3 m^2/s^3 - 200/2000 Hz

Shocks 100 m/s^2

Drop Test 1.0 m

RoHS Compliant Yes

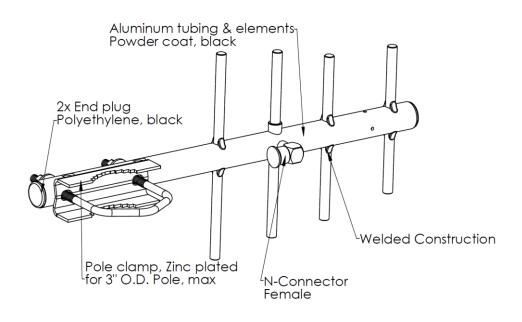


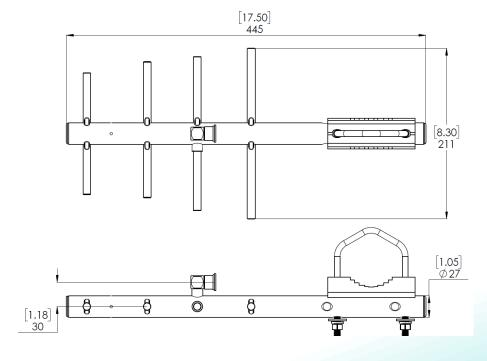
TECHNICAL DATA SHEET

Description: 806-866 MHz 8 dBi 4-Element Yagi, Black, All-Welded, N-female connector

PART NUMBER: YA6800W

MECHANICAL DRAWING





Unit: mm [in]








TECHNICAL DATA SHEET

Description: 806-866 MHz 8 dBi 4-Element Yagi, Black, All-Welded, N-female connector

PART NUMBER: YA6800W

TEST SETUP



Antenna mounted vertically on post with insulator on driven element facing up



Antennas

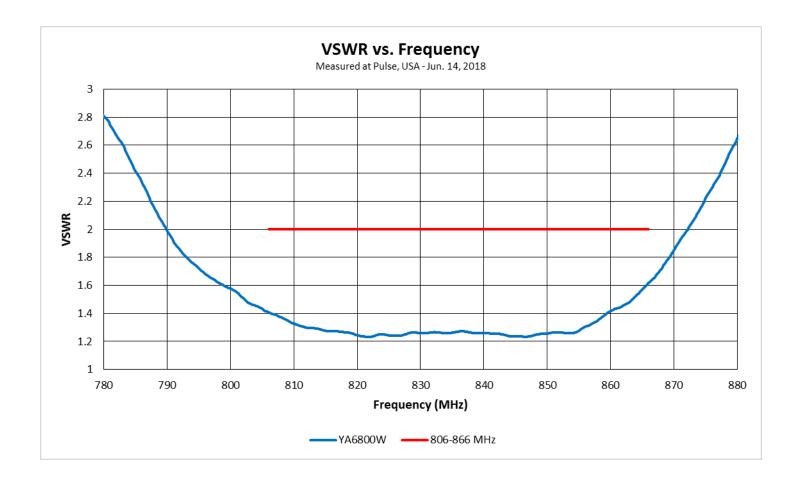
Series: Yagi

TECHNICAL DATA SHEET

Description: 806-866 MHz 8 dBi 4-Element Yagi, Black, All-Welded, N-female connector

PART NUMBER: YA6800W

CHARTS





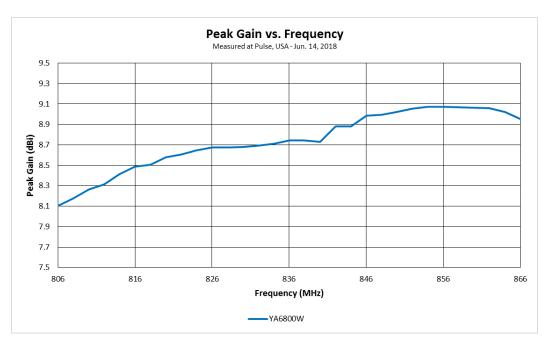


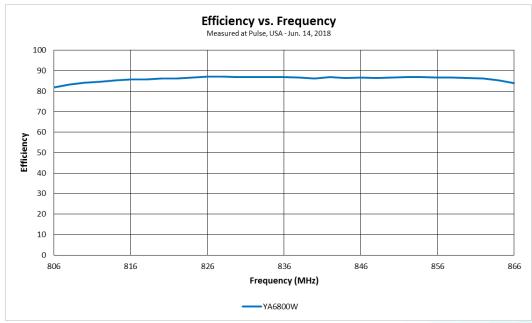
TECHNICAL DATA SHEET

Description: 806-866 MHz 8 dBi 4-Element Yagi, Black, All-Welded, N-female connector

PART NUMBER: YA6800W

CHARTS









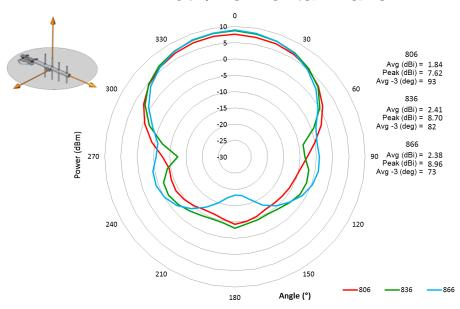
TECHNICAL DATA SHEET

Description: 806-866 MHz 8 dBi 4-Element Yagi, Black, All-Welded, N-female connector

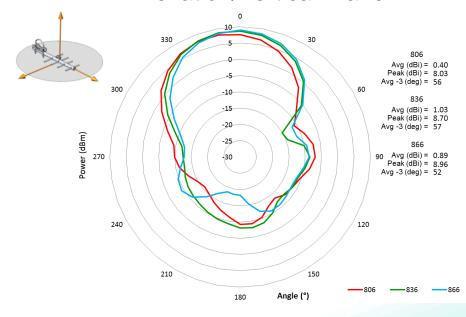
PART NUMBER: YA6800W

CHARTS

Azimuth/Horizontal Plane



Elevation/Vertical Plane



Issue: 1835



TECHNICAL DATA SHEET

Description: 806-866 MHz 8 dBi 4-Element Yagi, Black, All-Welded, N-female connector

PART NUMBER: YA6800W

PACKAGING

1 cardboard box containing:

- 1 antenna
- 1 cardboard partition
- 1 plastic bag containing:
 - 1 bracket kit
 - 1 instructions for antenna installation
 - 1 warning regarding electrocution hazards
- 1 bag of air

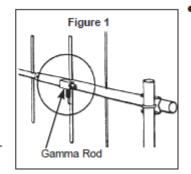
1 label on cardboard box with part number, date code, characteristics

ASSEMBLY

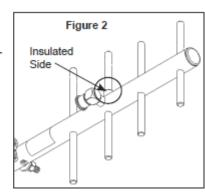
INSTALLATION INSTRUCTIONS

PRE-INSTALLATION

- Larsen Yagis are designed to mount vertically.
- YA3 Series (UHF): Gamma rod must be facing down for weather considerations (see Figure 1).



YA5 and YA6 Series: The insulated side of the driven element should be facing up (see Figure 2).



Mouser Electronics

Authorized Distributor

Click to View Pricing, Inventory, Delivery & Lifecycle Information:

Pulse: YA6800W