

TECHNICAL DATA SHEET Description: 18.5x18.5x4.0mm **GPS/Glonass Pin Mount**

Series: Ceramic Patch





Features:

- 1575 / 1602 MHz Dualband singe feed antenna
- Size 18.5 x 18.5 x 4 mm
- RHCP Polarization
- Zenith Gain +2 / 3.5 dBic
- Pin mounting
- Tray packing
- RoHS Compliant

Applications:

- GPS and Glonass satellite receivers
- Tracking, Navigation, Satellite Positioning
- Fleet management
- Asset tracking

All dimensions are in mm / inches

Issue: 1910P

In the effort to improve our products, we reserve the right to make changes judged to be necessary. CONFIDENTIAL AND PROPRIETARY INFORMATION

This document contains confidential and proprietary information of Pulse Electronics, Inc. (Pulse) and is protected by copyright, trade secret and other state and federal laws. Its receipt or possession does not convey any rights to reproduce, disclose its contents, or to manufacture, use or sell anything it may describe. Reproduction, disclosure or use without specific written authorization of Pulse is strictly forbidden. For more information:

Pulse Worldwide Headquarters 15255 Innovation Drive #100 San Diego, CA 92128 USA Tel:1-858-674-8100

Pulse/Larsen Antennas 18110 SE 34th St Bldg 2 Suite 250 Vancouver, WA 98683 USA Tel: 1-360-944-7551

Europe Headquarters Pulse GmbH & Do, KG Zeppelinstrasse 15 Herrenberg, Germany Tel: 49 7032 7806 0

Pulse (Suzhou) Wireless Products Co, Inc. 99 Huo Ju Road(#29 Bldg,4th Phase Suzhou New District Jiangsu Province, Suzhou 215009 PR China Tel: 86 512 6807 9998

Preliminary



Description: 18.5x18.5x4.0mm GPS/Glonass Pin Mount

Series: Ceramic Patch

PART NUMBER: W3208

ELECTRICAL SPECIFICATIONS

Antenna Typ	e	Patch Antenna
Frequency		1565-1585/1598-1606MHz
Nominal Imp	edance	50 Ω
Return Loss	GPS-C/A / GLONASS)	-15dB/-9dB
Radiation Pa	ttern	Omni
Typical RHC	P Gain @GPS	1dBic
Typical RHC	P Gain @GLONASS	3dBic
Typical Effici	ency @GPS	60%
Typical Effici	ency @GLONASS	75%
Polarization		RHCP

MECHANICAL SPECIFICATIONS

Overall Length	18.5mm
Weight	6.23g

ENVIRONMENTAL SPECIFICATIONS

Operating Temperature	-40 ~ 105 ° C
Storage Temperature	-40 ~ 105 ° C
RoHS Compliant	Yes

Preliminar RóHS

2

Issue: 1910P

In the effort to improve our products, we reserve the right to make changes judged to be necessary. CONFIDENTIAL AND PROPRIETARY INFORMATION

This document contains confidential and proprietary information of Pulse Electronics, Inc. (Pulse) and is protected by copyright, trade secret and other state and federal laws. Its receipt or possession does not convey any rights to reproduce, disclose its contents, or to manufacture, use or sell anything it may describe. Reproduction, disclosure or use without specific written authorization of Pulse is strictly forbidden.



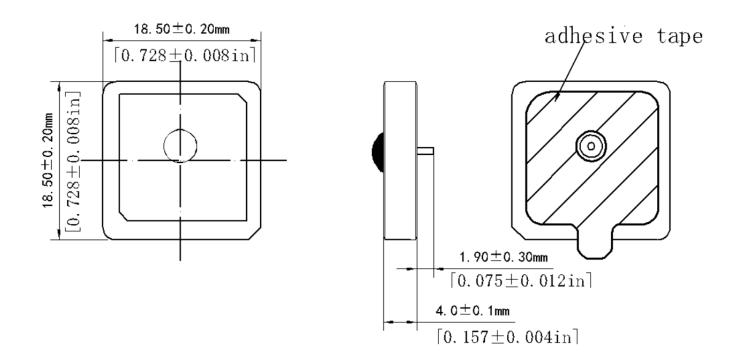
Pulse LARSEN Antennas

Description: 18.5x18.5x4.0mm GPS/Glonass Pin Mount

Series: Ceramic Patch

PART NUMBER: W3208

MECHANICAL DRAWING



Issue: 1910P

In the effort to improve our products, we reserve the right to make changes judged to be necessary. CONFIDENTIAL AND PROPRIETARY INFORMATION

This document contains confidential and proprietary information of Pulse Electronics, Inc. (Pulse) and is protected by copyright, trade secret and other state and federal laws. Its receipt or possession does not convey any rights to reproduce, disclose its contents, or to manufacture, use or sell anything it may describe. Reproduction, disclosure or use without specific written authorization of Pulse is strictly forbidden.

Preliminary RoHS






Description: 18.5x18.5x4.0mm **GPS/Glonass Pin Mount**

Series: Ceramic Patch

PART NUMBER: W3208

TEST SETUP

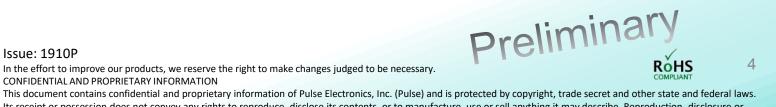


70mm

Test on 70mm*70mm GP.

Issue: 1910P

In the effort to improve our products, we reserve the right to make changes judged to be necessary. CONFIDENTIAL AND PROPRIETARY INFORMATION



Its receipt or possession does not convey any rights to reproduce, disclose its contents, or to manufacture, use or sell anything it may describe. Reproduction, disclosure or use without specific written authorization of Pulse is strictly forbidden.



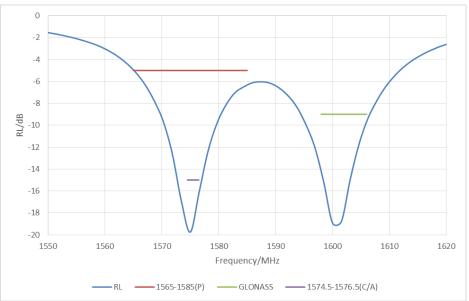
Description: 18.5x18.5x4.0mm GPS/Glonass Pin Mount

Series: Ceramic Patch

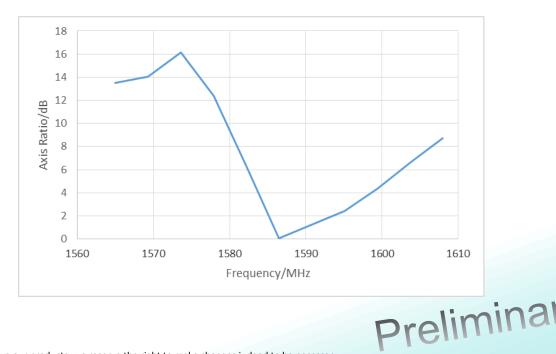
PART NUMBER: W3208

CHARTS

Return Loss vs Frequency



Axial Ratio vs Frequency



Issue: 1910P

In the effort to improve our products, we reserve the right to make changes judged to be necessary. CONFIDENTIAL AND PROPRIETARY INFORMATION

This document contains confidential and proprietary information of Pulse Electronics, Inc. (Pulse) and is protected by copyright, trade secret and other state and federal laws. Its receipt or possession does not convey any rights to reproduce, disclose its contents, or to manufacture, use or sell anything it may describe. Reproduction, disclosure or use without specific written authorization of Pulse is strictly forbidden.



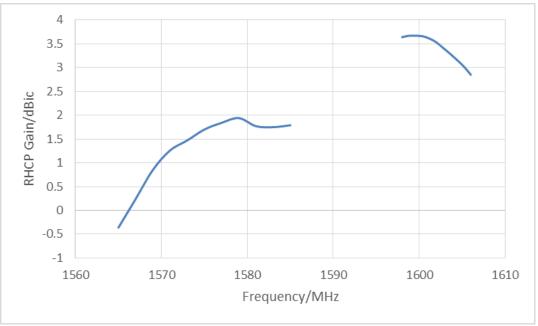
Description: 18.5x18.5x4.0mm GPS/Glonass Pin Mount

Series: Ceramic Patch

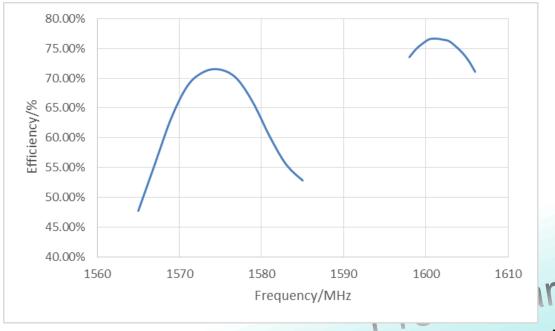
PART NUMBER: W3208

CHARTS

RHCP Gain vs Frequency



Radiation Efficiency vs Frequency



Issue: 1910P

In the effort to improve our products, we reserve the right to make changes judged to be necessary. CONFIDENTIAL AND PROPRIETARY INFORMATION

This document contains confidential and proprietary information of Pulse Electronics, Inc. (Pulse) and is protected by copyright, trade secret and other state and federal laws. Its receipt or possession does not convey any rights to reproduce, disclose its contents, or to manufacture, use or sell anything it may describe. Reproduction, disclosure or use without specific written authorization of Pulse is strictly forbidden.



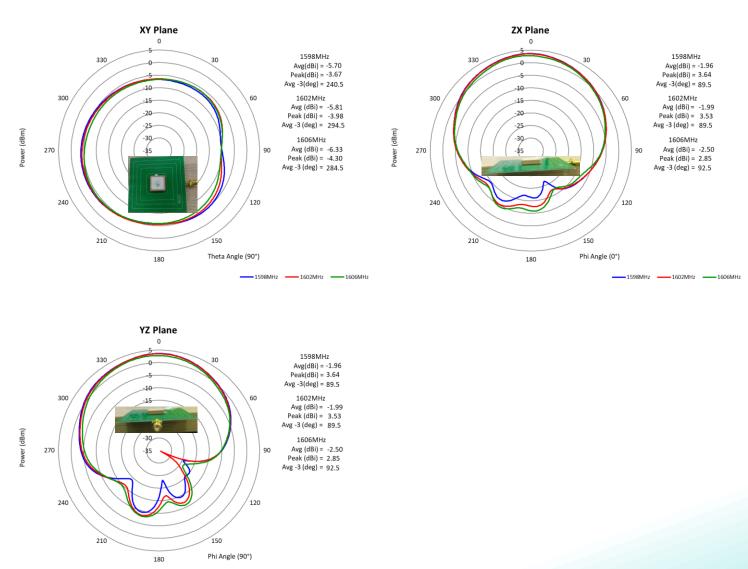
Description: 18.5x18.5x4.0mm GPS/Glonass Pin Mount

Series: Ceramic Patch

PART NUMBER: W3208

CHARTS

Radiation Pattern 2D/GLONASS



1598MHz _____ 1602MHz _____ 1606MHz



7

Issue: 1910P

In the effort to improve our products, we reserve the right to make changes judged to be necessary. CONFIDENTIAL AND PROPRIETARY INFORMATION

This document contains confidential and proprietary information of Pulse Electronics, Inc. (Pulse) and is protected by copyright, trade secret and other state and federal laws. Its receipt or possession does not convey any rights to reproduce, disclose its contents, or to manufacture, use or sell anything it may describe. Reproduction, disclosure or use without specific written authorization of Pulse is strictly forbidden.



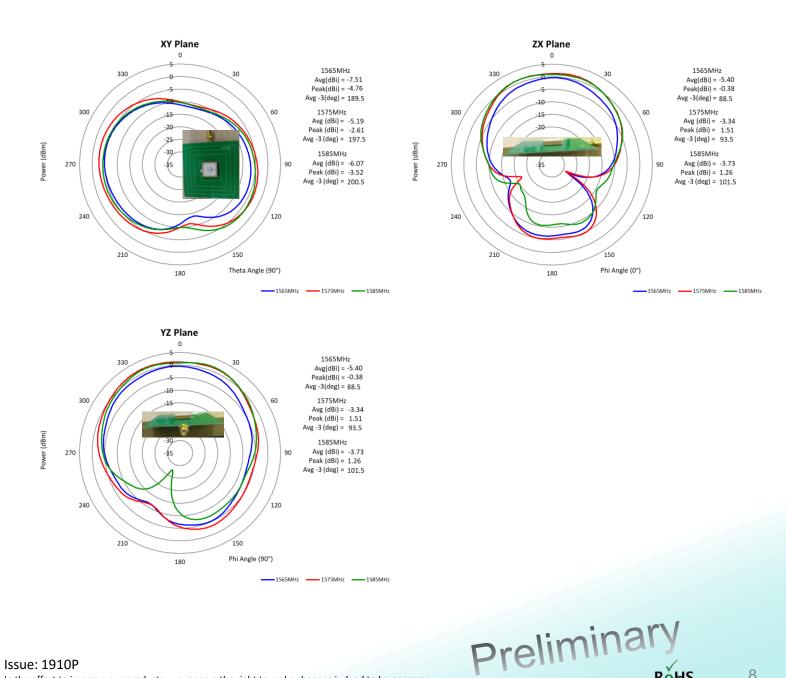
Description: 18.5x18.5x4.0mm **GPS/Glonass Pin Mount**

Series: Ceramic Patch

PART NUMBER: W3208

CHARTS

Radiation Pattern 2D/GPS



Issue: 1910P

In the effort to improve our products, we reserve the right to make changes judged to be necessary. CONFIDENTIAL AND PROPRIETARY INFORMATION

This document contains confidential and proprietary information of Pulse Electronics, Inc. (Pulse) and is protected by copyright, trade secret and other state and federal laws. Its receipt or possession does not convey any rights to reproduce, disclose its contents, or to manufacture, use or sell anything it may describe. Reproduction, disclosure or use without specific written authorization of Pulse is strictly forbidden.

8

RóHS



Description: 18.5x18.5x4.0mm GPS/Glonass Pin Mount

Series: Ceramic Patch

PART NUMBER: W3208

PACKAGING

Per package base Per vacuum bag Per inner box Per package

50 elements 6 package bases

1 vacuum bag

4 inner boxes (1200 elements)



In the effort to improve our products, we reserve the right to make changes judged to be necessary. CONFIDENTIAL AND PROPRIETARY INFORMATION

This document contains confidential and proprietary information of Pulse Electronics, Inc. (Pulse) and is protected by copyright, trade secret and other state and federal laws. Its receipt or possession does not convey any rights to reproduce, disclose its contents, or to manufacture, use or sell anything it may describe. Reproduction, disclosure or use without specific written authorization of Pulse is strictly forbidden.



Mouser Electronics

Authorized Distributor

Click to View Pricing, Inventory, Delivery & Lifecycle Information:

Pulse: W3208