

TECHNICAL DATA SHEET

Description: Vehicular Multiband Antenna with

Magnetic Mount

PART NUMBER: ARMXXXXXMM



Features:

- Low profile, only 1.8" tall
- Up to 6-lead Configuration
 - LTE(2x) MIMO
 - WiFi(3x) MIMO-|2.4/5.x GHz
 - GPS/GNSS (1x)
- Frequency of Operation:
 - 698-960MHz,1710-2690MHz
 - 2400-2500MHz,5150-5925MHz
 - 1559-1606MHz

Applications:

- Telematics, Navigation
- First Responders(Police, Fire, Ambulance/EMS)
- Energy, Utility, Construction
- Fleet Management
- DSRC(Dedicated Short Range Communications)
- Available Configurations:
 - Black, White
 - Magnetic mount
 - For direct mount seep/N: ARMXXXXXDM



Issue: 2051

In the effort to improve our products, we reserve the right to make changes judged to be necessary. CONFIDENTIAL AND PROPRIETARY INFORMATION

This document contains confidential and proprietary information of Pulse Electronics, Inc. (Pulse) and is protected by copyright, trade secret and other state and federal laws. Its receipt or possession does not convey any rights to reproduce, disclose its contents, or to manufacture, use or sell anything it may describe. Reproduction, disclosure or use without specific written authorization of Pulse is strictly forbidden. For more information:



TECHNICAL DATA SHEET

Description: Vehicular Multiband Antenna with

Magnetic Mount

PART NUMBER: ARMXXXXXMM

This document covers all product variants of the following product family

Product	Total Cable Leads	LTE Cable Leads	WiFi Cable Leads	GPS Cable Leads	Housing Color	Mounting
ARM62311MM	6	2	3	1	Black	
ARM62312MM	6	2	3	1	White	Magnetic Mount; Pull Force: 100N, 22lbf min. (Tested on 3mm thick steel plate)
ARM52211MM	5	2	2	1	Black	
ARM52212MM	5	2	2	1	White	
ARM42111MM	4	2	1	1	Black	
ARM42112MM	4	2	1	1	White	
ARM22001MM	2	2	0	0	Black	
ARM22002MM	2	2	0	0	White	

Product Numbering

Vehicular Multiband Antenna with Direct Mount

(Part Number) ARM X X X X MV

•	Product ID: ARMADILLO
*	Total Number of Cable leads
(B)	Total Number of LTE Cable Leads
	Total Number of WiFi Cable Leads
	Total Number of GPS Cable Leads
	The Color of the Plastic Housing
•	1=Black; 2= White
	Mounting: Magnetic Mount

	ARMXXXXXMM	CABLE	CABLE LENGTH	CONNECTOR
1	LTE-1 Cable Assy		5181 mm / 204" /	SMA Male
2	WiFi-1 Cable Assy	LMR-195 *		RP-SMA Male
3	WiFi-3 Cable Assy	LIVIK-190		RP-SMA Male
4	WiFi-2 Cable Assy			RP-SMA Male
5	GPS Cable Assy	LMR-100 *	17 FT	SMA Male
6	LTE-2 Cable Assy	LMR-195 *		SMA Male

^{*} or equivalent



In the effort to improve our products, we reserve the right to make changes judged to be necessary. CONFIDENTIAL AND PROPRIETARY INFORMATION





TECHNICAL DATA SHEET

Description: Vehicular Multiband Antenna with

Magnetic Mount

PART NUMBER: ARMXXXXXMM

ELECTRICAL SPECIFICATIONS				
Frequency	698-960MHz, 1710-2690MHz			
	2400-2500MHz, 5150-5925MHz			
Nominal Impedance	$50~\Omega$			
VSWR*				
698-960MHz	<2.5			
1710-2690MHz	<2.5			
2400-2500MHz	<2.5			
5150-5925MHz	<2.5			
Isolation*				
698-960MHz, 1710-2690MHz	-8dB			
2400-2500MHz, 5150-5925MHz	-12dB			
Radiation Pattern	Omni			
Average Peak Gain**				
698-960MHz	4.6dBi			
1710-2690MHz	5dBi			
2400-2500MHz	4.1dBi			
5150-5925MHz	6.3dBi			
Polarization	Vertical			

^{*}Test on 500mm ground plane with 17ft(5.2m) LMR195 cable

^{**}Test on 500mm ground plane with 1ft(304.8) LMR195 cable



TECHNICAL DATA SHEET

Description: Vehicular Multiband Antenna with

Magnetic Mount

PART NUMBER: ARMXXXXXMM

ELECTRICAL SPECIFICATIONS

GF	S	Ar	nte	nna

Frequency 1561.098±2.046MHz/

1575.42±1.023MHz/ 1602.5625±4MHz

Nominal Impedance 50 Ω

VSWR <2

Gain (Radiating Element) 1 dBic±1 dB

Gain (LNA Gain) 30 dB± 2 dB

Polarization RHCP

Out of Band Rejection

698 MHz >70 dB

960 MHz >65 dB

1710 MHz >60 dB

2170 MHz >65 dB

2400 MHz >65 dB

2700 MHz >65 dB

Noise Figure <2.4 dB

Operating Voltage 3.3 – 5 Vdc

Current Consumption <15mA





TECHNICAL DATA SHEET

Description: Vehicular Multiband Antenna with

Magnetic Mount

PART NUMBER: ARMXXXXXMM

MECHANICAL SPECIFICATIONS

Overall Length 202.3mm X 88.5mm X 45mm

Weight 1.1 Kg

Antenna Color / Material

Connector type

Cable type

Cable length

Black or White
Refer to Page 2
Refer to Page 2
Refer to Page 2

ENVIRONMENTAL SPECIFICATIONS

Operating Temperature $-40 \sim +85^{\circ}$ C Storage Temperature $-40 \sim +85^{\circ}$ C Ingress Protection IP67

Ingress Protection IP67
RoHS Compliant Yes

OTHER SPECIFICATIONS

Total cable assembly loss for 5.2m (17') LMR-195 @850MHz	2.1dB
Total cable assembly loss for 5.2m (17') LMR-100 @1575MHz	5.9dB
Total cable assembly loss for 5.2m (17') LMR-195 @1930MHz	3.2dB
Total cable assembly loss for 5.2m (17') LMR-195 @2450MHz	3.6dB
Total cable assembly loss for 5.2m (17') LMR-195 @2500MHz	3.7dB
Total cable assembly loss for 5.2m (17') LMR-195 @5350MHz	5.5dB



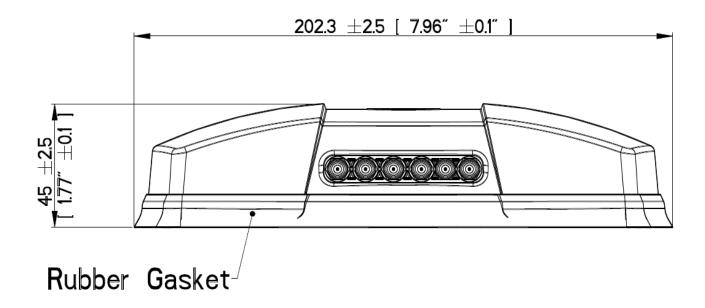
TECHNICAL DATA SHEET

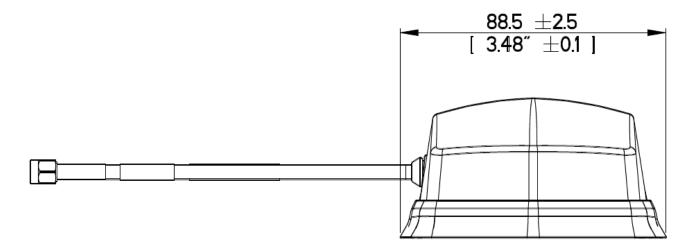
Description: Vehicular Multiband Antenna with

Magnetic Mount

PART NUMBER: ARMXXXXXMM

MECHANICAL DRAWING







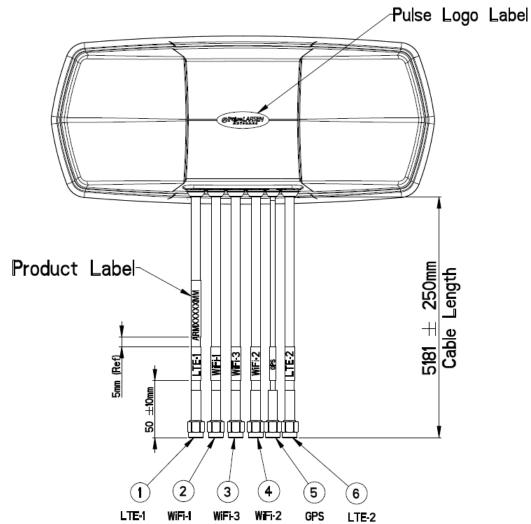
TECHNICAL DATA SHEET

Description: Vehicular Multiband Antenna with

Magnetic Mount

PART NUMBER: ARMXXXXXMM

MECHANICAL DRAWING



	ARMXXXXXMM	CABLE	CABLE LENGTH	CONNECTOR
1	LTE-1 Cable Assy		5181 mm / 204" / 17 FT	SMA Male
2	WiFi-1 Cable Assy	LMR-195 *		RP-SMA Male
3	WiFi-3 Cable Assy	LIVIK-190		RP-SMA Male
4	WiFi-2 Cable Assy			RP-SMA Male
5	GPS Cable Assy	LMR-100 *		SMA Male
6	LTE-2 Cable Assy	LMR-195 *		SMA Male

Issue: 21 * or equivalent

KOHS



TECHNICAL DATA SHEET

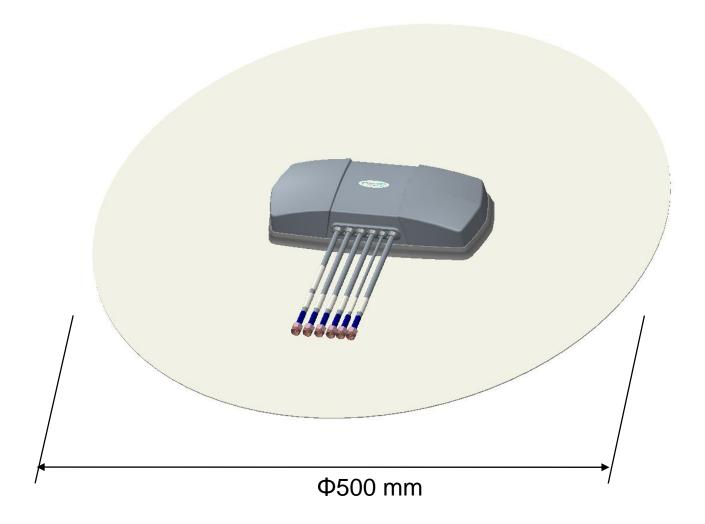
Description: Vehicular Multiband Antenna with

Magnetic Mount

PART NUMBER: ARMXXXXXMM

TEST SETUP

Antenna tested on a Φ500mm ground plane.





TECHNICAL DATA SHEET

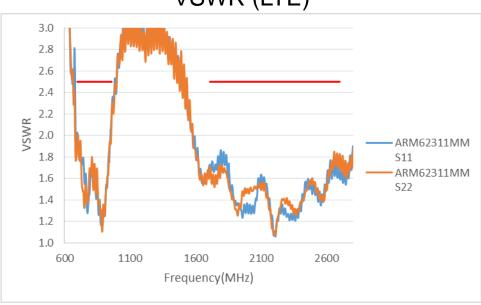
Description: Vehicular Multiband Antenna with

Magnetic Mount

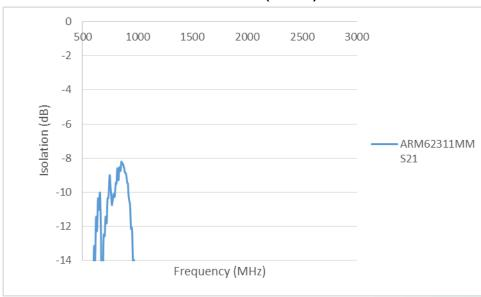
PART NUMBER: ARMXXXXXMM

CHARTS

VSWR (LTE)



Isolation (LTE)



Note: Antenna tested with 5m cable on 500mm (dia) ground plane





TECHNICAL DATA SHEET

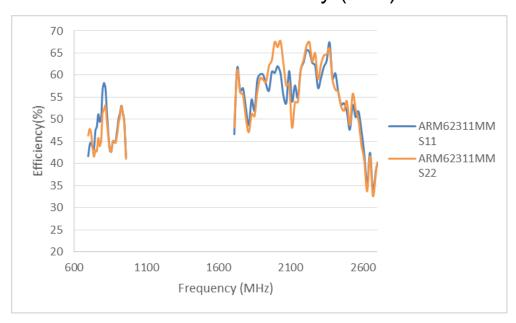
Description: Vehicular Multiband Antenna with

Magnetic Mount

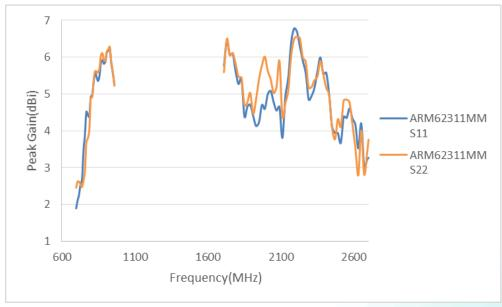
PART NUMBER: ARMXXXXXMM

CHARTS

Radiation Efficiency (LTE)



Peak Gain (LTE)



Note: Antenna tested with 1ft(304.8mm) cable on 500mm (dia) ground plane

Issue: 2051



TECHNICAL DATA SHEET

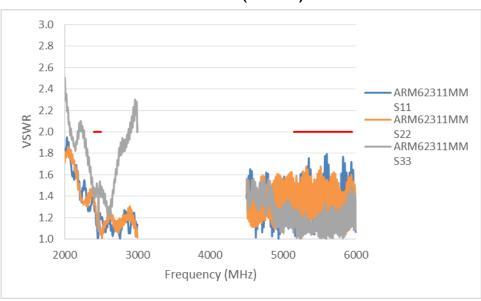
Description: Vehicular Multiband Antenna with

Magnetic Mount

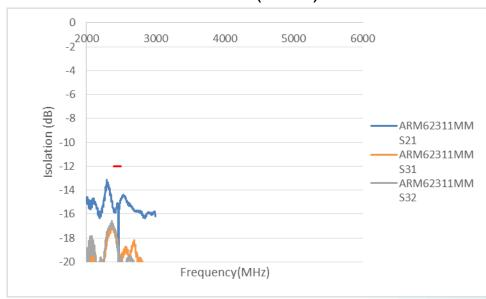
PART NUMBER: ARMXXXXXMM

CHARTS

VSWR (WIFI)



Isolation (WIFI)



Note: Antenna tested with 5m cable on 500mm (dia) ground plane



ROHS



TECHNICAL DATA SHEET

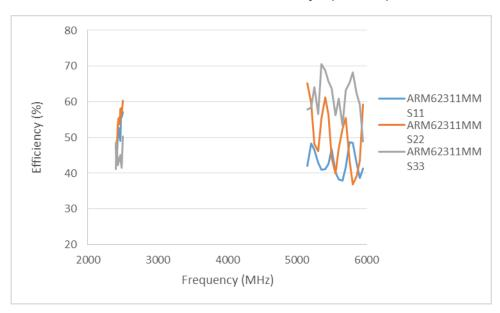
Description: Vehicular Multiband Antenna with

Magnetic Mount

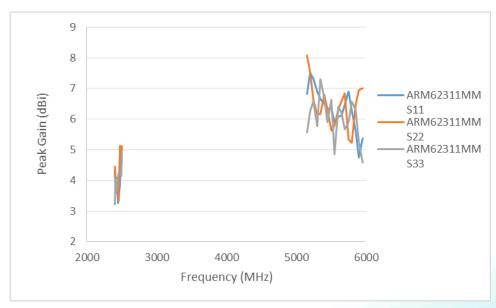
PART NUMBER: ARMXXXXXMM

CHARTS

Radiation Efficiency (WIFI)



Peak Gain (WIFI)



Note: Antenna tested with 1ft(304.8mm) cable on 500mm (dia) ground plane





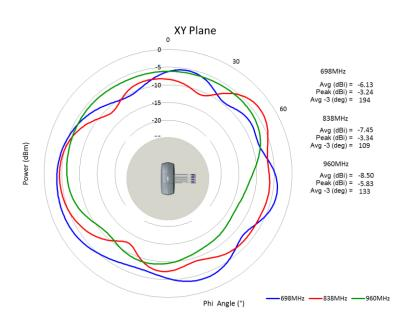
TECHNICAL DATA SHEET

Description: Vehicular Multiband Antenna with

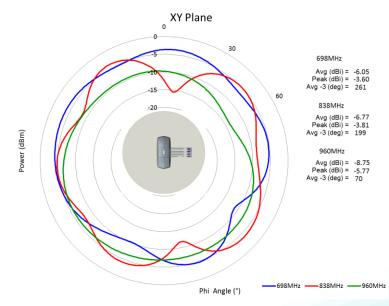
Magnetic Mount

PART NUMBER: ARMXXXXXMM

CHARTS



LTE1 XY plane radiation pattern



LTE2 XY plane radiation pattern



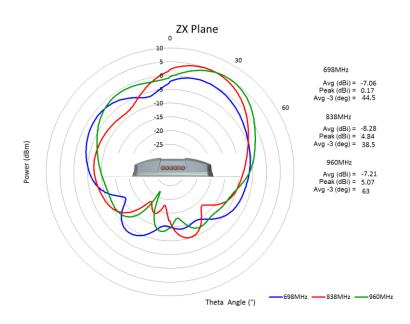
TECHNICAL DATA SHEET

Description: Vehicular Multiband Antenna with

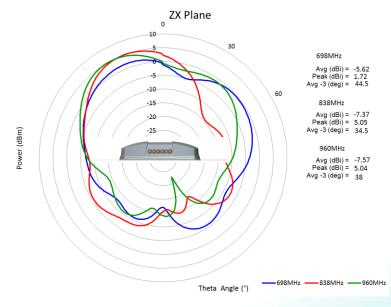
Magnetic Mount

PART NUMBER: ARMXXXXXMM

CHARTS



LTE1 ZX plane radiation pattern



LTE2 ZX plane radiation pattern





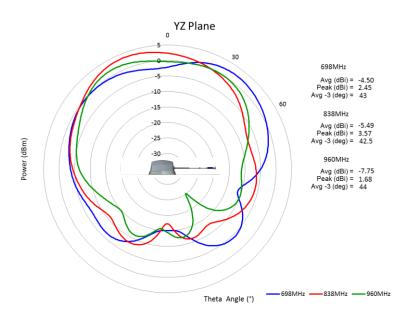
TECHNICAL DATA SHEET

Description: Vehicular Multiband Antenna with

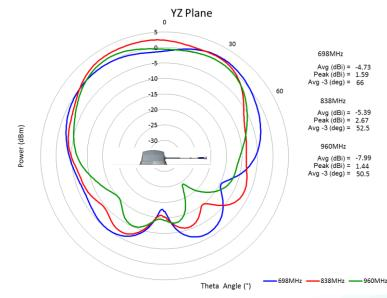
Magnetic Mount

PART NUMBER: ARMXXXXXMM

CHARTS



LTE1 YZ plane radiation pattern



LTE2 YZ plane radiation pattern



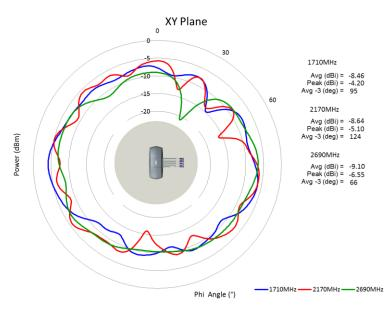
TECHNICAL DATA SHEET

Description: Vehicular Multiband Antenna with

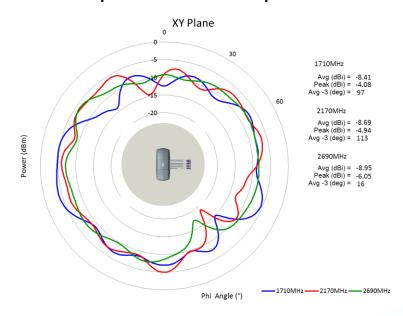
Magnetic Mount

PART NUMBER: ARMXXXXXMM

CHARTS



LTE1 XY plane radiation pattern



LTE2 XY plane radiation pattern



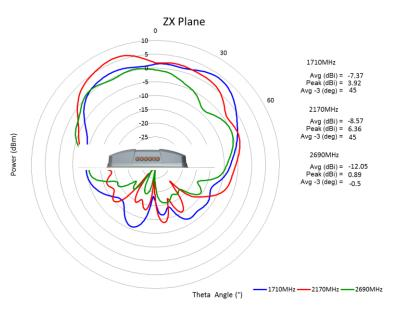
TECHNICAL DATA SHEET

Description: Vehicular Multiband Antenna with

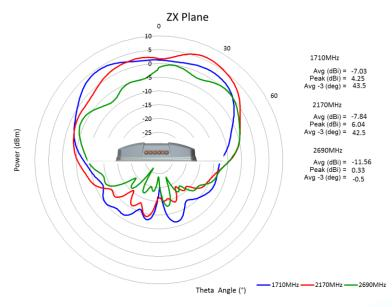
Magnetic Mount

PART NUMBER: ARMXXXXXMM

CHARTS



LTE1 ZX plane radiation pattern



LTE2 ZX plane radiation pattern





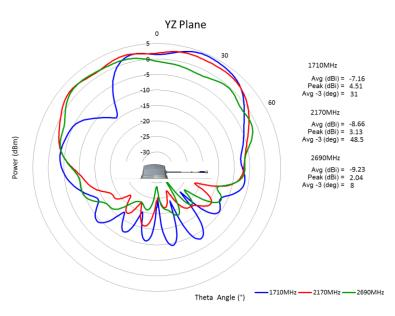
TECHNICAL DATA SHEET

Description: Vehicular Multiband Antenna with

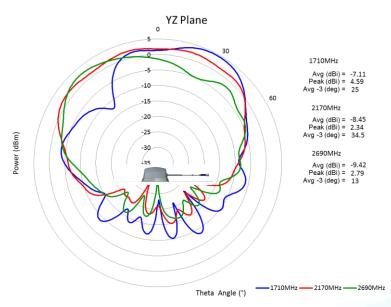
Magnetic Mount

PART NUMBER: ARMXXXXXMM

CHARTS



LTE1 YZ plane radiation pattern



LTE2 YZ plane radiation pattern



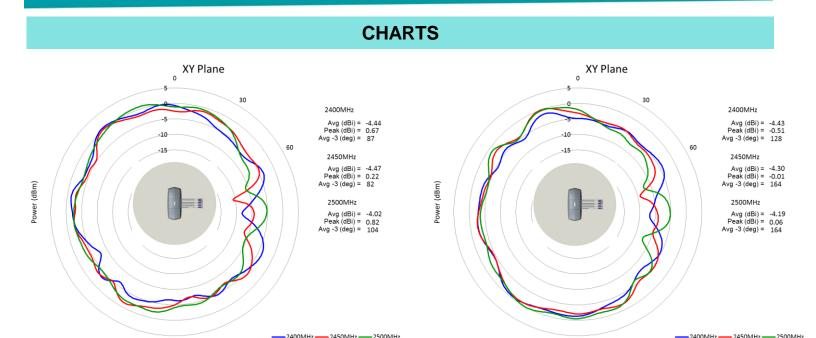


TECHNICAL DATA SHEET

Description: Vehicular Multiband Antenna with

Magnetic Mount

PART NUMBER: ARMXXXXXMM

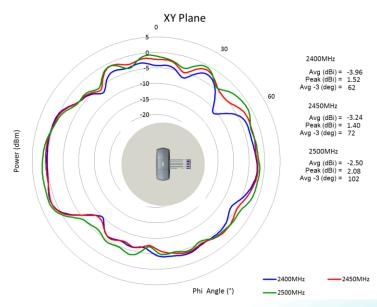


WiFi1 XY plane radiation pattern

Phi Angle (°)

WiFi2 XY plane radiation pattern

Phi Angle (°)



WiFi3 XY plane radiation pattern

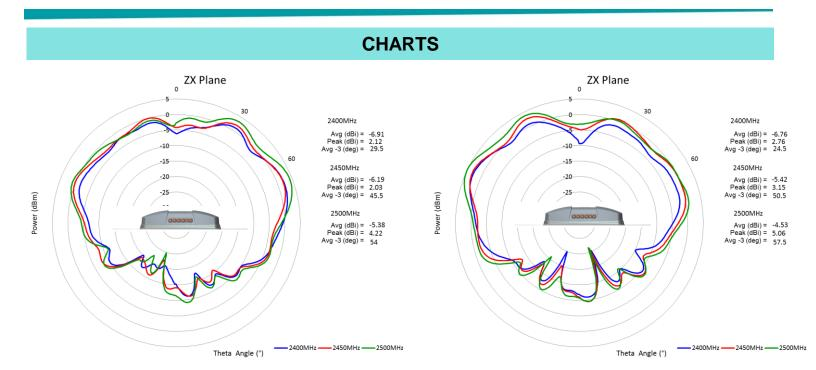


TECHNICAL DATA SHEET

Description: Vehicular Multiband Antenna with

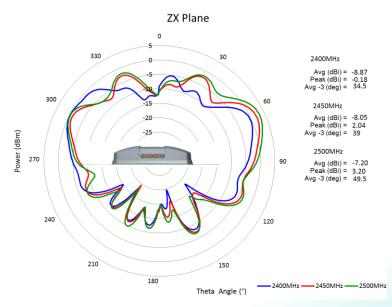
Magnetic Mount

PART NUMBER: ARMXXXXXMM



WiFi1 ZX plane radiation pattern

WiFi2 ZX plane radiation pattern



WiFi3 ZX plane radiation pattern





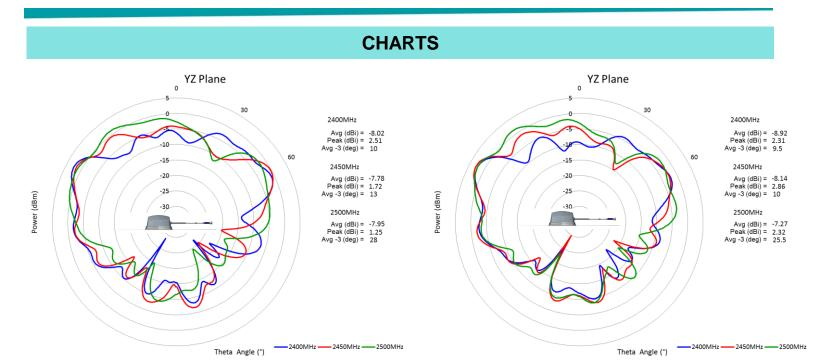


TECHNICAL DATA SHEET

Description: Vehicular Multiband Antenna with

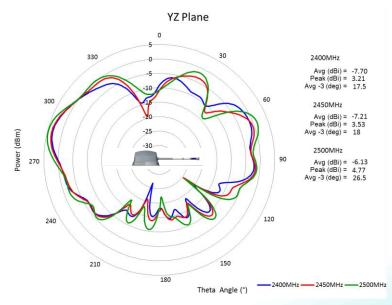
Magnetic Mount

PART NUMBER: ARMXXXXXMM



WiFi1 YZ plane radiation pattern

WiFi2 YZ plane radiation pattern



WiFi3 YZ plane radiation pattern

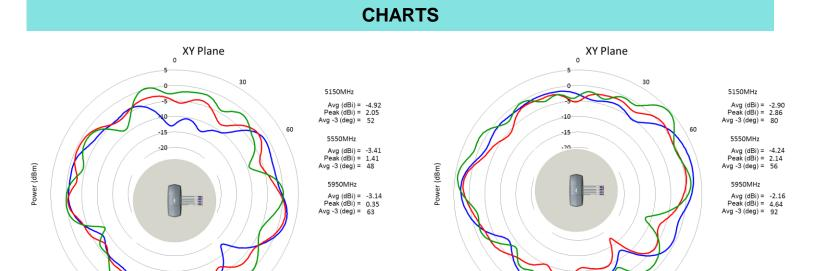


TECHNICAL DATA SHEET

Description: Vehicular Multiband Antenna with

Magnetic Mount

PART NUMBER: ARMXXXXXMM



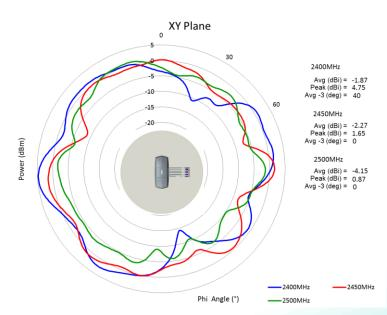
5150MHz --- 5550MHz --- 5950MH;

WiFi1 XY plane radiation pattern

Phi Angle (°)

WiFi2 XY plane radiation pattern

Phi Angle (°)



WiFi3 XY plane radiation pattern



5150MHz --- 5550MHz --- 5950MHz

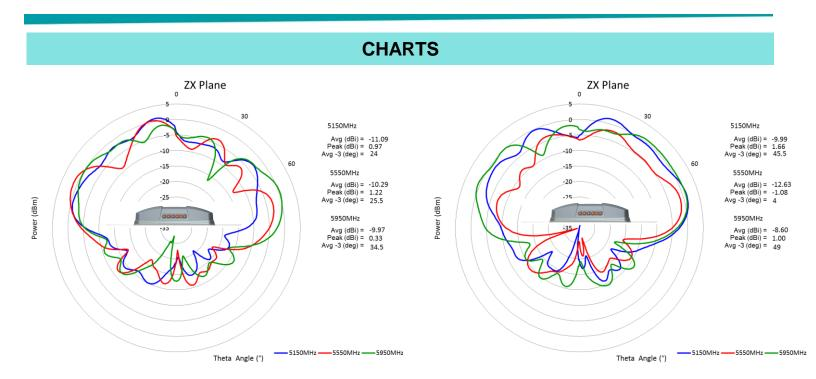


TECHNICAL DATA SHEET

Description: Vehicular Multiband Antenna with

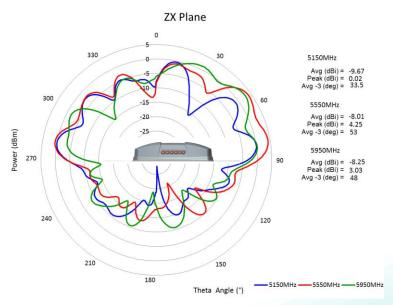
Magnetic Mount

PART NUMBER: ARMXXXXXMM



WiFi1 ZX plane radiation pattern

WiFi2 ZX plane radiation pattern



WiFi3 ZX plane radiation pattern





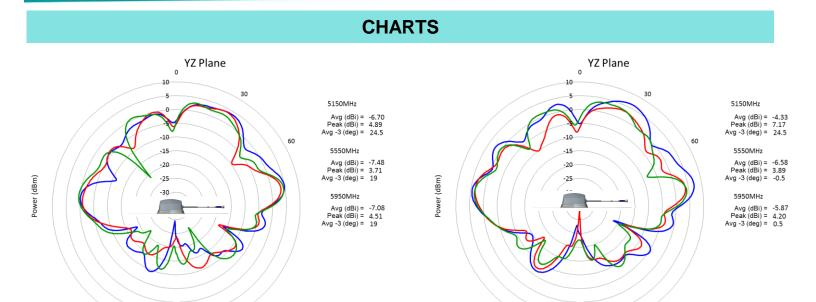


TECHNICAL DATA SHEET

Description: Vehicular Multiband Antenna with

Magnetic Mount

PART NUMBER: ARMXXXXXMM



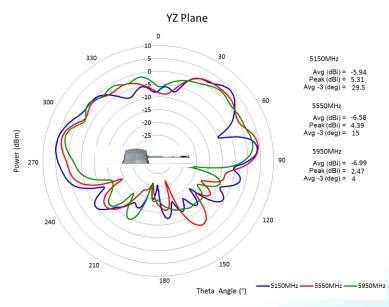
5150MHz - 5550MHz - 5950MHz

WiFi1 YZ plane radiation pattern

Theta Angle (°)

WiFi2 YZ plane radiation pattern

Theta Angle (°)



WiFi3 YZ plane radiation pattern



5150MHz -

- 5550MHz -

-5950MHz



TECHNICAL DATA SHEET

Description: Vehicular Multiband Antenna with

Magnetic Mount

PART NUMBER: ARMXXXXXMM

PACKAGING

Each antennas packed in Bubble Bag

6 bags of antennas (Total 6pcs) packed in a cardboard box

1 label on each box with quantity, part number, date code.

Mouser Electronics

Authorized Distributor

Click to View Pricing, Inventory, Delivery & Lifecycle Information:

Pulse:

ARM42111MM ARM52211MM ARM52212MM ARM42112MM