

CIRCUIT DIAGRAM

ABOVE 100 mm

± 0.8 ± 0.5 ± 0.3

±3°

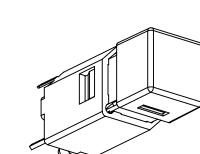
ANGLE

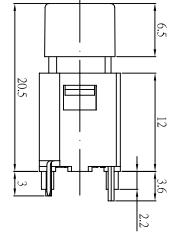
BELOW 10 mm DIMENSION

TOLERANCE

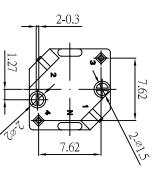
10~100 mm

2 - - - - 2





9.9

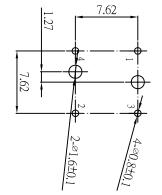


P.C.B.MOUNTING HOLE

ULTRA GREEN

3

ULTRA YELLOW



SPECIFICATION:

CAP COLOR

- 1. RATING: 20 VDC; 1mA.
- 2. CONTACT RESISTANCE : 200 Ω MAX .
- 3. INSULATION RESISTANCE : 100 V DC 100 M Ω MIN .
- 4. WITHSTAND VOLTAGE: 250 V AC 1 MINUTE.
- 5. OPERATING FORCE : 125 \pm 35 gf .
- 6. LIFE CYCLE: 300,000 CYCLE.

×	В	R	K	W
WITHOUT	BULE	RED	BLACK	WHITE

	3D FILE NAME	01	VER.	HQ	DESIGN	ENGINEERING CHANGE DESCRIPTION	DESIGN	APPROVAL	DATA
TC011-AS2AWXXUGUY	2D FILE NAME	Ф Д	VIEW	ALAN	CONFIRM				
TC011-AS2AWXXUGUY	PART	1:1	SCALE	KAVEN	APPROVAL				
TACT SWITCH	MODE	mm	UNIT	2012/3/5	DATE				

 \triangleright D

~	
t	IJ
Industrial Co.,Ltd.	Well Buying

Mouser Electronics

Authorized Distributor

Click to View Pricing, Inventory, Delivery & Lifecycle Information:

Well Buying:

TC011-AS2AWXXUGUY