Data Sheet

Programmable AC Power Source 9830 Series



USB LAN RS232 GPIB

The 9830 Series programmable AC power sources provide high performance and low total harmonic distortion in a 3U form factor. The addition of positive and negative DC offset voltages expands the AC capabilities to operate in DC and AC+DC output coupling modes. The user can select built-in and user-defined harmonic waveforms or select from standard sine, source or clipped sine outputs. The high output current crest factor and low input resistance are suitable for high inrush current measurements when evaluating capacitive or inductive loads.

Measurement display

	Output On					
300.0	300.0 Vrms 10.00 Arms			Program		
60.0	00 Hz 3	00.00	W	Configure		
V _{pp} +A _{pk}	424.00 0.00	S (VA) Q (VAR)	0.00	System		
-A _{pk} Inrush	0.00 (a) 0.00	CF PF	0.00	Display 2 of 3		
	Output Timer: 00:00:00					

All 12 measurements can be displayed simultaneously on a large and bright 4.3" color LCD

Measure 100.0 Vrms 60.00 Hz 0.06 Arms 0.1W Vpp = 241.5 Vdc = -1.7 App = 0.08 g = 0.00 Up for add scale , Down for sub scale Configure System Display 3 of 3

Clipped Sine Wave

Applications

- Pre-compliance testing according to IEC61000-3-2 and IEC61000-4-11/14/28/34 Simulate common grid faults, voltage dips and other disturbances
- Evaluate transformers, TRIACs, SCRs, and passive components
- Manufacturing and single-phase avionics testing


Model		9832	9833	
Max. power		2000 VA	3000 VA	
May valtage	AC (rms)	I50 V / 300 V		
Max. voltage	DC	± 212 V / ± 424 V		
Mary annual (mar)	0 - I50 V	20 A	30 A	
Max. current (rms)	0 - 300 V	10 A	I5 A	
Frequency range		45 Hz - I200 Hz		
Total harmonic distortion (T	HD)	≤ 0.5 % at 45 Hz - 400 Hz (resistive load)		
Remote interface		LAN, USB, GPIB, and RS232		

Features & Benefits

- AC, DC and AC+DC power source
- Low total harmonic distortion meets the IEC 61000-3-2 standard
- Comprehensive measurement capabilities
 Vrms, Arms, Vdc, +Apk, -Apk, inrush current, frequency, power factor, apparent power, reactive power, true power, and crest factor
- 0.98 power factor at AC input stage
- Built-in standard waveforms sine, square, clipped sine
- 30 built-in THD waveforms
- Amplifier mode with 1.2 kHz bandwidth for generating user-defined arbitrary waveforms
- Step, List and Pulse modes for generating power line disturbance (PLD) simulations. List mode supports 10 user-defined programs with up to 100 programmable steps
- Generate custom harmonic waveforms on a PC and download them to the instrument's
 5 non-volatile memory locations
- Digital I/O port supporting external trigger, transient indication, failure status indication, remote inhibit, RS232, and external analog output level programming interface
- Comprehensive protection modes OVP, OCP, OPP, OTP, fan failure, output timer and key
- LabVIEWTM driver and application software with soft panel for remote control available
- Control the AC source from a standard web browser via built-in web server



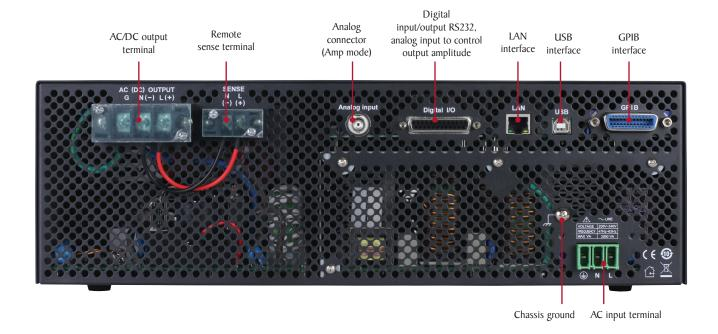
Front panel



Intuitive user interface

The numeric keys and rotary knob provide a convenient interface for setting output parameters quickly and precisely. All measurements and setting values are concurrently displayed on the screen including a graphical display of the output waveform. Up to 100 instrument settings can be saved and recalled to and from internal storage memory. Save screenshots and save /recall settings to the USB host interface.

Rear panel



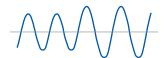
2 www.bkprecision.com

9830 Series

Flexible operation

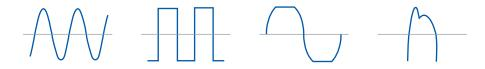
Adjustable AC/DC voltage levels, frequency and timing parameters allow for simulation of voltage drops and periodic power surges and sags. Step, pulse and list modes are used to generate complex power line disturbance simulations. Select from built-in waveforms or generate user-defined waveforms with the included PC software or by connecting an arbitrary waveform generator to the instrument's analog input.

Step mode



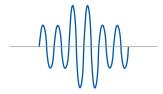
Generate step-up or step-down output based on user-defined voltage, frequency, phase, and interval settings.

Waveform operations



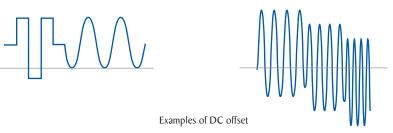
Select sine, square, clipped sine or harmonic distortion waveforms. Set amplitude, frequency and phase.

Pulse mode



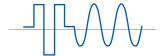
Pulse mode allows the generation of single or multiple pulses with user defined voltage, duty cycle, and phase. Either AC or DC (-424.0 to +424.0 V) output operation is supported.

DC offset



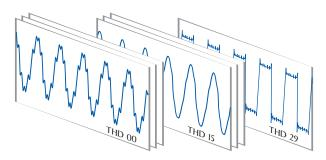
The 9830 Series is capable of generating AC+DC waveforms. When operating in pulse, step and list mode, the AC signal can be combined with either a positive or negative DC offset voltage, allowing users to create a wide range of waveforms.

List mode



List mode supports the generation of complex output sequences with varying time, amplitude, frequency, and voltage. Up to 100 steps in 10 programs can be saved and executed. This allows the user to build a wide range of waveforms to simulate power grid faults and disturbances.

Built-in THD Waveforms



Select from 30 built-in THD (total harmonic distortion) waveforms


3 www.bkprecision.com

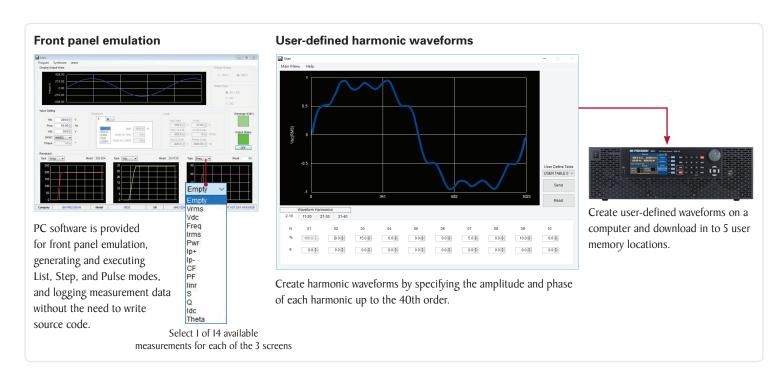
9830 Series

Flexible operation

Arbitrary waveform generation in amplifier mode

To further extend the capabilities of the 9830 series, custom waveforms can be applied to the analog BNC input. The custom waveform can be created using WaveXpress™, a comprehensive stand-alone B&K Precision application, allowing users to easily generate, edit, and upload custom waveforms to an arbitrary waveform generator, which then drives the AC power source output. WaveXpress™ allows users to define waveforms by importing a csv file, define it freehand on the computer, or by importing a real-world waveform captured on a digital oscilloscope.





Web server interface AC Source Web Control Home Web Server in the Control Web Server in the Control

Built-in web server that allows users to configure, control, or monitor the basic settings of the power source from a remote computer using a web browser.

ElectriKit

A helpful tool for electricians, technicians, engineers, students, hobbyists and anyone dealing with electrical power.

Key Features

- Calculate DC power and single- or three-phase AC true power, reactive power, and apparent power
- Delta-wye transformation calculator
- AWG size calculator to determine wire diameter, cross-sectional area, and resistance
- Voltage drop calculator
- Ampacity table for insulated conductors per NEC Table 310.16
- Horsepower calculator for AC/DC motors
- THD harmonics calculator





4 www.bkprecision.com

Specifications

Model			9832	9833	
AC Output				1	
Output Phase			Sir	ngle	
	num Power		2000 VA	3000 VA	
Voltage	Lov	v	0 to	I50 V	
Range ^l (rms)	Hig	h	0 to	300 V	
Current (rms)	Low		20 A 30 A		
	High		10 A	15 A	
	Low		65 A (< 100 Hz) 50 A (> 100 Hz)	97.5 A (< 100 Hz) 75 A (> 100 Hz)	
Current (peak)	Hig	h	32.5 A (< 100 Hz) 25 A (> 100 Hz)	48.75 A (< 100 Hz) 37.5 A (> 100 Hz)	
Freque	ency Range		45 Hz to I.2 kHz		
Pha	se Range		0 - 359.7 °		
Total	45 Hz to	400 Hz	0.5 %		
Harmonic	> 400 Hz	to I kHz	I	1 %	
Distortion ²	> 1 k to 1	.2 kHz	2 %		
Line Regulation ³		0.1 %			
Load F	Regulation ³		0.1 %		
Temp.	Coefficient		0.2 % per ℃		
	45 Hz to 100 Hz		3.25		
Crest Factor	100 Hz to 1.2 kHz		2.5		
Efficiency ⁴		80 % (typical)			
DC Output					
Maxin	num Power		1000 W	1500 W	
ı	Low		0 to ± 212 V		
Voltage Range ¹	Hig	h	0 to ± 424 V		
	Low		10 A	IS A	
Current	High		5 A	7.5 A	
Ripple and Noise	e (20 Hz to 2	20 MHz)	≤ 300 mVrms / ≤ 3 Vpp		
Output Charac	teristics				
Transient	Response Tir	ne	1.5 ms (typical)		
Output	Impedance		≤ I Ω		
Programming					
	Voltage		0.I V		
Resolution	Phase		0.1 °		
	Frequency		0.01 Hz (< 100 Hz) 0.1 Hz (> 100 Hz)		
	Voltage AC DC		0.2 % + 0.2 % F.S.		
			0.2 % + 0.4 % F.S.		
Accuracy	Phase		0.15 %		
	Frequency		± 1 % (45 Hz to 100 Hz)		

Note: All specifications apply to the unit after a temperature stabilization time of 15 minutes over an $\,$ ambient temperature range of 23 °C \pm 5 °C. I - The maximum voltage is limited to 310 Vrms and \pm 438 Vdc

5

- 1 The maximum votage is infinited to 510 Vinis and £ 458 Vdc 2 > 66% to full range 3 AC mode with sine wave and remote sense enabled 4 ISO VAC (ISO V range) and 300 VAC (300 V range) with nominal input AC voltage. 5 Analog programming pin available on digital I/O connector

Measureme	ent				
		age	0.1	V	
Resolution	Voltage Current		0.01 A		
	Pow		0.01 W		
	Frequ	ency	0.01 Hz (< 100 Hz) 0.1 Hz (> 100 Hz)		
	AC		0.112 (> 100 Hz) 0.25 % + 0.25 % F.S.		
	Voltage	DC	0.25 % + 0.5 % F.S.		
	_	AC	0.25 % + 0.375 % F.S. (rms) 0.4 % + 0.75 % F.S. (Peak)	0.25 % + 0.25 % F.S. (rms) 0.25 % + 0.5 % F.S. (Peak)	
Accuracy	Current	DC	0.25 %+3 % F.S	0.25 %+2% F.S	
	Power		1 % of F.S. for frequency ≤ 500 Hz 2 % of F.S. for frequency > 500 Hz		
	Frequency		0.5 %		
AC Input					
١	Voltage		190 V to	250 V	
	requency		47 Hz to	63 Hz	
Maxi	mum Powe	r	2500 VA	3800 VA	
Maxin	num Currer	nt	13.2 A	20 A	
Pov	ver Factor		0.98 (typical)		
General					
Analog	Input Voltage Range		0 to ± 12.5 V		
BNC Input	Input Impedance		200 kΩ		
	Bandwidth		1.2 kHz		
Storage Memory		/	10 programs, up to 100 steps total (List mode) 5 memory locations for user-defined waveforms 9 instrument settings		
	Analog programming ⁵ , USB (USBTMC or virtual CO			(USBTMC or virtual COM),	
Remote Interface		e	RS232 ⁵ . GPIB, and Ethernet		
Command Response time		time	50 ms		
Protection			OVP, OCP, OPP, OTP		
Operatin	ng Tempera	ture	32 °F to 104 °F (0 °C to 40 °C)		
Storage	Temperati	ıre	-40 °F to I85 °F (-40 °C to 85 °C)		
Environmental Conditions		itions	≤ 80% Relative Humidity up to 35 °C, non-condensing		
Dimensions (W x H x D)		x D)	I6.5" x 5.2" x 22" (420 x I32 x 560 mm)		
Weight			52.9 lbs (24 kg)		
			Th	ree-Year Warranty	
Included Accessories		ies	AC power cord with input connector, test report & certificate of calibration		
Optional Accessories			Rackmount ears & handles (RK3U)		

RK3U Unterminated AC power cord (Standard) Rackmount ears with handles (Optional)

9830 Series Accessories

For the most current user manual visit: bkprecision.com

Mouser Electronics

Authorized Distributor

Click to View Pricing, Inventory, Delivery & Lifecycle Information:

B&K Precision: 9833 9832 RK3U