

www.vishay.com

Vishay Dale

Power Metal Strip[®] Battery Shunt Resistor, Very Low Value (50 $\mu\Omega$, 100 $\mu\Omega$, 125 $\mu\Omega$, and 250 $\mu\Omega$)



ADDITIONAL RESOURCES



FEATURES

- High power to resistor size ratio
- Proprietary processing technique produces extremely low resistance values
- All welded construction
- Very low inductance (< 5 nH)
- Low thermal EMF (as low as < 1 μV/°C)
- AEC-Q200 qualified
- Material categorization: for definitions of compliance please see www.vishav.com/doc?99912





ROHS COMPLIANT HALOGEN FREE

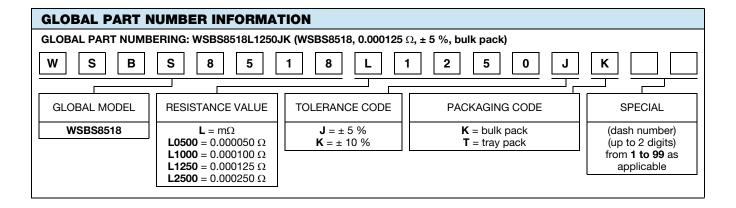
> **GREEN** (5-2008)

STANDAR	D EL	ECTRICAL SPE	CIFICATION	S		
GLOBAL MODEL	SIZE	POWER RATING P _{70 °C} W	TOLERANCE ± %	RESISTANCE VALUE RANGE (1)	RESISTANCE VALUES CURRENTLY AVAILABLE (2) Ω	WEIGHT (typical) g
WSBS8518	8518	36	5, 10	50μ to 1000μ	50μ, 100μ, 125μ, 250μ	50μ = 37.9, 100μ / 125u = 36.5, 250μ = 33.7

Notes

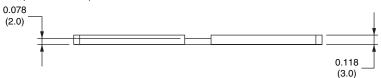
- (1) Please reference WSBS8518...34 datasheet (www.vishav.com/doc?30354) for resistance values 500 $\mu\Omega$ to 1000 $\mu\Omega$
- (2) Other values may be available, contact factory

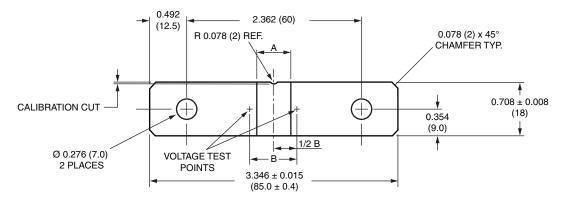
TECHNICAL SPECIFICATIONS				
PARAMETER	UNIT	RESISTOR CHARACTERISTICS		
		\pm 200 for 50 μ Ω		
Temperature coefficient	ppm/°C	\pm 175 for 100 μ Ω , 125 μ Ω		
		± 110 for 250 μΩ		
Temperature coefficient (element material)	ppm/°C	± 20		
Operating temperature range	°C	-65 to +170		
Thermal EMF	μV/°C	< 1 for 50 μ Ω and < 3 for 100 μ Ω , 125 μ Ω , 250 μ Ω		
Maximum current rating	Α	(P/R) ^{1/2}		



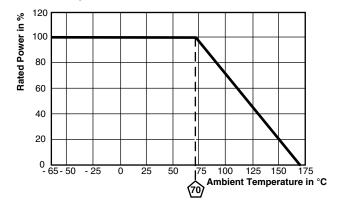


DIMENSIONS in inches (millimeters)





DERATING



TOLERANCES ON DECIMALS .xxx \pm 0.005 [.x \pm 0.1]

UNLESS OTHERWISE LISTED

RESISTANCE VALUE ($\mu\Omega$)	ELEMENT MATERIAL	A REFERENCE	B ± 0.005 [± 0.13]
50	Mn-Cu	0.145 [3.68]	0.270 [8.71]
100	Mn-Cu	0.370 [9.40]	0.495 [12.57]
125	Mn-Cu	0.480 [12.19]	0.605 [15.37]
250	Mn-Cu	0.900 [22.86]	1.025 [26.04]

PERFORMANCE					
TEST	CONDITIONS OF TEST	TEST LIMITS			
Thermal shock	-55 °C to +150 °C, 1000 cycles, 15 min at each extreme	± 0.5 % ΔR			
Short time overload	5 x rated power for 5 s	± 0.5 % ΔR			
Low temperature storage	-65 °C for 24 h	± 0.5 % ΔR			
High temperature exposure	1000 h at +170 °C	± 1.0 % ΔR			
Bias humidity	+85 °C, 85 % RH, 10 % bias, 1000 h	± 0.5 % ΔR			
Mechanical shock	100 g's for 6 ms, 5 pulses	± 0.5 % ΔR			
Vibration	Frequency varied 10 Hz to 2000 Hz in 1 min, 3 directions, 12 h	± 0.5 % ΔR			
Load life	1000 h at +70 °C, 1.5 h "ON", 0.5 h "OFF"	± 1.0 % ΔR			
Moisture resistance	MIL-STD-202, method 106, 0 % power, 7b not required	± 0.5 % ΔR			



Legal Disclaimer Notice

Vishay

Disclaimer

ALL PRODUCT, PRODUCT SPECIFICATIONS AND DATA ARE SUBJECT TO CHANGE WITHOUT NOTICE TO IMPROVE RELIABILITY, FUNCTION OR DESIGN OR OTHERWISE.

Vishay Intertechnology, Inc., its affiliates, agents, and employees, and all persons acting on its or their behalf (collectively, "Vishay"), disclaim any and all liability for any errors, inaccuracies or incompleteness contained in any datasheet or in any other disclosure relating to any product.

Vishay makes no warranty, representation or guarantee regarding the suitability of the products for any particular purpose or the continuing production of any product. To the maximum extent permitted by applicable law, Vishay disclaims (i) any and all liability arising out of the application or use of any product, (ii) any and all liability, including without limitation special, consequential or incidental damages, and (iii) any and all implied warranties, including warranties of fitness for particular purpose, non-infringement and merchantability.

Statements regarding the suitability of products for certain types of applications are based on Vishay's knowledge of typical requirements that are often placed on Vishay products in generic applications. Such statements are not binding statements about the suitability of products for a particular application. It is the customer's responsibility to validate that a particular product with the properties described in the product specification is suitable for use in a particular application. Parameters provided in datasheets and / or specifications may vary in different applications and performance may vary over time. All operating parameters, including typical parameters, must be validated for each customer application by the customer's technical experts. Product specifications do not expand or otherwise modify Vishay's terms and conditions of purchase, including but not limited to the warranty expressed therein.

Hyperlinks included in this datasheet may direct users to third-party websites. These links are provided as a convenience and for informational purposes only. Inclusion of these hyperlinks does not constitute an endorsement or an approval by Vishay of any of the products, services or opinions of the corporation, organization or individual associated with the third-party website. Vishay disclaims any and all liability and bears no responsibility for the accuracy, legality or content of the third-party website or for that of subsequent links.

Except as expressly indicated in writing, Vishay products are not designed for use in medical, life-saving, or life-sustaining applications or for any other application in which the failure of the Vishay product could result in personal injury or death. Customers using or selling Vishay products not expressly indicated for use in such applications do so at their own risk. Please contact authorized Vishay personnel to obtain written terms and conditions regarding products designed for such applications.

No license, express or implied, by estoppel or otherwise, to any intellectual property rights is granted by this document or by any conduct of Vishay. Product names and markings noted herein may be trademarks of their respective owners.

Mouser Electronics

Authorized Distributor

Click to View Pricing, Inventory, Delivery & Lifecycle Information:

Vishay:

WSBS8518L1000JK WSBS8518L1250JK WSBS8518L2500JK WSBS8518L0500JK WSBS8518L2000JK
WSBS8518L4000JK WSBS8518L0500JKP4 WSBS8518L0500JK60 WSBS8518L0500JKP3 WSBS8518L0500JT
WSBS8518L1000JT WSBS8518L1250JT WSBS8518L2500JT WSBS8518L0500JT60 WSBS8518L0500JT80
WSBS8518L1000JT60 WSBS8518L1000JT80 WSBS8518L1250JT60 WSBS8518L1250JT80 WSBS8518L2500JT60
WSBS8518L1000JTP3 WSBS8518L0500JTP3 WSBS8518L2500JKP3 WSBS8518L1000JTP4
WSBS8518L2500JKP4 WSBS8518L1250JTP3 WSBS8518L1250JTP4