


NTC Thermistors, Screw Threaded Sensors



QUICK REFERENCE DATA						
PARAMETER	VALUE	UNIT				
Resistance value at 25 °C	1K to 470K	Ω				
Tolerance on R ₂₅ -value	± 1, ± 2, ± 5	%				
B _{25/85} -value	3528 to 4570	K				
Tolerance on B _{25/85} -value	± 0.5 to ± 2.5	%				
Operating temperature range at:						
Zero dissipation	-25 to +100	°C				
Maximum power dissipation	0 to +55					
Dissipation factor (1)	≈ 23	mW/K				
Maximum power dissipation	500	mW				
Thermal time constant (1)	≈ 7.5	S				
Min. dielectric withstanding voltage between terminals and Al case	1500	V _{AC}				
Insulation resistance between terminals and Al case	min. 100	ΜΩ				
Weight	≈ 1.5	g				

Notes

- Other R₂₅-values and tolerances are available upon request
- Insulated leads available upon request
- $^{(1)}$ Measured with screw mounted on an aluminum heatsink of 100 cm², thickness 1.5 mm, in still air at T_{amb} = +25 $^{\circ}C$

FEATURES

- Easy mounting with screw
- Rugged construction
- UL recognized, file E148885 (UL category XGPU2)
- Material categorization: for definitions of compliance please see www.vishay.com/doc?99912





APPLICATIONS

- Temperature measurement, sensing and control
- Suitable for surface temperature applications, especially when a good electrical insulation and a good thermal contact with the chassis is required

DESCRIPTION

The thermistors are made of NTC ceramic material reflow soldered between two solid tinned copper wires or low thermal conducting 0.5 mm solid tinned nickel wires and potted in the head of passivated aluminum (size M4).

PACKAGING

The thermistors are packed in cardboard boxes; the smallest packaging quantity is 100 units.

DESIGN-IN SUPPORT

For complete Curve Computation, visit: www.vishay.com/thermistors/ntc-curve-list/

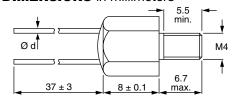
MARKING

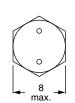
4 digits marking indicating resistance value and tolerance in accordance with the information in Electrical Data and Ordering Information table.

MOUNTING

By means of a washer and M4 nut supplied with the device or in a threaded screw hole. Applied torque shall not exceed 1.2 Nm. Leads to be soldered or crimped.

DIMENSIONS in millimeters





Component outline

ELECTRICAL DATA AND ORDERING INFORMATION							
R ₂₅ (Ω)	R ₂₅ -TOL. (± %)	B _{25/85} (K)	B _{25/85} -TOL. (± %)	LEADS DIAMETER Ø d (mm)	SAP MATERIAL AND ORDERING NUMBER	MARKING CODE	
1000	5	3528	0.5	0.6	NTCASCWE3102J	102J	
2200	5	3977	0.75	0.6	NTCASCWE3222J	222J	
4700	1	3977	0.75	0.5	NTCASCWE3472F	472F	
4700	2	3977	0.75	0.5	NTCASCWE3472G	472G	
4700	5	3977	0.75	0.6	NTCASCWE3472J	472J	
10 000	1	3977	0.75	0.5	NTCASCWE3103F	103F	
10 000	2	3977	0.75	0.5	NTCASCWE3103G	103G	
10 000	5	3977	0.75	0.6	NTCASCWE3103J	103J	
12 000	5	3740	1.5	0.6	NTCASCWE3123J	123J	
15 000	5	3740	1.5	0.6	NTCASCWE3153J	153J	
47 000	5	4090	1.5	0.6	NTCASCWE3473J	473J	
100 000	1	4190	1.5	0.5	NTCASCWE3104F	104F	
100 000	2	4190	1.5	0.5	NTCASCWE3104G	104G	
100 000	5	4190	1.5	0.6	NTCASCWE3104J	104J	
150 000	5	4370	2.5	0.6	NTCASCWE3154J	154J	
470 000	5	4570	2	0.6	NTCASCWE3474J	474J	

Revision: 20-Mar-17 1 Document Number: 29065



Legal Disclaimer Notice

Vishay

Disclaimer

ALL PRODUCT, PRODUCT SPECIFICATIONS AND DATA ARE SUBJECT TO CHANGE WITHOUT NOTICE TO IMPROVE RELIABILITY, FUNCTION OR DESIGN OR OTHERWISE.

Vishay Intertechnology, Inc., its affiliates, agents, and employees, and all persons acting on its or their behalf (collectively, "Vishay"), disclaim any and all liability for any errors, inaccuracies or incompleteness contained in any datasheet or in any other disclosure relating to any product.

Vishay makes no warranty, representation or guarantee regarding the suitability of the products for any particular purpose or the continuing production of any product. To the maximum extent permitted by applicable law, Vishay disclaims (i) any and all liability arising out of the application or use of any product, (ii) any and all liability, including without limitation special, consequential or incidental damages, and (iii) any and all implied warranties, including warranties of fitness for particular purpose, non-infringement and merchantability.

Statements regarding the suitability of products for certain types of applications are based on Vishay's knowledge of typical requirements that are often placed on Vishay products in generic applications. Such statements are not binding statements about the suitability of products for a particular application. It is the customer's responsibility to validate that a particular product with the properties described in the product specification is suitable for use in a particular application. Parameters provided in datasheets and / or specifications may vary in different applications and performance may vary over time. All operating parameters, including typical parameters, must be validated for each customer application by the customer's technical experts. Product specifications do not expand or otherwise modify Vishay's terms and conditions of purchase, including but not limited to the warranty expressed therein.

Hyperlinks included in this datasheet may direct users to third-party websites. These links are provided as a convenience and for informational purposes only. Inclusion of these hyperlinks does not constitute an endorsement or an approval by Vishay of any of the products, services or opinions of the corporation, organization or individual associated with the third-party website. Vishay disclaims any and all liability and bears no responsibility for the accuracy, legality or content of the third-party website or for that of subsequent links.

Except as expressly indicated in writing, Vishay products are not designed for use in medical, life-saving, or life-sustaining applications or for any other application in which the failure of the Vishay product could result in personal injury or death. Customers using or selling Vishay products not expressly indicated for use in such applications do so at their own risk. Please contact authorized Vishay personnel to obtain written terms and conditions regarding products designed for such applications.

No license, express or implied, by estoppel or otherwise, to any intellectual property rights is granted by this document or by any conduct of Vishay. Product names and markings noted herein may be trademarks of their respective owners.

Mouser Electronics

Authorized Distributor

Click to View Pricing, Inventory, Delivery & Lifecycle Information:

Vishay:

2381-640-33473 NTCASCWE3104J 238164063153 238164063152 238164063478 238164063334 238164063479
238164063229 238164063221 238164068689 238164068688 238164063154 NTCASCWE3103J

NTCASCWE3472J NTCASCWE3473J NTCASCWE3102J NTCASCWE3104G NTCASCWE3222J

NTCASCWE3104F NTCASCWE3103F NTCASCWE3472F NTCASCWE3103FL NTCASCWE3103G

NTCASCWE3472G NTCASCWE3151J NTCASCWE3153J NTCASCWE3152J