

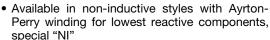


Wirewound Resistor, Commercial Power, Silicone Coated, Axial Lead



FEATURES

- High temperature coating (> 350 °C)
- Complete welded construction





Will meet flammability requirements of UL 94 V-0 ROHS
 COMPLIANT

HALOGEN FREE GREEN (5-2008)

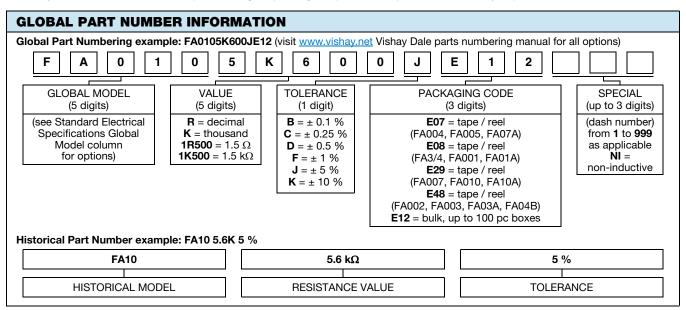
Material categorization:
 for definitions of compliance please see

for definitions of compliance please see www.vishay.com/doc?99912

STANDARD ELECTRICAL SPECIFICATIONS							
GLOBAL MODEL	HISTORICAL MODEL	POWER RATING ⁽¹⁾ P _{25°C} W CHARACTERISTIC U + 250 °C	POWER RATING ⁽¹⁾ P _{25°C} W CHARACTERISTIC V + 350 °C	RESISTANCE RANGE Ω ± 0.1 %	RESISTANCE RANGE Ω ± 0.25 %	$ \begin{array}{c} \text{RESISTANCE} \\ \text{RANGE} \\ \Omega \\ \pm 0.5 \; \%, \pm 1 \; \%, \\ \pm 5 \; \%, \pm 10 \; \% \\ \end{array} $	WEIGHT (typical) g
FA3/4	FA3/4	0.75	1.0	0.499 to 1.0K	0.499 to 1.5K	0.1 to 1.5K	0.26
FA001	FA1	1.0	1.5	0.499 to 1.3K	0.499 to 4.0K	0.1 to 4.0K	0.51
FA01A	FA1A	1.0	1.5	0.499 to 2.74K	0.499 to 5.0K	0.1 to 5.0K	0.35
FA002	FA2	2.0	2.6	0.499 to 4.49K	0.499 to 7.2K	0.1 to 7.2K	0.87
FA003	FA3	3.0	3.6	0.499 to 8.6K	0.499 to 9.5K	0.1 to 9.5K	0.87
FA03A	FA3A	3.0	3.7	0.499 to 6.5K	0.1 to 11.0K	0.1 to 11.0K	0.93
FA004	FA4	4.0	5.0	0.499 to 12.7K	0.1 to 24.0K	0.1 to 24.0K	1.36
FA04B	FA4B	4.0	5.0	0.499 to 10.5K	0.1 to 14.0K	0.1 to 14.0K	0.93
FA005	FA5	5.0	6.5	0.499 to 25.7K	0.1 to 42.0K	0.1 to 42.0K	3.01
FA07A	FA7A	7.0	8.0	0.499 to 41.4K	0.1 to 63.0K	0.1 to 63.0K	3.29
FA007	FA7	7.0	8.0	0.499 to 41.4K	0.1 to 80.0K	0.1 to 80.0K	3.90
FA10A	FA10A	10.0	11.0	0.499 to 73.4K	0.1 to 92.0K	0.1 to 92.0K	4.70
FA010	FA10	10.0	12.5	0.499 to 73.4K	0.1 to 100K	0.1 to 100K	8.71

Note

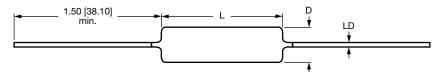
⁽¹⁾ Vishay Central FA models have two power ratings depending on operation temperature and stability requirements



Revision: 12-Jan-17 1 Document Number: 31804



DIMENSIONS in inches [millimeters]



	DIMENSIONS in inches [millimeters]				
MODEL	L	D	LD ± 0.002 [0.051]		
FA3/4	0.250 ± 0.030 [6.35 ± 0.762]	0.095 ± 0.015 [2.41 ± 0.381]	0.020 [0.508]		
FA001	0.375 ± 0.030 [9.53 ± 0.762]	0.135 ± 0.030 [3.43 ± 0.762]	0.032 [0.813]		
FA01A	$0.410 \pm 0.030 [10.41 \pm 0.762]$	0.110 ± 0.030 [2.79 ± 0.762]	0.020 [0.508]		
FA002	0.500 ± 0.062 [12.70 ± 1.57]	0.185 ± 0.031 [4.70 ± 0.787]	0.032 [0.813]		
FA003	0.500 ± 0.062 [12.70 ± 1.57]	0.185 ± 0.031 [4.70 ± 0.787]	0.032 [0.813]		
FA03A	0.560 ± 0.062 [14.22 ± 1.57]	0.187 ± 0.031 [4.75 ± 0.787]	0.032 [0.813]		
FA004	0.770 ± 0.062 [19.55 ± 1.57]	0.230 ± 0.031 [5.84 ± 0.787]	0.032 [0.813]		
FA04B	0.560 ± 0.062 [14.22 ± 1.57]	0.187 ± 0.031 [4.75 ± 0.787]	0.032 [0.813]		
FA005	0.875 ± 0.062 [22.33 ± 1.57]	0.312 ± 0.031 [7.92 ± 0.787]	0.032 [0.813]		
FA07A	1.22 ± 0.062 [30.99 ± 1.57]	0.312 ± 0.031 [7.92 ± 0.787]	0.032 [0.813]		
FA007	1.55 ± 0.062 [39.37 ± 1.57]	0.295 ± 0.031 [7.49 ± 0.787]	0.032 [0.813]		
FA10A	1.75 ± 0.062 [44.45 ± 1.57]	0.295 ± 0.031 [7.49 ± 0.787]	0.032 [0.813]		
FA010	1.78 ± 0.062 [45.21 ± 1.57]	0.375 ± 0.031 [9.53 ± 0.787]	0.040 [1.02]		

TECHNICAL SPECIFICATIONS				
PARAMETER	UNIT	FA RESISTOR CHARACTERISTICS		
Temperature Coefficient	ppm/°C	\pm 30 for 10 Ω and above; \pm 50 for 1.0 Ω to 9.9 Ω ; \pm 90 for 0.5 Ω to 0.99 Ω		
Terminal Strength	lb	5 min (FA3/4 and FA01A) and 10 min for all others		
Dielectric Withstanding Voltage	V_{AC}	500 for FA01A and smaller; 1000 for FA002 and larger		
Operating Temperature Range	°C	Characteristic U = -65 to +250, Characteristic V = -65 to +350		
Maximum Working Voltage	V	$(P \times R)^{1/2}$		

MATERIAL SPECIFICATIONS

Element: copper-nickel alloy or nickel-chrome alloy, depending on resistance value

Core: ceramic: steatite or alumina, depending on physical

size

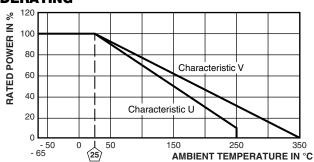
Coating: special high temperature silicone **Standard Terminals:** tinned copper clad steal

End Caps: stainless steel

Part Marking: CENTRAL, model, value, tolerance,

date code

DERATING



PERFORMANCE					
TEST	CONDITIONS OF TEST	TEST LIMITS			
1231	CONDITIONS OF TEST	(CHARACTERISTIC U)	(CHARACTERISTIC V)		
Dielectric Withstanding Voltage	500 V _{RMS} 1 min for FA01A and smaller; 1000 V _{RMS} 1 min for all others	± (0.1 % + 0.05 Ω) ΔR	\pm (0.1 % + 0.05 Ω) ΔR		
High Frequency Vibration	Frequency varied 10 Hz to 2000 Hz, 20 g peak, 2 directions 6 h each	\pm (0.1 % + 0.05 Ω) ΔR	$\pm (0.2 \% + 0.05 \Omega) \Delta R$		
High Temperature Exposure	250 h at +250 °C for U Characteristic, +350 °C for V Characteristic	\pm (0.5 % + 0.05 Ω) ΔR	\pm (4.0 % + 0.05 Ω) ΔR		
Load Life	2000 h at 25 °C at rated power, 1.5 h "ON", 0.5 h "OFF"	\pm (0.5 % + 0.05 Ω) ΔR	$\pm (3.0 \% + 0.05 \Omega) \Delta R$		
Low Temperature Storage	-65 °C for 24 h	\pm (0.2 % + 0.05 Ω) ΔR	\pm (2.0 % + 0.05 Ω) ΔR		
Moisture Resistance	MIL-STD-202 Method 106, 7b not applicable	$\pm (0.2 \% + 0.05 \Omega) \Delta R$	\pm (2.0 % + 0.05 Ω) ΔR		
Shock, Specified Pulse	MIL-STD-202 Method 213, 100 g's for 6 ms, 10 shocks	\pm (0.1 % + 0.05 Ω) ΔR	$\pm (0.2 \% + 0.05 \Omega) \Delta R$		
Thermal Shock	Rated power applied until thermally stable, then 15 min at -55 °C	\pm (0.2 % + 0.05 Ω) ΔR	\pm (2.0 % + 0.05 Ω) ΔR		
Short Time Overload	5x rated power (3.70 W smaller), 10x rated power (4 W and larger) for 5 s	\pm (0.2 % + 0.05 Ω) ΔR	\pm (2.0 % + 0.05 Ω) ΔR		
Terminal Strength	Pull test 5 s to 10 s, 5 lb (FA3/4 and FA01A), 10 lb for all others; torsion test - 3 alternating directions, 360° each	\pm (0.1 % + 0.05 Ω) ΔR	± (1.0 % + 0.05 Ω) ΔR		

Revision: 12-Jan-17 2 Document Number: 31804



Legal Disclaimer Notice

Vishay

Disclaimer

ALL PRODUCT, PRODUCT SPECIFICATIONS AND DATA ARE SUBJECT TO CHANGE WITHOUT NOTICE TO IMPROVE RELIABILITY, FUNCTION OR DESIGN OR OTHERWISE.

Vishay Intertechnology, Inc., its affiliates, agents, and employees, and all persons acting on its or their behalf (collectively, "Vishay"), disclaim any and all liability for any errors, inaccuracies or incompleteness contained in any datasheet or in any other disclosure relating to any product.

Vishay makes no warranty, representation or guarantee regarding the suitability of the products for any particular purpose or the continuing production of any product. To the maximum extent permitted by applicable law, Vishay disclaims (i) any and all liability arising out of the application or use of any product, (ii) any and all liability, including without limitation special, consequential or incidental damages, and (iii) any and all implied warranties, including warranties of fitness for particular purpose, non-infringement and merchantability.

Statements regarding the suitability of products for certain types of applications are based on Vishay's knowledge of typical requirements that are often placed on Vishay products in generic applications. Such statements are not binding statements about the suitability of products for a particular application. It is the customer's responsibility to validate that a particular product with the properties described in the product specification is suitable for use in a particular application. Parameters provided in datasheets and / or specifications may vary in different applications and performance may vary over time. All operating parameters, including typical parameters, must be validated for each customer application by the customer's technical experts. Product specifications do not expand or otherwise modify Vishay's terms and conditions of purchase, including but not limited to the warranty expressed therein.

Except as expressly indicated in writing, Vishay products are not designed for use in medical, life-saving, or life-sustaining applications or for any other application in which the failure of the Vishay product could result in personal injury or death. Customers using or selling Vishay products not expressly indicated for use in such applications do so at their own risk. Please contact authorized Vishay personnel to obtain written terms and conditions regarding products designed for such applications.

No license, express or implied, by estoppel or otherwise, to any intellectual property rights is granted by this document or by any conduct of Vishay. Product names and markings noted herein may be trademarks of their respective owners.

Revision: 13-Jun-16 1 Document Number: 91000

Mouser Electronics

Authorized Distributor

Click to View Pricing, Inventory, Delivery & Lifecycle Information:

Vishay:

FA01056R00JE12	FA0031R000JE12	FA10A33K00JE12	FA002820R0JE48	FA03A820R0JE48
FA003332R0FE12	FA003R2490FE12	FA00410R00FE07	FA0041K600JE07	FA00428R00FE07
FA00447R50FE07	FA004820R0JE07	FA004R1800JE07	FA004R9090FE07	FA005100R0FE07
FA00510K00FE07	FA00510K00JE07	FA00510R00FE07	FA00510R00JE07	FA005110R0FE07
FA00511K50FE07	FA00511R00FE07	FA00512K00JE07	FA005150R0FE07	FA005150R0JE07
FA00515K00JE07	FA00515R00FE07	FA00515R00JE07	FA005180R0JE07	FA00518K00JE07
FA00518R00JE07	FA0051K000FE07	FA0051K000JE07	FA0051K200JE07	FA0051K200KE07
FA0051K330FE07	FA0051K500FE07	FA0051K500JE07	FA0051R000FE07	FA0051R000JE07
FA0051R300FE07	FA0051R500FE07	FA0051R500JE07	FA0051R600JE07	FA0051R910FE07
FA005200R0JE07	FA00520K00FE07	FA00520K00JE07	FA00520R00FE07	FA00520R00JE07
FA00522K00JE07	FA005270R0JE07	FA00527K00JE07	FA00527R00JE07	FA0052K000JE07
FA0052K700JE07	FA0052R000FE07	FA00530K00JE07	FA00530R00JE07	FA005330R0JE07
FA005390R0JE07	FA00539R00JE07	FA0053K000JE07	FA0053K240FE12	FA0053K300JE07
FA00547R00JE07	FA0054K300JE07	FA0054K700JE07	FA005510R0JE07	FA005560R0JE07
FA0055R600JE07	FA0055R900FE07	FA005750R0JE07	FA0057R500JE07	FA005R1000FE07
FA005R1200JE07	FA005R1500FE07	FA005R1500JE07	FA005R2000FE07	FA005R2000JE07
FA005R3300JE07	FA005R7500JE07	FA0071K100FE12		
	FA003332R0FE12 FA00447R50FE07 FA00510K00FE07 FA00511K50FE07 FA00515K00JE07 FA00518R00JE07 FA0051K330FE07 FA0051R300FE07 FA005200R0JE07 FA00522K00JE07 FA0052K700JE07 FA005390R0JE07 FA00547R00JE07 FA0055R600JE07 FA005R1200JE07	FA003332R0FE12 FA003R2490FE12 FA00447R50FE07 FA004820R0JE07 FA00510K00FE07 FA00510K00JE07 FA00511K50FE07 FA00511R00FE07 FA00515K00JE07 FA00515R00FE07 FA00518R00JE07 FA0051K000FE07 FA0051K330FE07 FA0051K500FE07 FA0051R300FE07 FA0051R500FE07 FA005200R0JE07 FA00520K00FE07 FA00522K00JE07 FA005270R0JE07 FA005390R0JE07 FA00539R00JE07 FA0055R600JE07 FA0055R900FE07 FA0055R600JE07 FA0055R900FE07	FA003332R0FE12 FA003R2490FE12 FA00410R00FE07 FA00447R50FE07 FA004820R0JE07 FA00510R00FE07 FA00510K00FE07 FA00510K00JE07 FA00510R00FE07 FA00511K50FE07 FA00511R00FE07 FA00512K00JE07 FA00515K00JE07 FA00515R00FE07 FA00515R00JE07 FA00518R00JE07 FA0051K000FE07 FA0051K000JE07 FA0051K330FE07 FA0051K500FE07 FA0051K500JE07 FA0051R300FE07 FA0051R500FE07 FA0051R500JE07 FA005200R0JE07 FA00520K00FE07 FA00520K00JE07 FA00522K00JE07 FA005270R0JE07 FA00530K00JE07 FA005390R0JE07 FA00539R00JE07 FA0053K000JE07 FA0055R600JE07 FA0055R900FE07 FA005750R0JE07 FA0055R600JE07 FA005SR900FE07 FA005R1500JE07	FA003332R0FE12 FA003R2490FE12 FA00410R00FE07 FA0041K600JE07 FA00447R50FE07 FA004820R0JE07 FA004R1800JE07 FA004R9090FE07 FA00510K00FE07 FA00510K00JE07 FA00510R00FE07 FA00511R50FE07 FA00511K50FE07 FA00511R00FE07 FA00512K00JE07 FA005150R0FE07 FA00515K00JE07 FA00515R00FE07 FA00515R00JE07 FA00518R00JE07 FA00518R00JE07 FA0051K000FE07 FA0051K000JE07 FA0051K200JE07 FA0051K330FE07 FA0051K500FE07 FA0051K500JE07 FA0051R000FE07 FA0051R300FE07 FA0051R500FE07 FA0051R500JE07 FA0051R600JE07 FA00520R0JE07 FA00520K00FE07 FA00520K00JE07 FA00520R00FE07 FA00522K00JE07 FA00527R0JE07 FA00527K00JE07 FA00527R00JE07 FA005390R0JE07 FA00539R00JE07 FA00530K00JE07 FA00530R00JE07 FA00547R00JE07 FA0055R900FE07 FA0054K700JE07 FA005510R0JE07 FA0055R600JE07 FA0055R900FE07 FA005750R0JE07 FA0057R500JE07 FA005R1200JE07 FA005R1500FE07 FA005R1500JE07 FA0057R500JE07